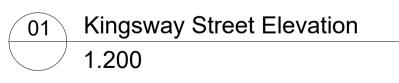
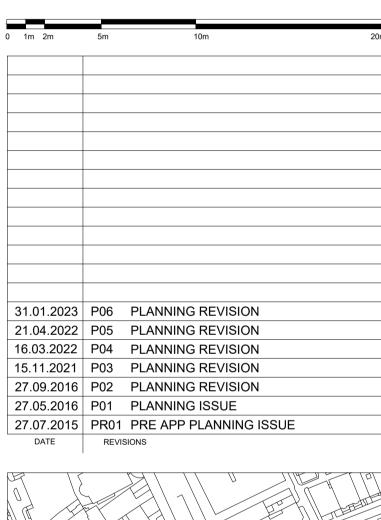
/ay	81-87 Kingsway			91-95 Kingsway				Great Queen Street	
							A		

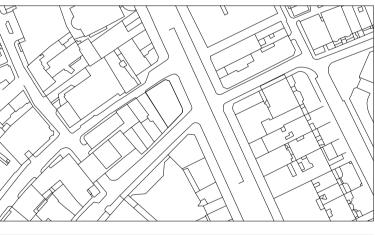




• Drawing based

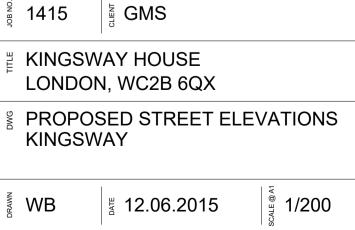
- Drawing based upon the formal survey information issue by Greenhatch dated November 2014
- Information to read in conjunction with Structural Engineer and MEP Engineer package information
- All levels indicated as height above Ordinance Survey
- Datum taken from survey. To be confirmed.
- All dimensions subject to a tolerance of +/-5mm.
- All details are indicative and should be reviewed against contractors selected supplier / manufacturer / system. Any variations are to be advised to and approved by the Contract Administrator prior to commencement on site.
- Refer to CDM Risk Schedule 1415-0000-CDM-001
- Refer to Design Risk Schedule 1415-0000-DRS-001





Do not scale from this drawing All dimensions to be confirmed on site Information contained within this drawing is the sole copyright of EMRYS Architects Ltd and is not to be reproduced without permission EMRYS Architects are to be notified immediately of any discrepancies





1415-0400-AP-006

GE

₽ **P06**