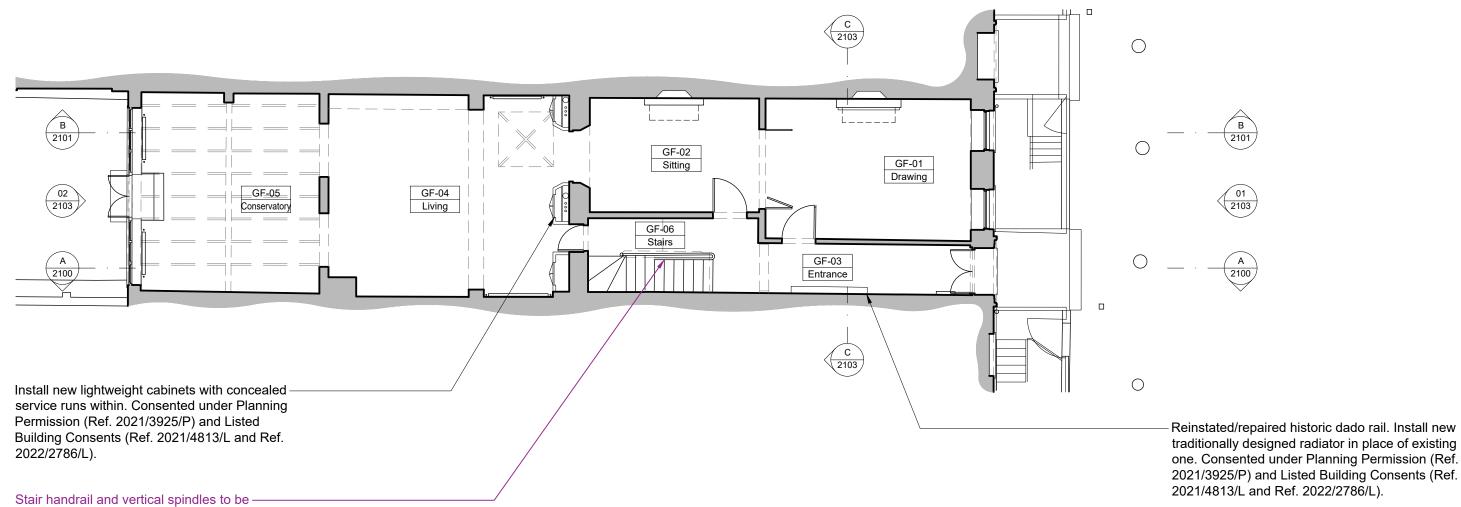
GENERAL NOTES

- Read all drawings in conjunction with associated specification, schedules and documents
- Read all the notes on this drawing.
 Based on survey information by others.
- Drawing's level of detail not suitable for construction. - Contractor to check and confirm dimensions on site.
- All fire ratings and new works subject to Building Control approval.

KEY

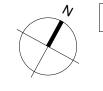
Proposed alterations.

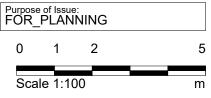


carefully stripped of existing modern paint. Timber handrail to be repaired, polished and stained. Vertical spindles to be redecorated

and painted (colour TBC).

traditionally designed radiator in place of existing one. Consented under Planning Permission (Ref. 2021/3925/P) and Listed Building Consents (Ref. 2021/4813/L and Ref. 2022/2786/L).





Notes	Drawing Status												
 Any dwg format drawing is to be read in conjunction with and at the scale of the accompanying pdf. 	F Feasibility									Donald Insall Associate	00	12 Devonshire Street	
 Where colours other than black or grey are used, the drawing must be plotted in colour. For status 'C' (Construction) drawings all dimensions are to be checked on site by the contractor, 	S Sketch Design									DOLIARI ILISALI ASSOCIAR	E S	London W1G 7AR	
scaling is for Local Authority purposes only. 4. Unless otherwise indicated, all dimensions are in millimeters.	P Planning					+-	_	_		Chartered Architects and Historic Building Consult	ants	London W1G 7AB (+44) 020 7245 9888 @insall-architects.co.uk	
Chiess otherwise indicated, all differsions are in millimeters. All information on this drawing is to be read in conjunction with the relevant Donald Insall Associates.	B Building Control					_	-				londor	london@insall-architects.co.uk	
specification and trade contractors' drawings and information by specialists. 6. In the event of any discrepancy, please contact us immediately.	D Design Development						_			25 John Street, London			
This drawing may contain survey information by others and is to be used solely for the purposes for	M Measurement												
which it was issued. 8. These are uncontrolled documents issued for information purposes only. If you have any queries	T Tender										Project	No	
regarding the drawings, please contact DIA immediately.	C Construction									Ground Floor Plan	JSC25.01	2001	
 Please note DIA cannot be held responsible for any errors arising from changes made to an uncontrolled dwg file. 	R Record				0	15-1	2-22	IXV	RD Issued for Planning and LBC	As Proposed	Scale (A3)	Status Revision	
© 2019 DONALD INSALL ASSOCIATES LTD		Rev	Date Dw	n Auth Revisi	vision	Da	ite [wn A	uth Revision		1: 100	3P 0	