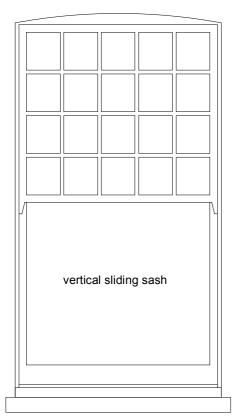


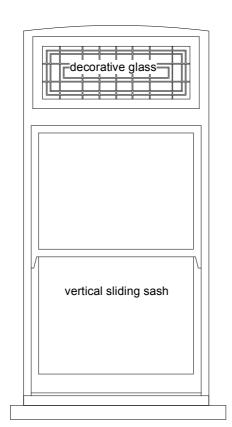
1W1 to 5 Scale 1:20





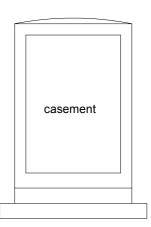
1W6 Scale 1:20



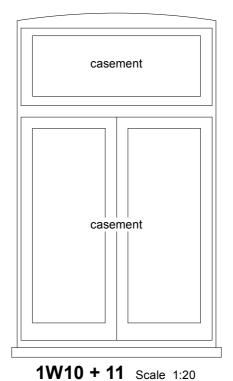


1W7 + 8 Scale 1:20

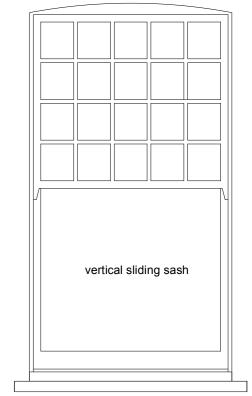




1W9 Scale 1:20 (Not able to photograph because of narrowness of gap between buildings)

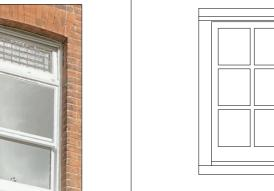


(Not able to photograph because of narrowness of gap between buildings)



1W12 & 13, 15 & 16 Scale 1:20






1W14 Scale 1:20



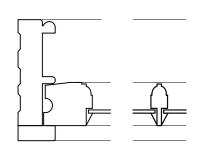
2m

Scale

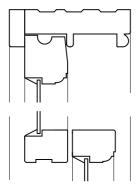
scale bar 1:5 - metric

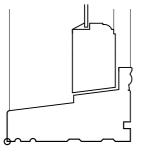


Details 1W1 to 8 + 1W12 & 13, 15 & 16

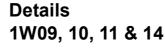


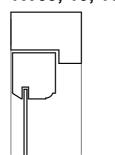
EXISTING SASH WINDOW JAMB PLAN 1:5

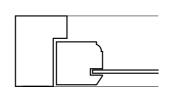




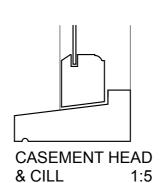
EXISTING SASH WINDOW HEAD & CILL 1:5







CASEMENT JAMB PLAN 1:5





8a Baynes Mews --- London --- NW3 5BH

Flat A, 6 Wedderburn Road London NW3 5QE

www.brodwight.co.uk office@brodwight.co.uk Tel 020 7722 0810 This drawing is copyright

Drawing Title: **Existing Windows**

1m

Drawing Ref: 1125-AP03-07

Oct 2022 1:20 + 1:5@A3

scale bar 1:20 - metric