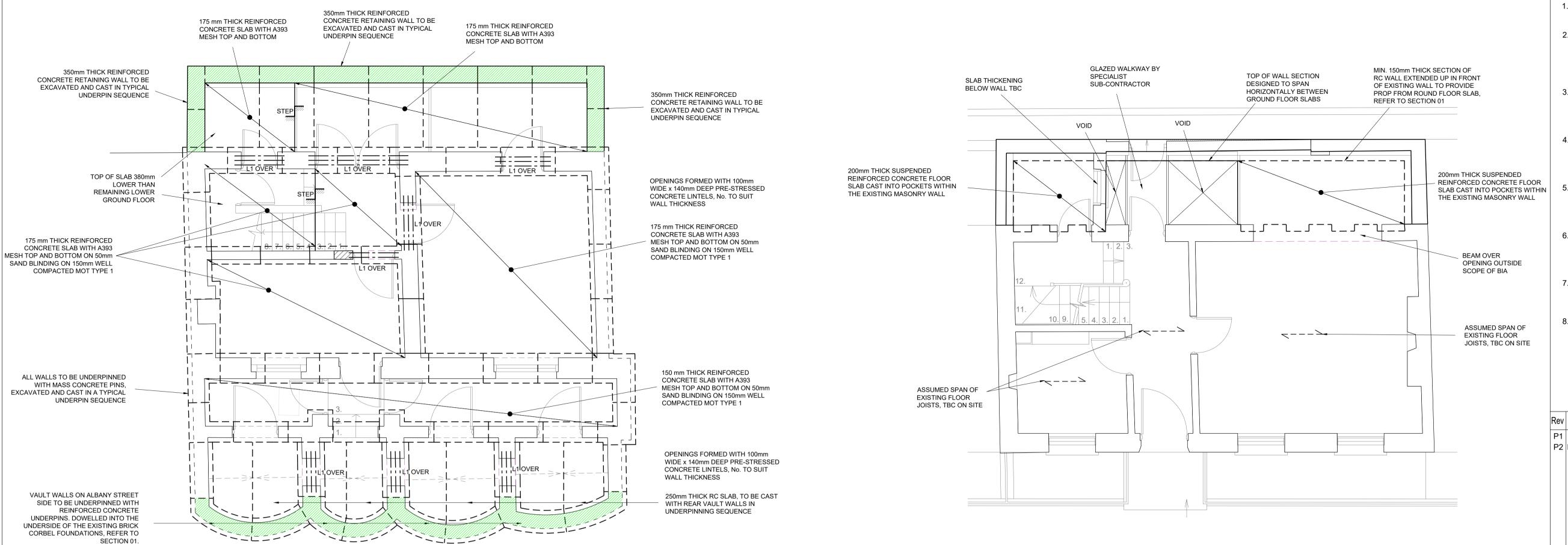


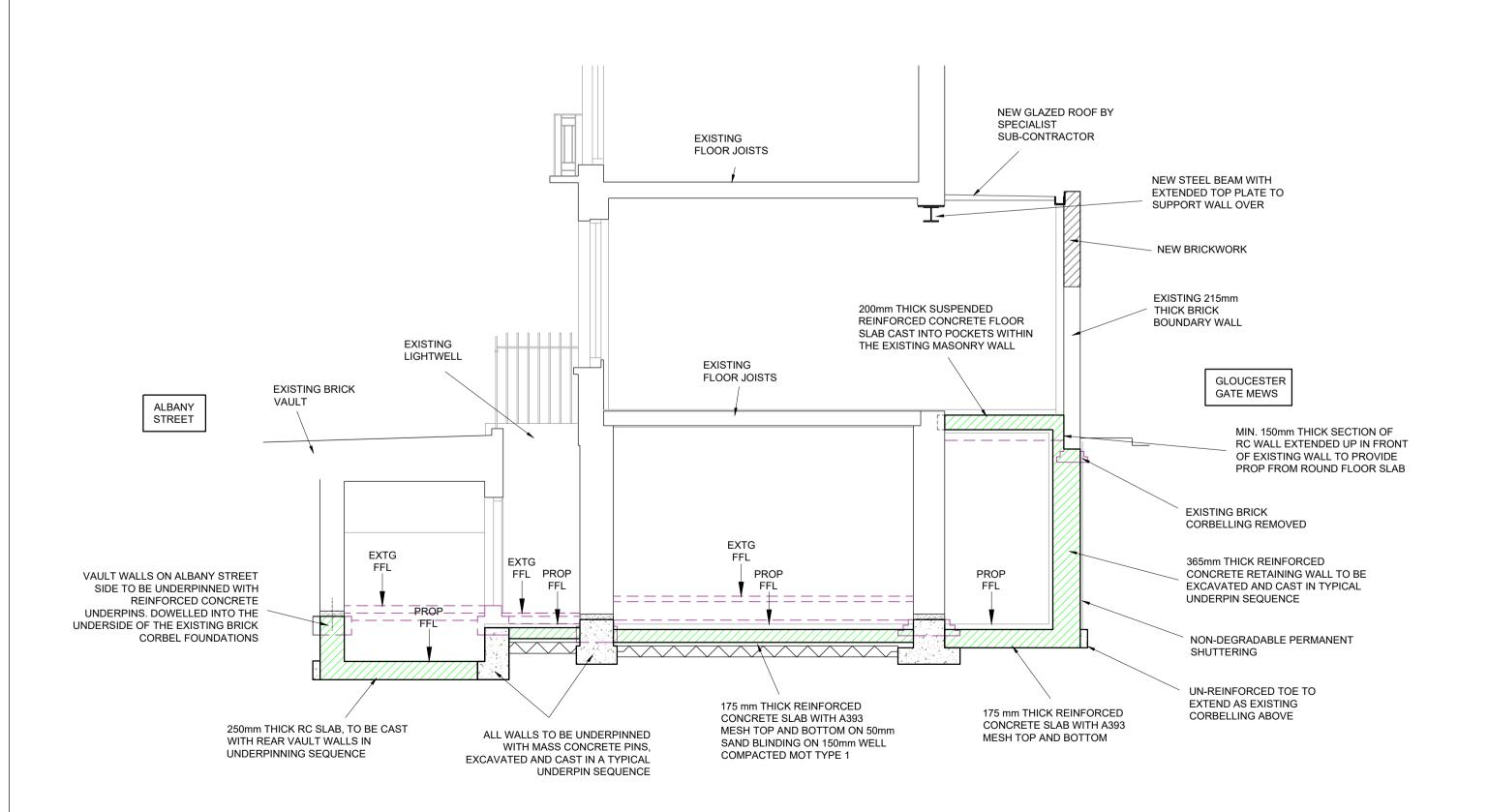
205 Albany Street

5.0 QED DRAWINGS

Date: Mar 20 Project Number: 20-186 Revision Number: BR1

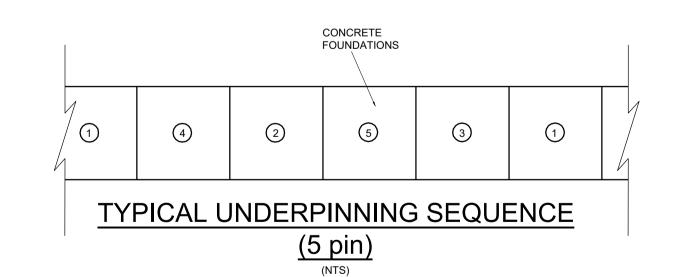


PROPOSED GROUND FLOOR PLAN



SECTION 01

PROPOSED LOWER GROUND FLOOR PLAN



NOTES:-

- THIS DRAWING IS NOT TO BE SCALED, WORK FROM GIVEN DIMENSIONS ONLY.
- 2. THIS DRAWING IS TO BE READ IN CONJUNCTION WITH ALL RELEVANT ARCHITECTS, SERVICE ENGINEERS, SPECIALISTS, QED STRUCTURES DRAWINGS, SPECIFICATIONS AND BILL OF QUANTITIES.
- 3. ANY DISCREPANCIES OR VARIATIONS ARE TO BE REPORTED IMMEDIATELY TO QED STRUCTURES FOR CLARIFICATION BEFORE THE AFFECTED WORK COMMENCES.
- 4. ALL DIMENSIONS ARE TO BE CHECKED ON SITE, ANY DISCREPANCIES TO BE REPORTED TO QED STRUCTURES IMMEDIATELY BEFORE THE AFFECTED WORK COMMENCES.
- 5. ALL PROPRIETARY PRODUCTS ARE TO BE USED IN ACCORDANCE WITH THE MANUFACTURERS DETAILS AND SPECIFICATIONS.
- 6. THE CONTRACTOR IS TO ENSURE THAT TEMPORARY LOADS PLACED ONTO THE NEW STRUCTURES SHALL BE LESS THAN THE LOADS FOR WHICH IT HAS BEEN DESIGNED.
- 7. THE CONTRACTOR IS RESPONSIBLE FOR ALL TEMPORARY WORKS AND FOR THE STABILITY OF THE WORKS IN PROGRESS.
- 8. FOR THE FULL COMPREHENSIVE GENERAL NOTES SEE GENERAL NOTES DRAWING 100.

SCAN QR CODE FOR ALL THE LATEST DRAWINGS ON THE PROJECT

Rev	Description	Date	Ву	Checked
P1	FOR BIA ONLY	12.03.21	BS	SHL
P2	FLOOR LEVELS REVISED	29.03.21	BS	SHL

FOR BASEMENT IMPACT ASSESSMENT ONLY



QED STRUCTURES
CONSULTING STRUCTURAL & CIVIL ENGINEERS

HOVE OFFICE:
7 HOVE MANOR PARADE
HOVE STREET
HOVE
EAST SUSSEX
BN3 2DF

LONDON EC1V 7ET

LONDON OFFICE:

306 DAVINA HOUSE 137-149 GOSWELL RD

T 01273 358 035 T 02071 834 690 W www.qedstructures.co.uk

. ___....

AFRIJANUS PROPERTY
UK LIMITED

Project

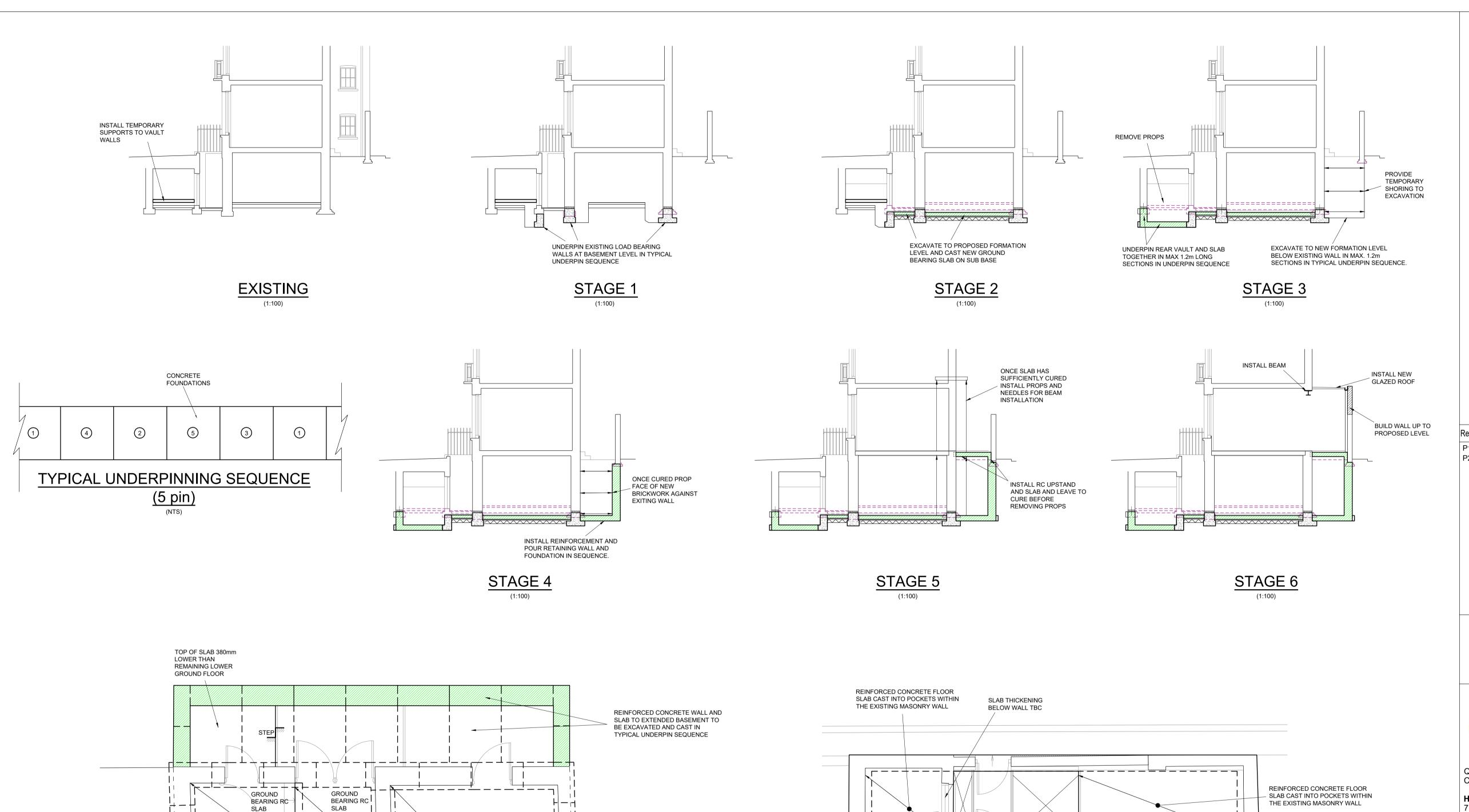
205 ALBANY STREET LONDON

Titlo

GENERAL ARRANGEMENT PLANS & SECTIONS

Date MAR 21	Drawn	BS	Checked	SHL
Distribution Office LONDON				
Scale AS INDICATE	ED	Engineer	BS	
Approved SHL		Status	FOR BIA	
Project Number	Dr	awing Num	ber	Revision
20-306		BIA 01		P2

ORIGINAL DRAWING SIZE A1



RC SLABS TO BE CAST WITH REAR VAULT WALLS IN UNDERPINNING

SEQUENCE

GROUND

GROUND

SLAB

BEARING RC

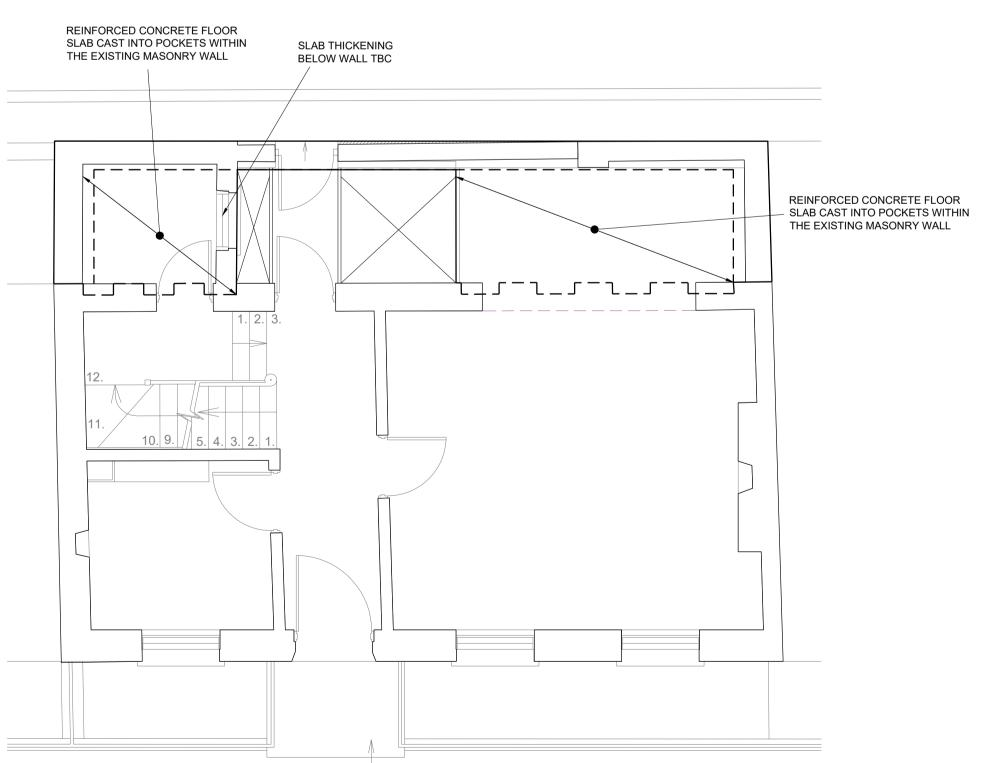
GROUND BEARING RC

PROPOSED LOWER GROUND FLOOR PLAN

(SHOWING STRUCTURE UNDER)

(1:50)

BEARING RC



PROPOSED GROUND FLOOR PLAN

(SHOWING STRUCTURE UNDER)

NOTES:-

- 1. THIS DRAWING IS NOT TO BE SCALED, WORK FROM GIVEN DIMENSIONS ONLY.
- 2. THIS DRAWING IS TO BE READ IN CONJUNCTION WITH ALL RELEVANT ARCHITECTS, SERVICE ENGINEERS, SPECIALISTS, QED STRUCTURES DRAWINGS, SPECIFICATIONS AND BILL OF QUANTITIES.
- 3. ANY DISCREPANCIES OR VARIATIONS ARE TO BE REPORTED IMMEDIATELY TO QED STRUCTURES FOR CLARIFICATION BEFORE THE AFFECTED WORK COMMENCES.
- 4. ALL DIMENSIONS ARE TO BE CHECKED ON SITE, ANY DISCREPANCIES TO BE REPORTED TO QED STRUCTURES IMMEDIATELY BEFORE THE AFFECTED WORK COMMENCES.
- 5. ALL PROPRIETARY PRODUCTS ARE TO BE USED IN ACCORDANCE WITH THE MANUFACTURERS DETAILS AND SPECIFICATIONS.
- 6. THE CONTRACTOR IS TO ENSURE THAT TEMPORARY LOADS PLACED ONTO THE NEW STRUCTURES SHALL BE LESS THAN THE LOADS FOR WHICH IT HAS BEEN DESIGNED.
- 7. THE CONTRACTOR IS RESPONSIBLE FOR ALL TEMPORARY WORKS AND FOR THE STABILITY OF THE WORKS IN PROGRESS.
- 8. FOR THE FULL COMPREHENSIVE GENERAL NOTES SEE GENERAL NOTES DRAWING 100.

SCAN QR CODE FOR ALL THE LATEST DRAWINGS ON THE **PROJECT**

Rev	Description	Date	Ву	Checked
P1	FOR BIA ONLY	12.03.21	BS	SHL
P2	FLOOR LEVELS REVISED	29.03.21	BS	SHL

FOR BASEMENT IMPACT ASSESSMENT ONLY



QED STRUCTURES CONSULTING STRUCTURAL & CIVIL ENGINEERS

HOVE OFFICE: 7 HOVE MANOR PARADE HOVE STREET HOVE EAST SUSSEX BN3 2DF

EC1V 7ET

LONDON

LONDON OFFICE:

306 DAVINA HOUSE

137-149 GOSWELL RD

T 01273 358 035 T 02071 834 690 W www.qedstructures.co.uk

AFRIJANUS PROPERTY **UK LIMITED**

205 ALBANY STREET **RADLETT**

CONSTRUCTION METHOD STATEMENT

Date MAR 21	Drawn BS		Checked	SHL
Distribution Office LONDON				
Scale AS INDICATE	ED .	Engineer	BS	
Approved SHL	Status FOR BIA			
Project Number Dr		rawing Number		Revision
20-306		BIA 02		P2

© Copyright

ALL WALLS TO BE UNDERPINNED WITH MASS CONCRETE PINS,

UNDERPIN SEQUENCE

VAULT WALLS ON ALBANY STREET

SIDE TO BE UNDERPINNED WITH REINFORCED CONCRETE UNDERPINS. DOWELLED INTO THE UNDERSIDE OF THE EXISTING BRICK

CORBEL FOUNDATIONS.

EXCAVATED AND CAST IN A TYPICAL

ORIGINAL DRAWING SIZE A1