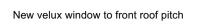


Proposed South elevation



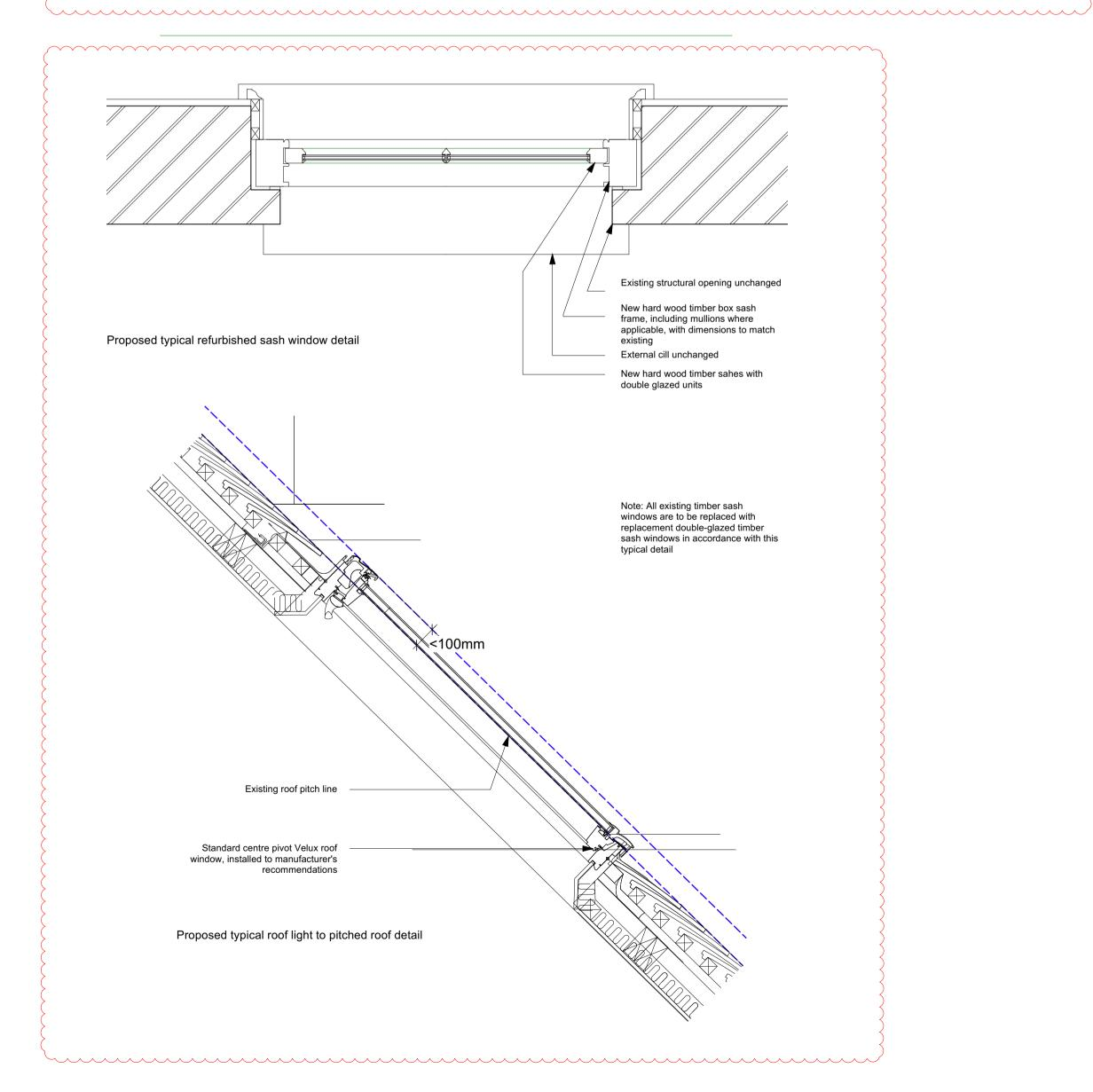


New velux flat glass roof light to existing dormer

Existing velux window to front roof pitch



## Proposed East elevation



Existing french windows replaced with sash windows to match adjacent

windows

New velux windows to rear roof pitch

Important note

All dimensions in millimetres. Where dimensions are not given, drawings must not be scaled and the matter referred back to Charlton Brown Architects.

All dimensions and conditions are to be checked on site by the contractor prior to preparing drawings or commencing any work. The contractor is responsible for checking that there is no conflict between site dimensions and drawn dimensions.

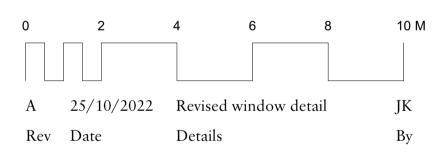
In the event of any detail or dimensional conflict between Charlton Brown Architects drawings, the matter must be referred back to Charlton Brown Architects for clarification

New velux window to flank roof pitch

Internal finished floor level

New velux flat glass roof light to existing dormer

Enlarged obscure glazed flank windows



## Charlton Brown Architecture & Interiors

The Belvedere, 2 Back Lane, Hampstead, London, NW3 1HL	
Telephone	+44(0)20 7794 1234
Email	office@charltonbrown.com
Website	www.charltonbrown.com

## Client Sam and Nigel Hikmet Project 19 Heath Drive NW3 7SL Drawing Title Proposed elevations Drawn Checked Date 25/10/2022 JK JM Scale 1:100 Issue Status Planning Project Number Drawing Number Revision AP02 20086 Α