

Existing B1 / 009

Existing B1 / C01

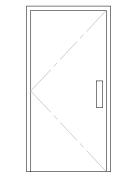


B1 / 001

Existing B1 / C02



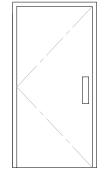
Existing B1 / 002



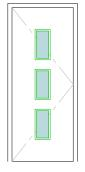
Existing B1 / 006



B1 / ED



Existing B1 / 005



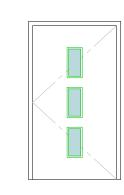
Proposed

B1 / 009

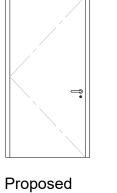
Proposed B1 / C01



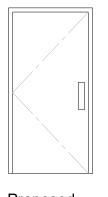
B1/001



Proposed B1 / C02



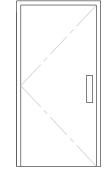
B1 / 002



Proposed B1 / 006

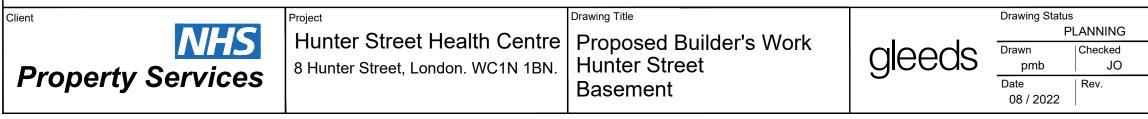


B1 / ED



Existing B1 / 005





v.	Description	By Date

	Drawing No.	Drawing No.		NTBS3725 / 10	
-	Scale	1:50	Origin	al Sheet Size A3	
		Iding Surveying 15 977 8000	gleeds.com	y 🛛 in	