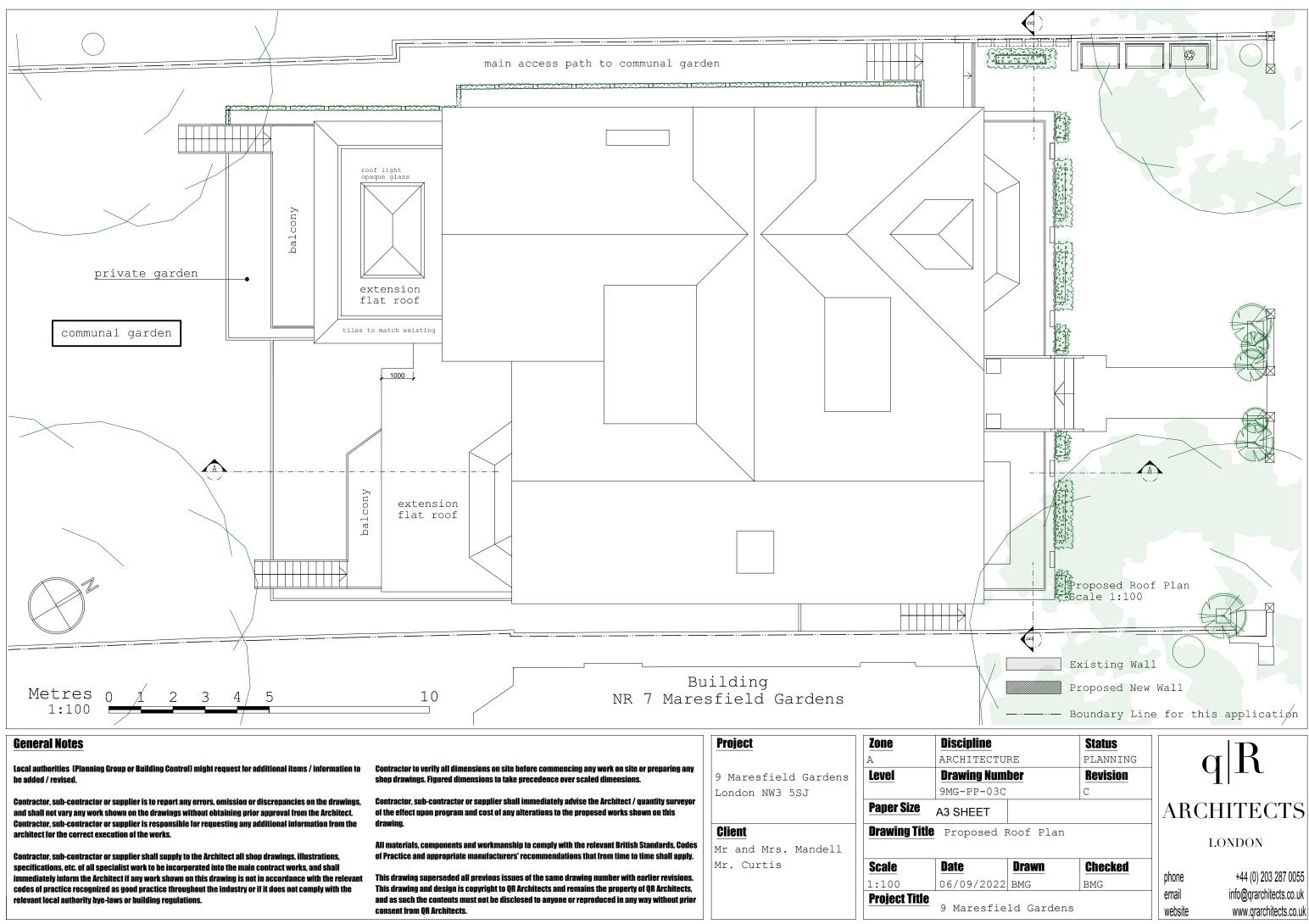
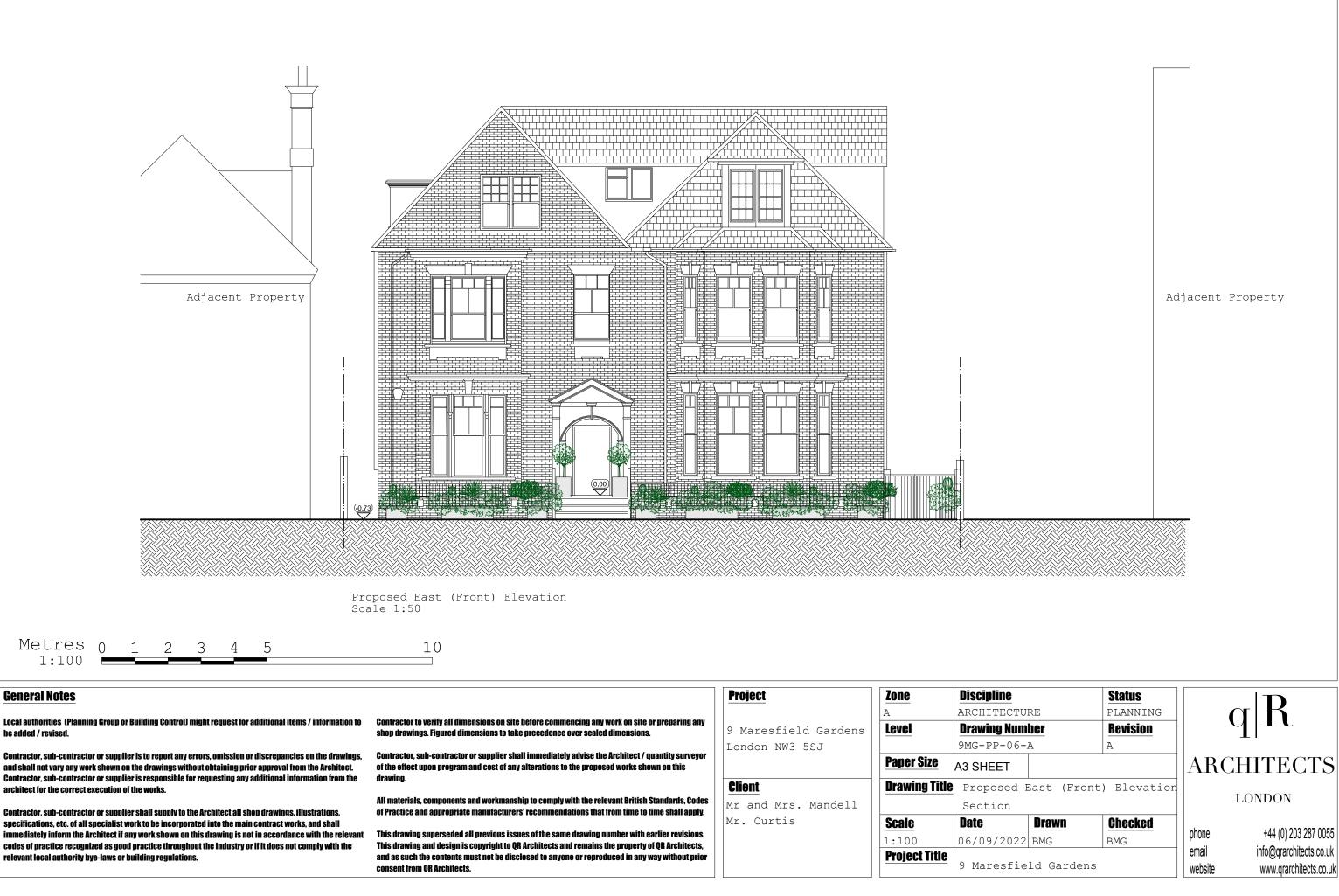


Ιυμουι	LUIIU	ызофино		
	A	ARCHITECTU	R	
Maresfield Gardens	Level	<b>Drawing Num</b>	h	
ondon NW3 5SJ	9MG-PP-			
	Paper Size	A3 SHEET		
Client	<b>Drawing Title</b>	Proposed (	5	
Ir and Mrs. Mandell				
Ir. Curtis	Scale	Date		
	1:100	06/09/2022		
	<b>Project Title</b>	9 Maresfie	1	



-,			
	A	ARCHITECTU	R
Maresfield Gardens	Level	<b>Drawing Num</b>	h
ndon NW3 5SJ		9MG-PP-03C	
	Paper Size	A3 SHEET	
ient (	<b>Drawing Title</b>	Proposed F	ર
and Mrs. Mandell			
. Curtis	Scale	Date	
	1:100	06/09/2022	
	<b>Project Title</b>	9 Maresfie	1





## **General Notes**

be added / revised.

and shall not vary any work shown on the drawings without obtaining prior approval from the Architect. Contractor, sub-contractor or supplier is responsible for requesting any additional information from the architect for the correct execution of the works.

Contractor, sub-contractor or supplier shall supply to the Architect all shop drawings, illustrations, specifications, etc. of all specialist work to be incorporated into the main contract works, and shall immediately inform the Architect if any work shown on this drawing is not in accordance with the relevant codes of practice recognized as good practice throughout the industry or if it does not comply with the relevant local authority bye-laws or building regulations.

of the effect upon program and cost of any alterations to the proposed works shown on this drawing.

All materials, components and workmanship to comply with the relevant British Standards, Codes of Practice and appropriate manufacturers' recommendations that from time to time shall apply.

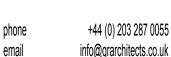
This drawing superseded all previous issues of the same drawing number with earlier revisions. This drawing and design is copyright to QR Architects and remains the property of QR Architects, and as such the contents must not be disclosed to anyone or reproduced in any way without prior consent from QR Architects.

Project	Zone	Discipline		
	A	ARCHITECTU	R	
9 Maresfield Gardens	Level	Drawing Num	b	
London NW3 5SJ		9MG-PP-07A		
	Paper Size	A3 SHEET		
Client	Drawing Title	Proposed H	Ξā	
Mr and Mrs. Mandell		Street Vie	7€	
Mr. Curtis	Scale	Date		
	1:100	06/09/2022	H	
	<b>Project Title</b>	9 Maresfie	1	

ast (Front) Elevation 7م7

Drawn Checked BMG BMG

ld Gardens



website

LONDON

info@qrarchitects.co.uk www.grarchitects.co.uk

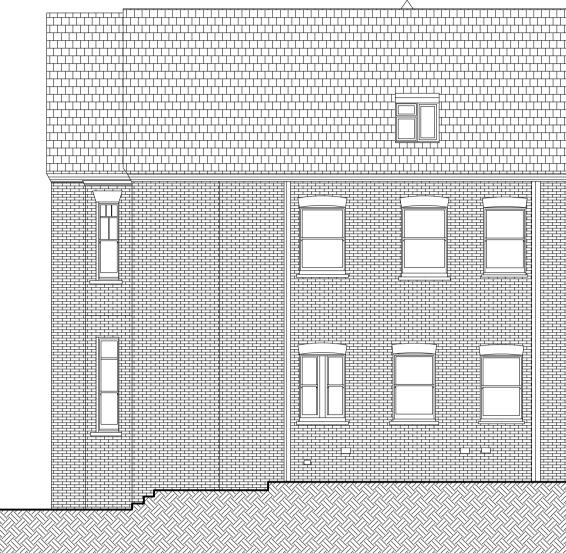


As built East (Front) Elevation -Street View Scale 1:50

## Adjacent Property



# Adjacent Property



Pre-Existing Left Side Elevation Scale 1:100

X

As build Left Side Elevation Scale 1:100

## General Notes

Local authorities (Planning Group or Building Control) might request for additional items / information to be added / revised.

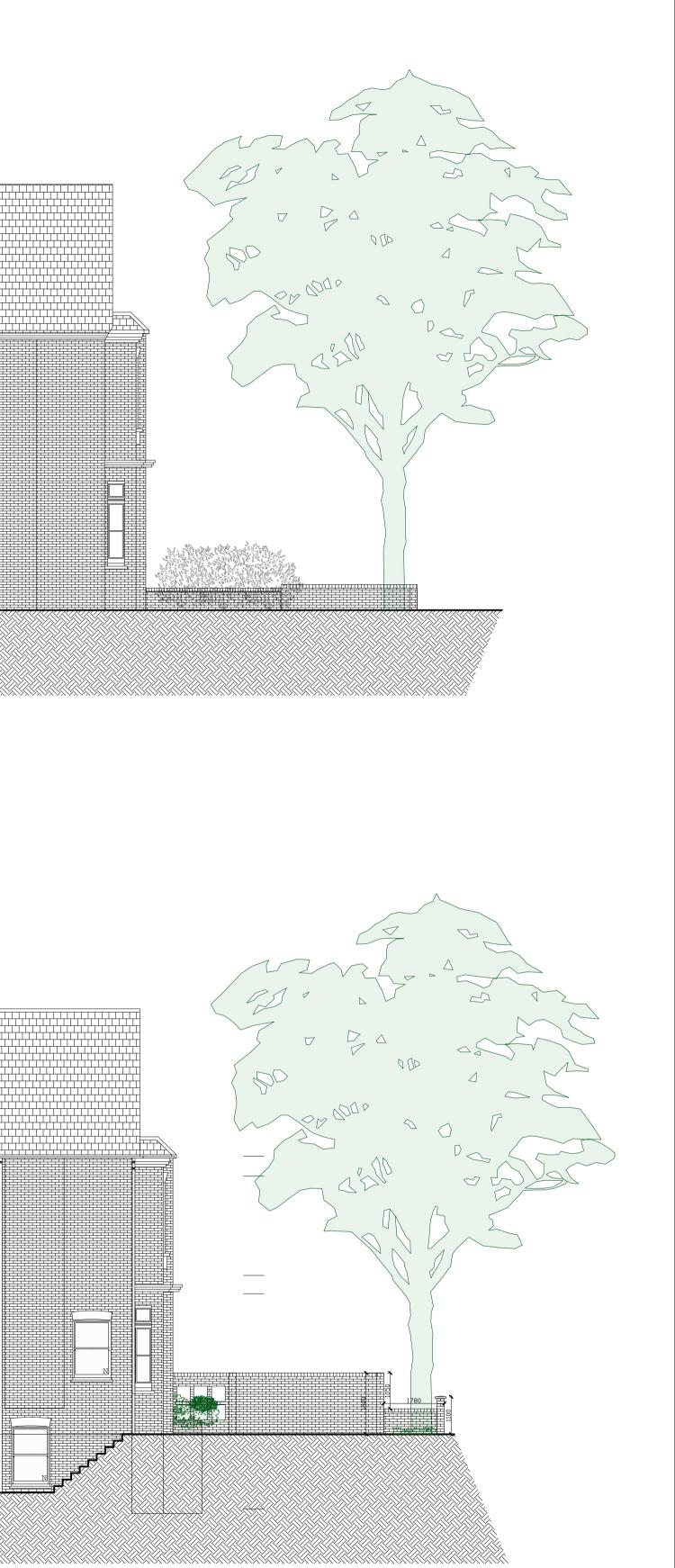
Contractor, sub-contractor or supplier is to report any errors, omission or discrepancies on the drawings, and shall not vary any work shown on the drawings without obtaining prior approval from the Architect. Contractor, sub-contractor, from the Architect. Contractor, sub-contractor or supplier is responsible for requesting any additional information from the architect for the correct execution of the works. All materials, components and workmanship to comply with the relevant British Standards, Codes of Practice and appropriate manufacturers' recommendations that from time to time shall apply.

Contractor, sub-contractor or supplier shall supply to the Architect all shop drawings, details, This drawing superseded all previous issues of the same drawing number with earlier revisions. illustrations, specifications, etc. of all specialist work to be incorporated into the main contract works, and shall immediately inform the Architect if any work shown on this drawing is not in accordance with the relevant codes of practice recognized as good practice throughout the industry or if it does not comply with the relevant local authority bye-laws or building regulations.

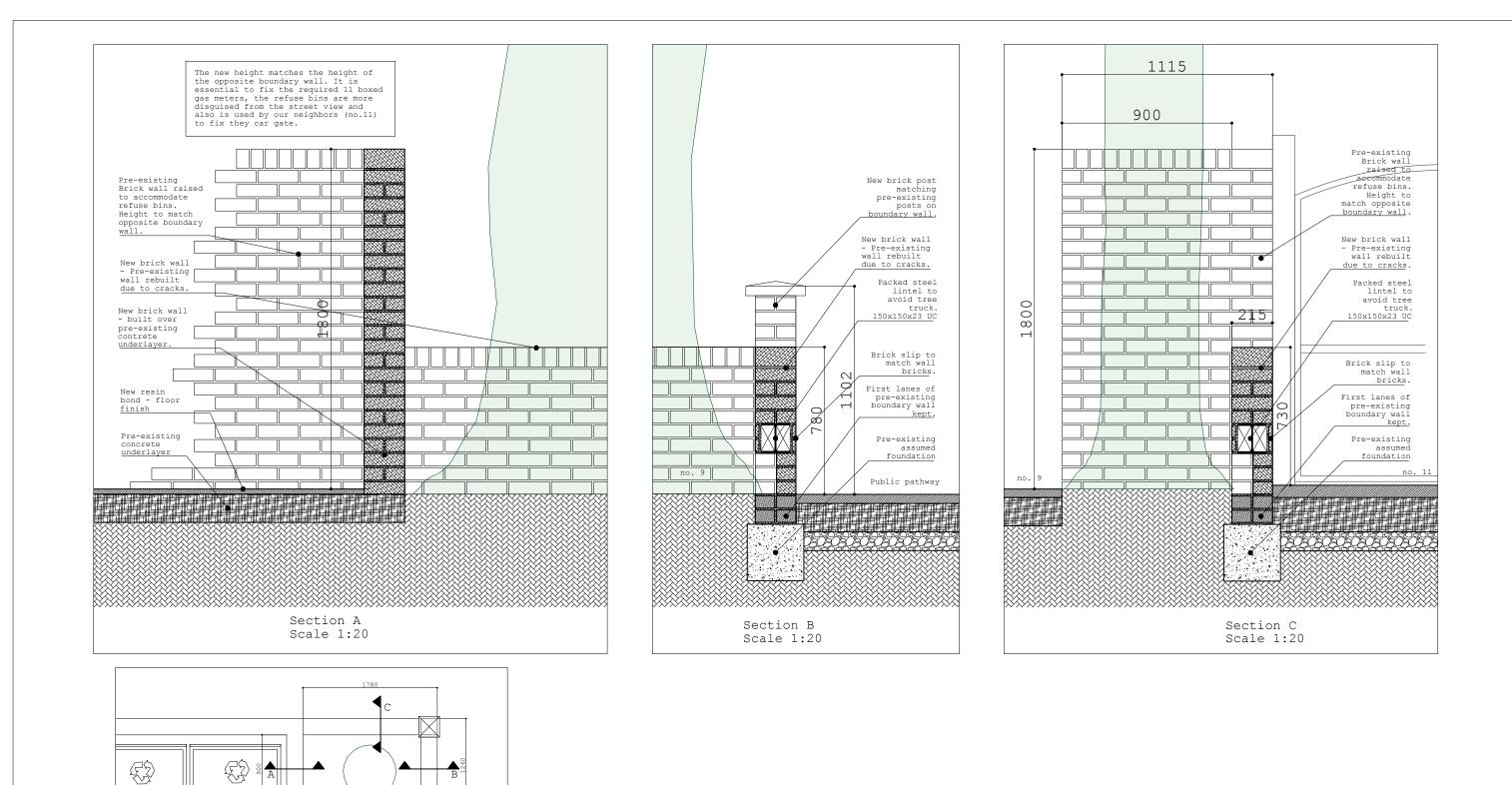
Contractor to verify all dimensions on site before commencing any work on site or preparing any shop drawings. Figured dimensions to take precedence over scaled dimensions.

9 M Lon

Cli Mr.



ject	Zone	Discipline	Discipline					
Maresfield Gardens	A	ARCHITEC	ARCHITECTURE			q R		
don NW3 5SJ	Level	Drawing Number		Revision	1  <b>(</b>			
		9MG-PP-0	8A	A		<b>-</b> 1		
	Paper Size	A1 SHEET			ARC	HITECTS		
ent	<b>Drawing Ti</b>	tle Existing	g Rear and					
& Mrs. Mandell		Side Ele	evations			LONDON		
Curtis	Scale	Date	Drawn	Checked	-			
	1:100	06/09/22	BMG	BMG	phone	+44 (0) 203 2879 93		
	<b>Project Tit</b>	le 9 Maresf	ield Garde	ens	email website	info@qrarchitects.co.u		



### **General Notes**

Local authorities (Planning Group or Building Control) might request for additional items / information to be added / revised.

Plan scheme

Contractor, sub-contractor or supplier is to report any errors, omission or discrepancies on the drawings, and shall not vary any work shown on the drawings without obtaining prior approval from the Architect. Contractor, sub-contractor or supplier is responsible for requesting any additional information from the architect for the correct execution of the works.

Contractor, sub-contractor or supplier shall supply to the Architect all shop drawings, illustrations, specifications, etc. of all specialist work to be incorporated into the main contract works, and shall immediately inform the Architect if any work shown on this drawing is not in accordance with the relevant codes of practice recognized as good practice throughout the industry or if it does not comply with the relevant local authority bye-laws or building regulations.

Contractor to verify all dimensions on site before commencing any work on site or preparing any shop drawings. Figured dimensions to take precedence over scaled dimensions.

Contractor, sub-contractor or supplier shall immediately advise the Architect / quantity surveyou of the effect upon program and cost of any alterations to the proposed works shown on this drawing.

All materials, components and workmanship to comply with the relevant British Standards, Codes of Practice and appropriate manufacturers' recommendations that from time to time shall apply.

This drawing superseded all previous issues of the same drawing number with earlier revisions. This drawing and design is copyright to QR Architects and remains the property of QR Architects, and as such the contents must not be disclosed to anyone or reproduced in any way without prio consent from QR Architects.

	Project	Zone	Discipline		
		A	ARCHITECTU	RE	
ny	9 Maresfield Gardens	Level	Drawing Num	be	
	London NW3 5SJ		9MG-PP-09A		
or		Paper Size	A3 SHEET		
	Client	<b>Drawing Title</b>	Boundary s	se	
les 	Mr and Mrs. Mandell		_		
y.	Mr. Curtis	Scale	Date		
S. S.		1:20	06/09/2022	B	
s, ior		<b>Project Title</b>	9 Maresfie	10	

