


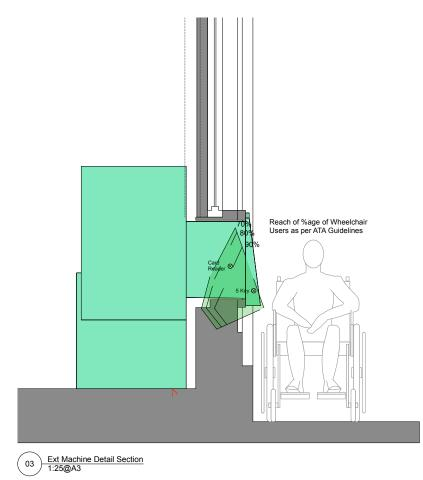



04 Existing Elevation 1:100@A3





02 Ext Machine Detail Elevation 1:25@A3





	PUBLIC		
CORPORATE REAL ESTATE			
	DRAWING No.	SCALE:	
2021 EMERALD	21 035 039 PA 03		AS NO 2012
KINGS CROSS PIN GB1202	DRAWN BY / OFFICE: SS Dorchester	REVISION:	
			TD \/40.4