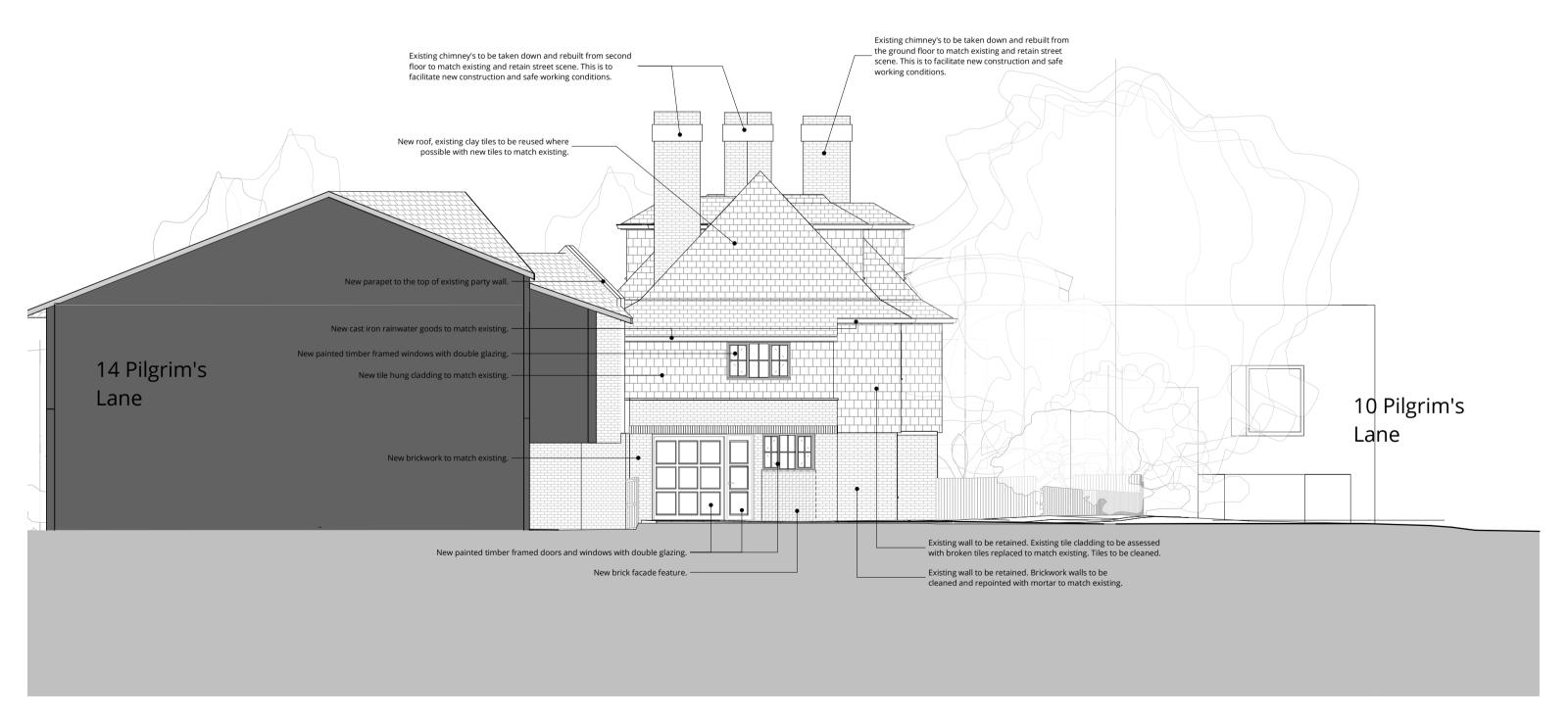


## East Elevation - Proposed

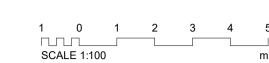



**West Elevation - Proposed** 

1:100

This drawing is protected under Copyright and at no time should any portion of this drawing be reproduced or copied without the permission of the Architect (Design Copyright Act 1968)
This drawing must not be used for purposes other than that for which it was provided. It is supplied without liability for any errors or omissions. Drawings only to be scaled for planning application purposes, all dimensions to be checked on site. All drawings subject to Statutory Authority Approval.







WOLFF ARCHITECTS 16 lambton place notting hill london w112sh

t 02072293125
f 02072293257 **e** info@wolffarchitects.co.uk

## PLANNING

project: 12 Pilgrim's Lane Hampstead, London

drawing title:

**Proposed Side Elevations** 

2160-PL-301