M4(3)(2)(b)

**DRAWING SERIES** 

Series 00 - Accommodation Schedules

Series 21 - External Wall Types & Details Series 22 - Internal Wall Types & Details

Series 23 - Floor Types & Details

Series 67 - Fire Strategy Plans

Series 00 - NBS Specification

Series 04 - GA Sections Series 05 - GA Elevations Series 07 - Bay Studies

Series 09 - 3D Views Series 16 - Substructure Series 20 - Superstructure

structural face generally, or to finished face of ducts and lining. All dimensions are shown in millimeters unless otherwise indicated. Angular dimensions are shown in decimal degrees to the nearest whole degree. Where items are to be fabricated off-site, site dimensions are to be used and confirmed prior to ordering or manufacturing.

**STRUCTURAL** - For design, detailing and setting out of structural elements refer to Structural Engineers drawings.

All information on this drawing must be read in conjuction with



STAGE 4 reason for issue:

CONSTRUCTING THE FRAME This drawing is protected under The Copyright, Designs and Patents Act 1988. Do not scale. Figured dimensions only are to be taken from this drawing. All dimensions are to be checked on site before any work is put in hand. If in doubt, ASK.

| Architects | Masterplanners | Designers |

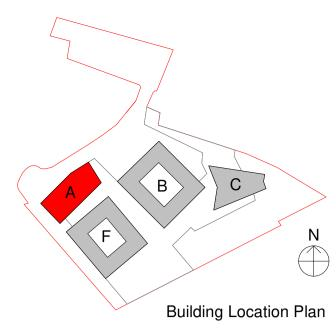
Peter Taylor Associates Limited Khiara House, 25-26 Poland Street Soho, London W1F 8QN



CAMDEN GOODS YARD PHASE 2A **BUILDING A** LEVEL 12 GA COLOURED PLAN 1 : 100 @ A1 01/13/22 DBN

checked:

project no: originator: zone: level: type: role: dwg number: CGYA0 - PTA - ZZZ - 12 - DR - AR - 84011



Accessible Homes

M4(2) M4(3)(2)(a)

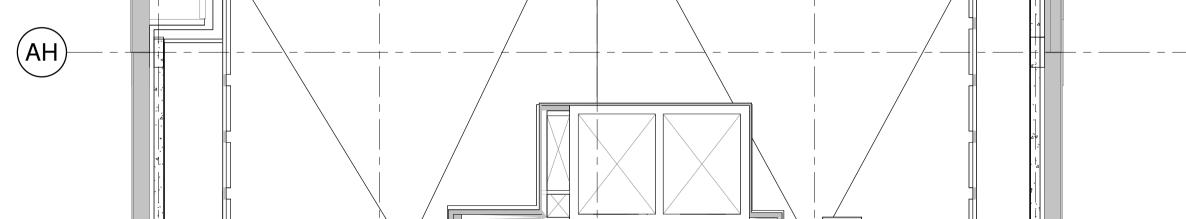
 $(\mathsf{A5})$ 

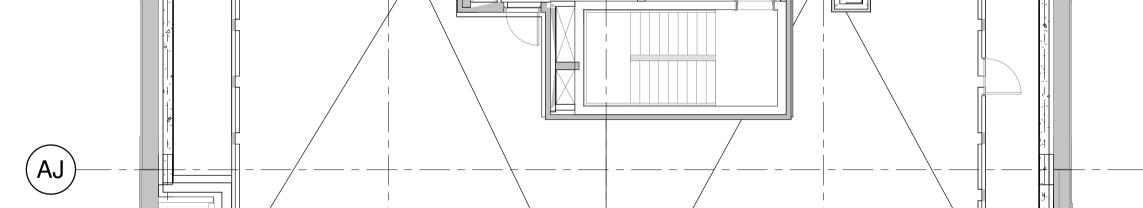
(A4)

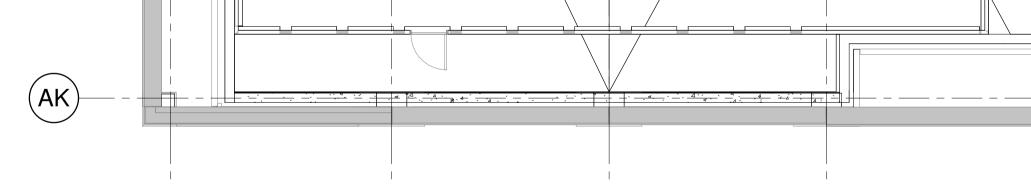
(A5)

(AG)

(A2)







(A2)

(A1)

(AI)

(AA)

Series 24 - Staircases & Lifts Series 27 - Roof Types & Details Series 31 - Window & Doors Types, Details & Schedules

Series 02 - Conveyance Plans Series 03 - GA Plans, GA Setting out Plans & Marketing Plans

Series 35 - Reflected Ceiling Plans Series 36 - Balconies & External Metalwork

Series 40 - Internal Finishes Series 60 - Electrical Plans

Series 70 - Flat Type Layouts
Series 71 - Signage Plans
Series 73 - Kitchen Layouts & Schedules

Series 74 - Bathroom Layouts & Schedules Series 82 - Commercial Units Series 83 - Offices

**GENERAL NOTES** 

**SETTING OUT** - DO NOT SCALE from this drawing, use figured dimensions ONLY. If in doubt, ASK! Dimensions are shown to

**SERVICES** - For design, detailing & setting out of services, including SVP's, Gas, Water, Electrics & Telecoms etc refer to M&E Engineers and Structural Engineers drawings.

relevant series and specifications.

DBN CJ 06.05.22 drawn checked date

status:

P1 Initial issue rev description

revisions

ISSUED FOR FINALISING THE PROCUREMENT PROCESS AND NOT FOR

**T:** +44 (0)20 7495 3837 W: www.ptal.co.uk

