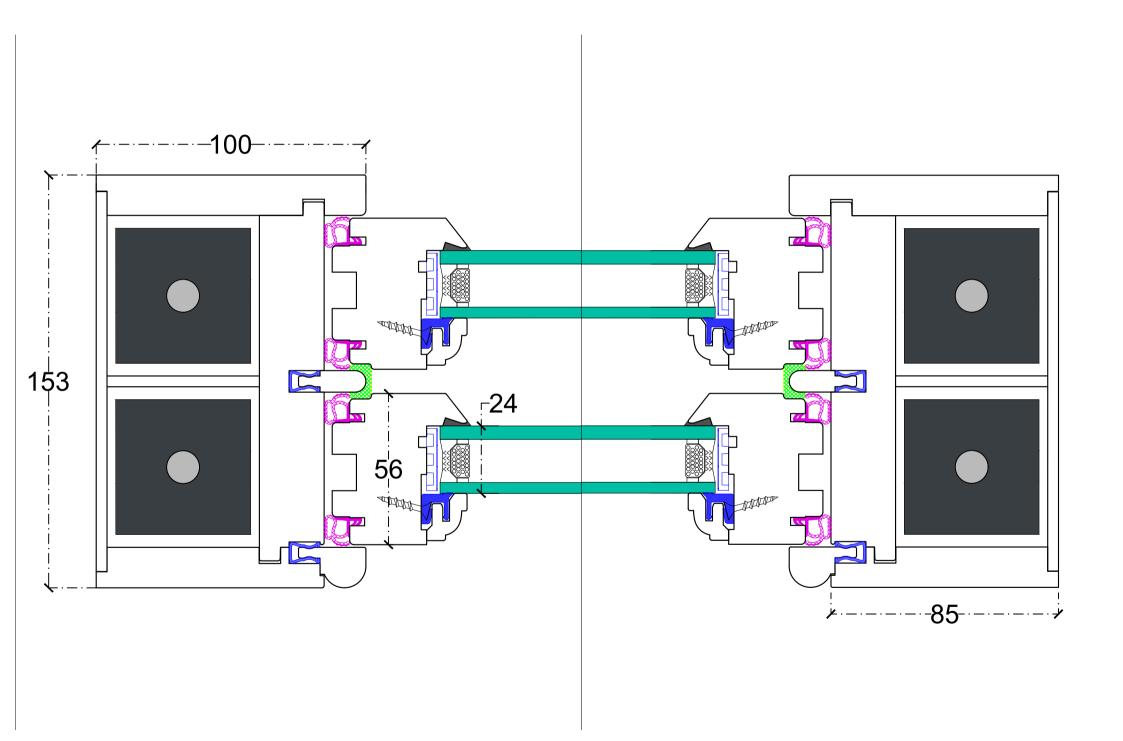
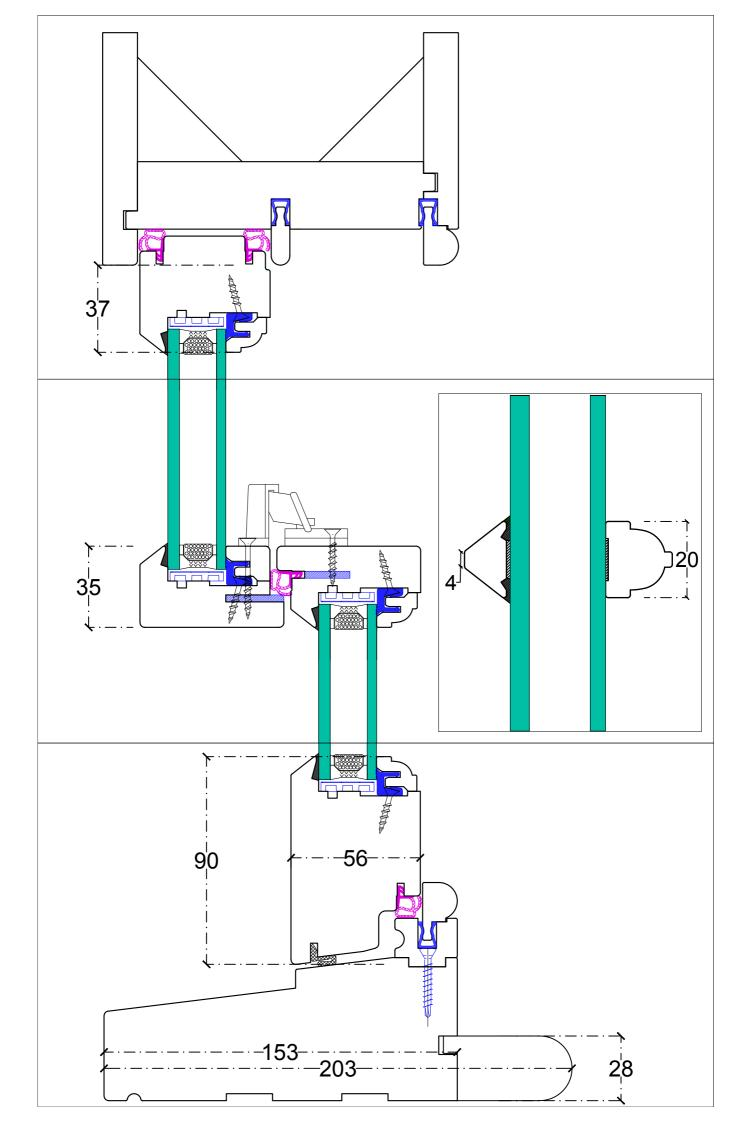
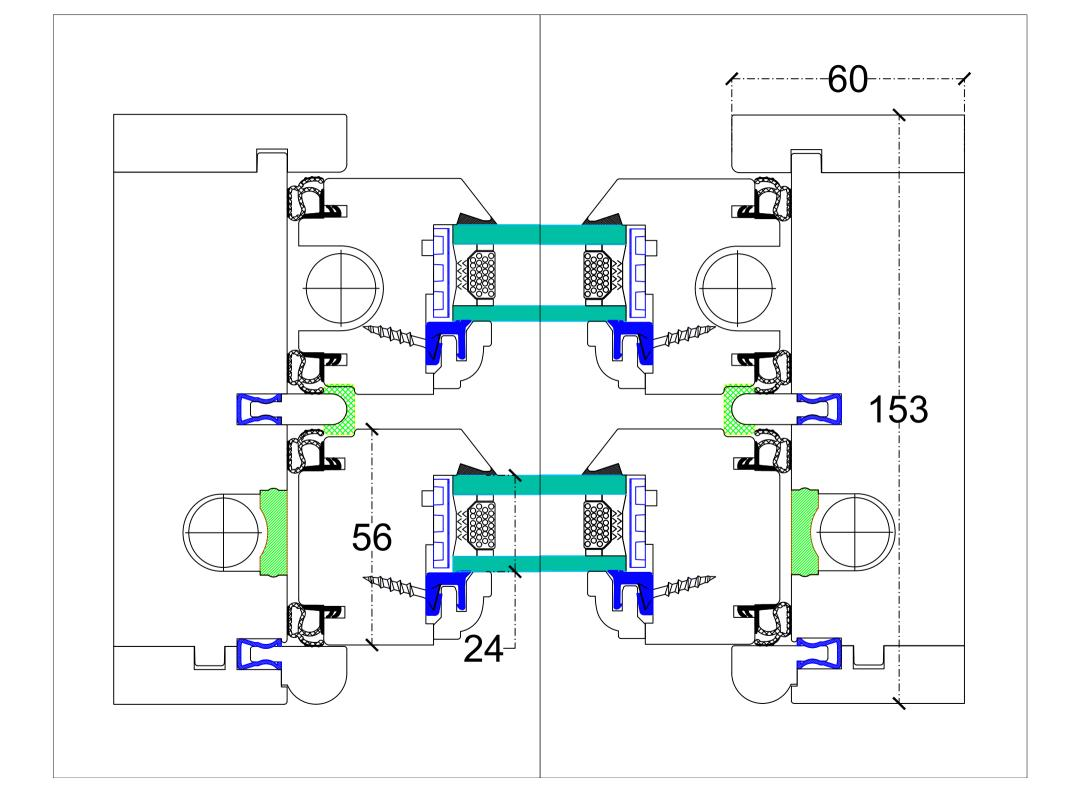
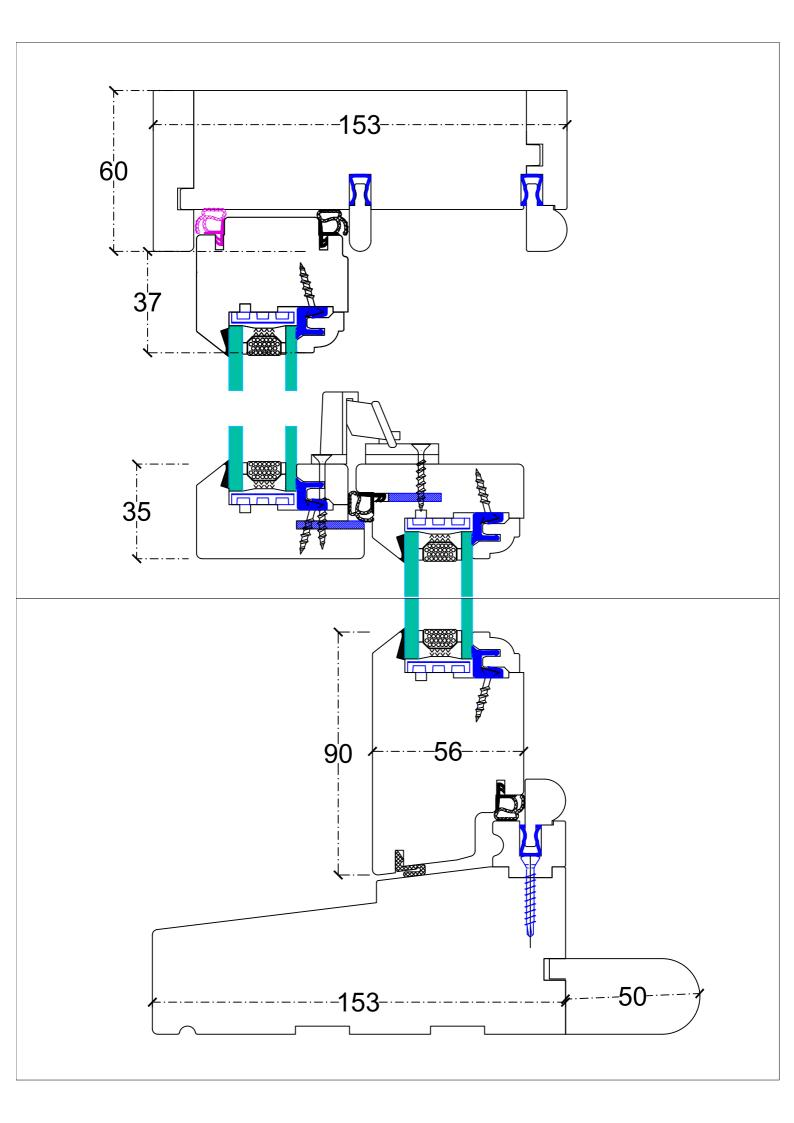
ORIGINAL -C1317-Seen From Outside **REV A** 23/09/2021 1/20 Client: Project address: Front Elevation - 1st Floor - Office Doughty Street Vimal Shah Weight Loaded Timber Sash Window WC1N 2PH **SW01 Paint Details:** remmers Contemporary **SW02** paints **SW03** 1570-**INSIDE:** RAI 9016 WHITE **SW04 OUTSIDE:** RAL 9016 WHITE Weights -150-Hardwood Sapele Sill INSIDE LOW E **REDWOOD** 15.5 Ar Horns: Round **Profile OUTSIDE Float** Internal Glazing //// External Internal 2620 Ironmongery Finish: SATIN CHROME **TOUGHENED** 2XINSIDE LOW E 15.5 Ar 39.948 Sash Stop Heritage Lock **OUTSIDE Float** Notes: 2x4xFitting: Outside D Handles **Pulleys** Sash Lifts









Rev A 23/09/2021

Seen From Outside

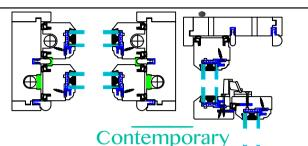
-1700-



2/20

Rear Elevation - 1st Floor - Office Spring Balanced Timber Sash Window **TSW05**

2100



Project address: Doughty Street WC1N 2PH

Client: Vimal Shah





INSIDE:

RAL 9016 WHITE

OUTSIDE:

RAL 9016 WHITE



Springs



REDWOOD



External Internal

Round **Profile** Internal Glazing ////



TOUGHENED INSIDE LOW E

INSIDE LOW E

OUTSIDE Float

15.5 Ar 39.948

OUTSIDE Float



Sash Stop

Heritage Lock

Ironmongery Finish: SATIN CHROME





Outside D Handles



Fitting:

Notes:

-C1317-

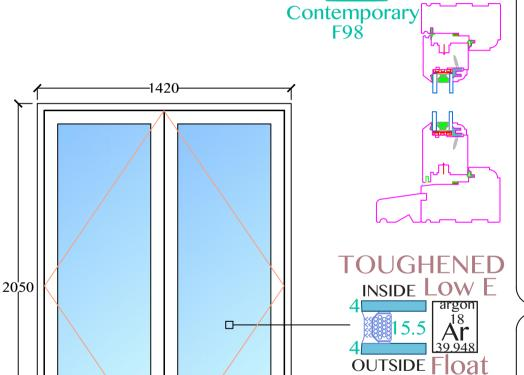
Rev A 23/09/2021

Seen From Outside



3/20

Rear Elevation - 1st Floor - Office Timber Casement Window DCW06



Inside

Outside

Project address: Doughty Street WC1N 2PH Client: Vimal Shah

Paint Details:



INSIDE: RAL 9016 WHITE

OUTSIDE:

RAL 9016 WHITE



Round Profile Internal Glazing

Multipoint IPA Espagnolette - Side

Ironmongery Finish: SATIN CHROME 2x

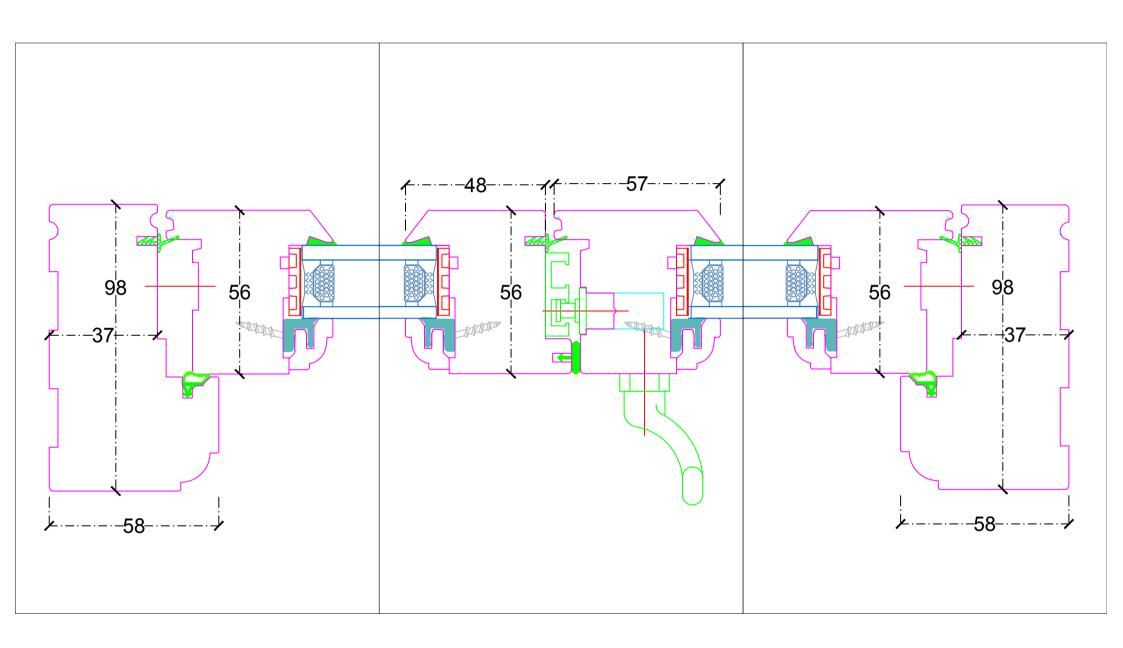
2X pair

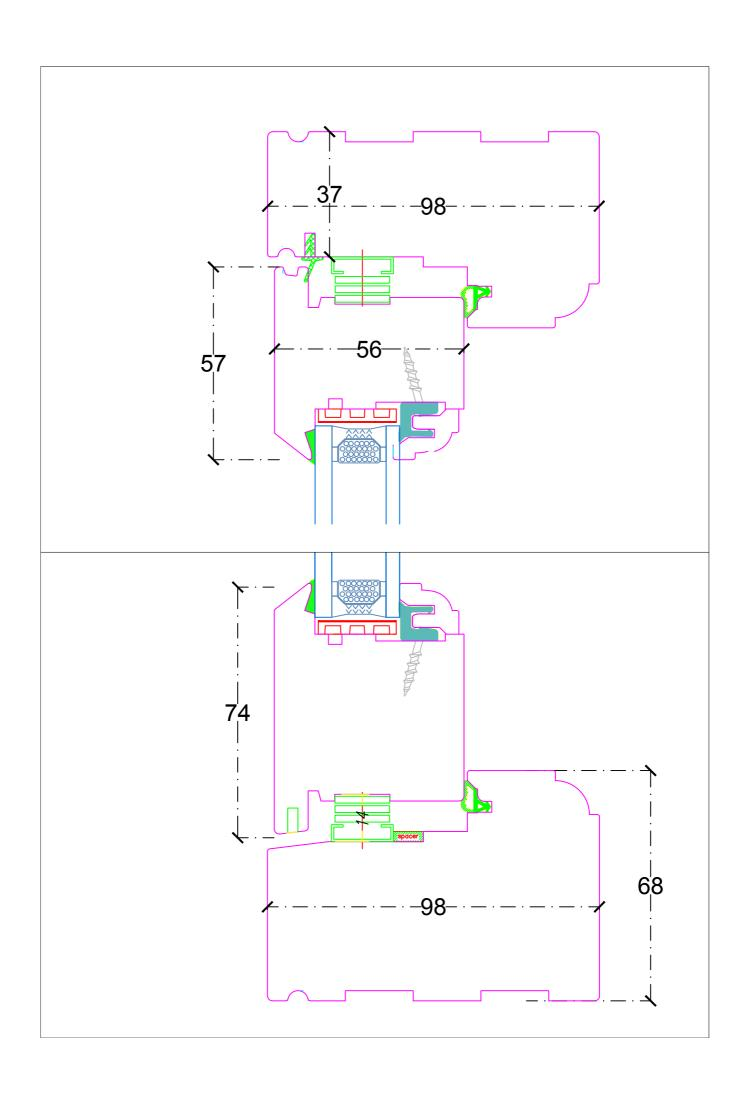
IPA Adjustable Friction Stay

4x pair /unit BUTT Hinges

TX
Forte p
Locking
Espagnolette
Handle

Notes:





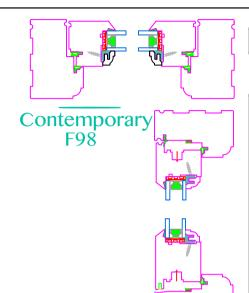
Rev A 23/09/2021

Seen From Outside



4/20

Rear Elevation - 1st Floor - Office Timber Casement Window **CW07**



Project address: Doughty Street WC1N 2PH

Client: Vimal Shah

Paint Details:



INSIDE:

RAL 9016 WHITE

OUTSIDE:

RAL 9016 WHITE

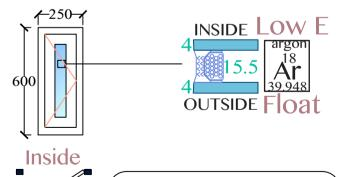


Round Profile **Internal** Glazing ///



Multipoint IPA Espagnolette - Side

Ironmongery Finish: SATIN CHROME




Notes:

Fitting:

Notes:

Outside

Due to reduced width, the friction stays may not be suitable



– C1317 –

Rev A 23/09/2021

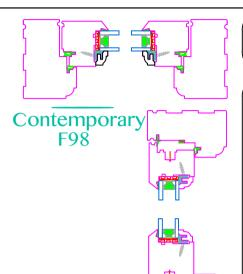
Seen From Outside



5/20

Rear Elevation - 1st Floor - Office

Timber Casement Window CW08



Project address: Doughty Street WC1N 2PH

Client: Vimal Shah

Paint Details:



INSIDE: RAL 9016 WHITE

OUTSIDE:

RAL 9016 WHITE



Round Profile Internal Glazing



Multipoint IPA Espagnolette - Side

Notes:

Fitting:

Notes:

Inside

Outside

Due to reduced width, the friction stays may not be suitable



Rev A 23/09/2021

Seen From Outside

-1570-

Contemporary



6/20

3rd Floor - Flat D Weight Loaded Timber Sash Window **SW09**

1770

Project address: Doughty Street WC1N 2PH

Client: Vimal Shah





INSIDE: OUTSIDE: RAI 9016 WHITE RAL 9016 WHITE















Round Profile Internal Glazing ////



TOUGHENED INSIDE LOW E

OUTSIDE Float

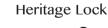
INSIDE LOW E















Ironmongery Finish: SATIN CHROME 2X 2X



Outside D

Pulleys

Sash Lifts



It may require lead weights to fully open

Rev A 23/09/2021

Seen From Outside



7/20

3rd Floor - Flat D Weight Loaded Timber Sash Window SW10

1730

Contemporary -1230-INSIDE LOW E **OUTSIDE Float** External Internal **TOUGHENED** INSIDE LOW E 15.5 Ar 39.948

OUTSIDE Float

Project address: Doughty Street WC1N 2PH

Client: Vimal Shah

Paint Details:



INSIDE:

RAL 9016 WHITE

OUTSIDE:

RAL 9016 WHITE



Weights

Hardwood Sapele Sill

Horns:



Profile Internal



Glazing ////

-150-

Notes:

Fitting:

Ironmongery Finish: SATIN CHROME 2X 2X





Sash Stop

Heritage Lock







Outside D



Sash Lifts **Pulleys**

Rev A 23/09/2021

Seen From Outside



8/20

3rd Floor - Flat D Weight Loaded Timber Sash Window **SW11**

1700

Contemporary -1000-INSIDE LOW E **OUTSIDE Float** External Internal Ironmongery Finish: SATIN CHROME **TOUGHENED** INSIDE LOW E 15.5 Ar 39.948

Project address: Doughty Street WC1N 2PH

Client: Vimal Shah

Paint Details:



INSIDE: OUTSIDE:

RAL 9016 WHITE RAL 9016 WHITE











Round Profile Internal Glazing !!!!





OUTSIDE Float



2X















Outside D

Pulleys

Sash Lifts

Notes:

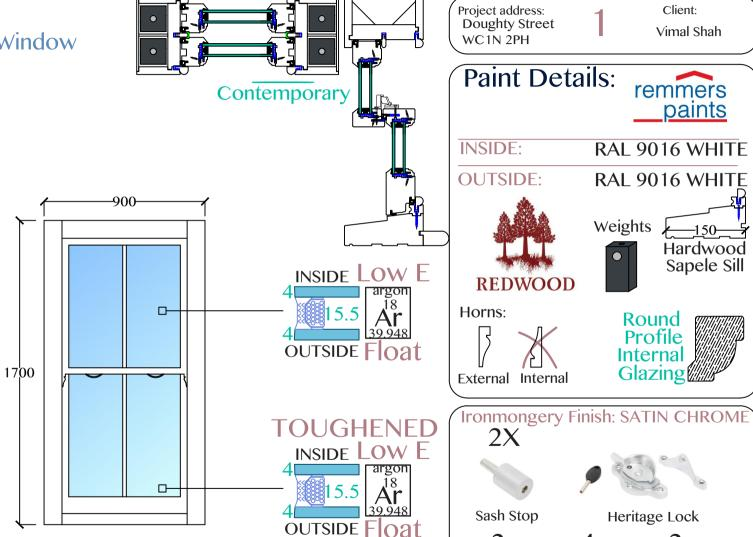
Rev A 23/09/2021

Seen From Outside



9/20

3rd Floor - Flat D Weight Loaded Timber Sash Window SW12



Project address: Doughty Street WC1N 2PH

Client: Vimal Shah





INSIDE: RAL 9016 WHITE **OUTSIDE:** RAL 9016 WHITE

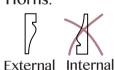




Weights



Horns:







Round Profile Internal **Glazing**



Notes:

Fitting:













Outside D

Pulleys

Sash Lifts

Rev A 23/09/2021

Seen From Outside

1540-

_



10/20

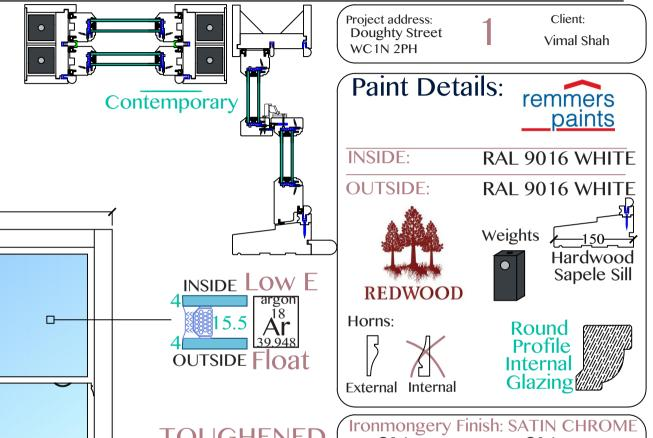
Flat F

Weight Loaded Timber Sash Window

1700

SW13

SW14



TOUGHENED

INSIDE LOW E

15.5 Ar 39.948

OUTSIDE Float

Notes:

It may require lead weights to fully open

Fitting:









Outside D **Pulleys**

Sash Lifts

Rev A 23/09/2021

Seen From Outside



11/20

Client:

Vimal Shah

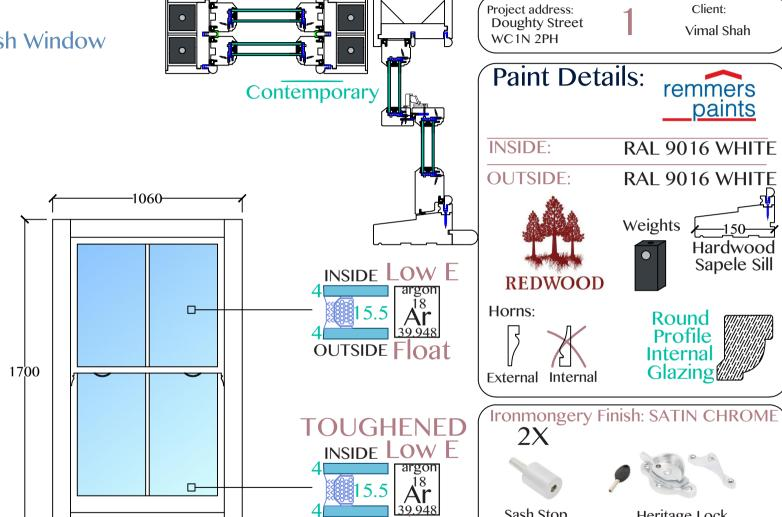
paints

-150-Hardwood Sapele Sill

Flat F

Weight Loaded Timber Sash Window

SW15



OUTSIDE Float

Notes:

Fitting:



Pulleys

Sash Lifts

Outside D

Rev A 23/09/2021

Seen From Outside

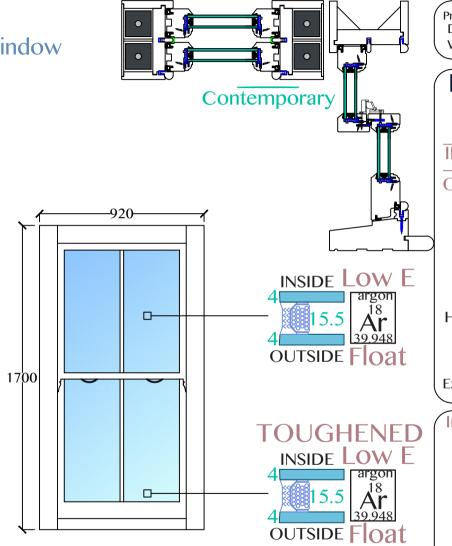


12/20

Flat F

Weight Loaded Timber Sash Window

SW16



Project address: Doughty Street WC1N 2PH

Client: Vimal Shah





INSIDE: RAL 9016 WHITE **OUTSIDE:** RAL 9016 WHITE








Horns:





Round Profile Internal Glazing ///



Ironmongery Finish: SATIN CHROME 2X





Sash Stop

Heritage Lock









Outside D



Pulleys

Sash Lifts

Notes:

Rev A 23/09/2021

Seen From Outside



13/20

-150-

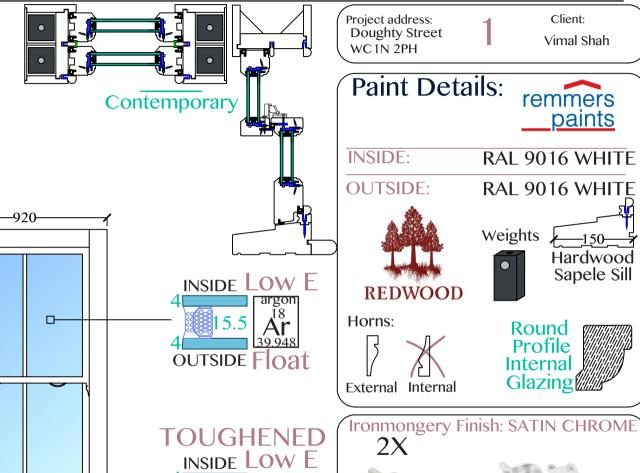
Flat E

Weight Loaded Timber Sash Window

1700

SW17

SW18



18 **Ar** 39.948

15.5

OUTSIDE Float

Notes:

Fitting:





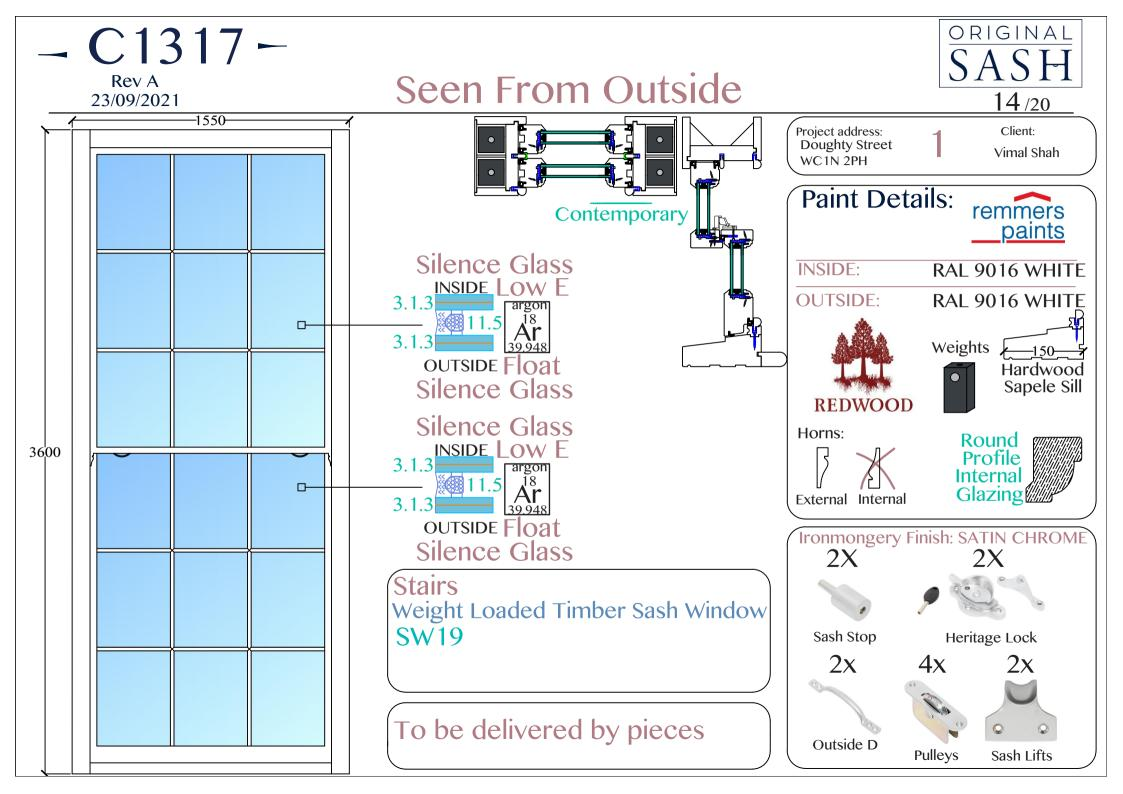




Outside D

Pulleys

Sash Lifts



ORIGINAL - C1317 -Seen From Outside Rev A 15/20 23/09/2021 Client: Project address: Second Floor - Flat B Doughty Street Vimal Shah Weight Loaded Timber Sash Window WC1N 2PH **Paint Details: SW21** remmers Contemporary **SW22** paints **SW23 INSIDE:** RAI 9016 WHITE -1560-**OUTSIDE:** RAL 9016 WHITE Weights -150-Hardwood Sapele Sill INSIDE LOW E **REDWOOD** Horns: Round Profile **OUTSIDE Float** Internal 2200 Glazing //// External Internal Ironmongery Finish: SATIN CHROME **TOUGHENED** 2XINSIDE LOW E 15.5 Ar 39.948 Sash Stop Heritage Lock OUTSIDE Float Notes: 2x4xFitting: Outside D **Pulleys** Sash Lifts