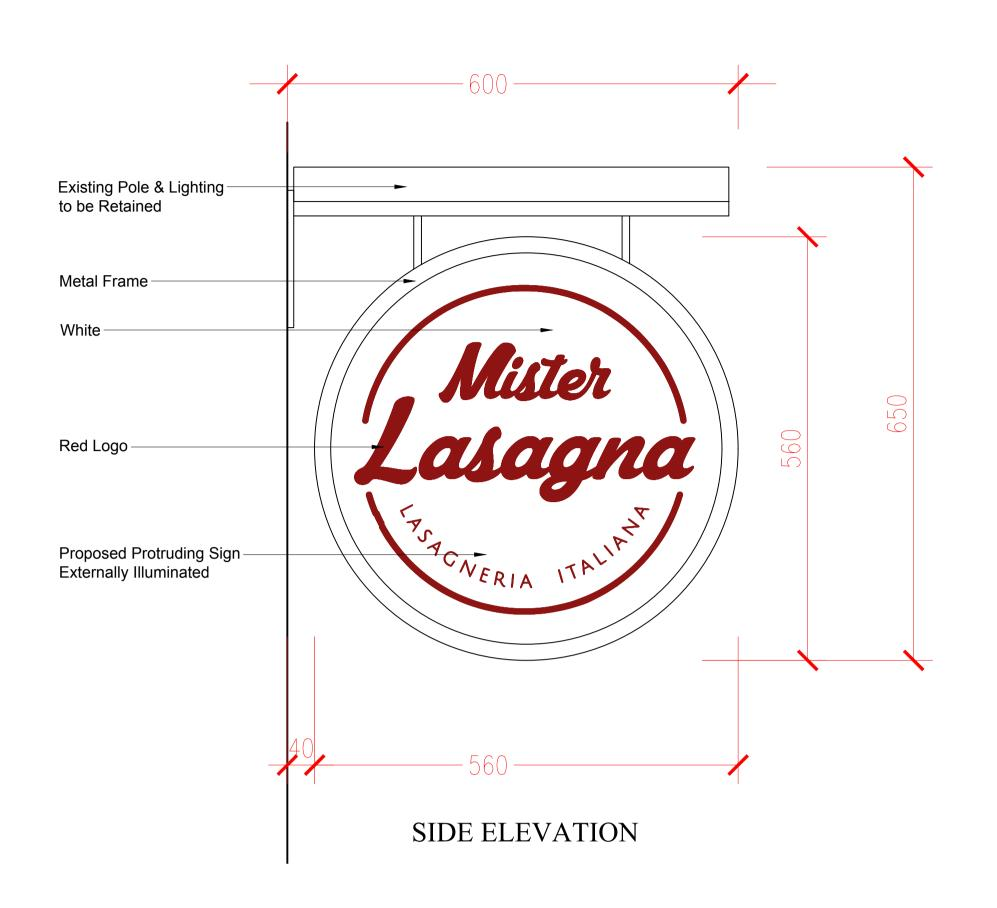
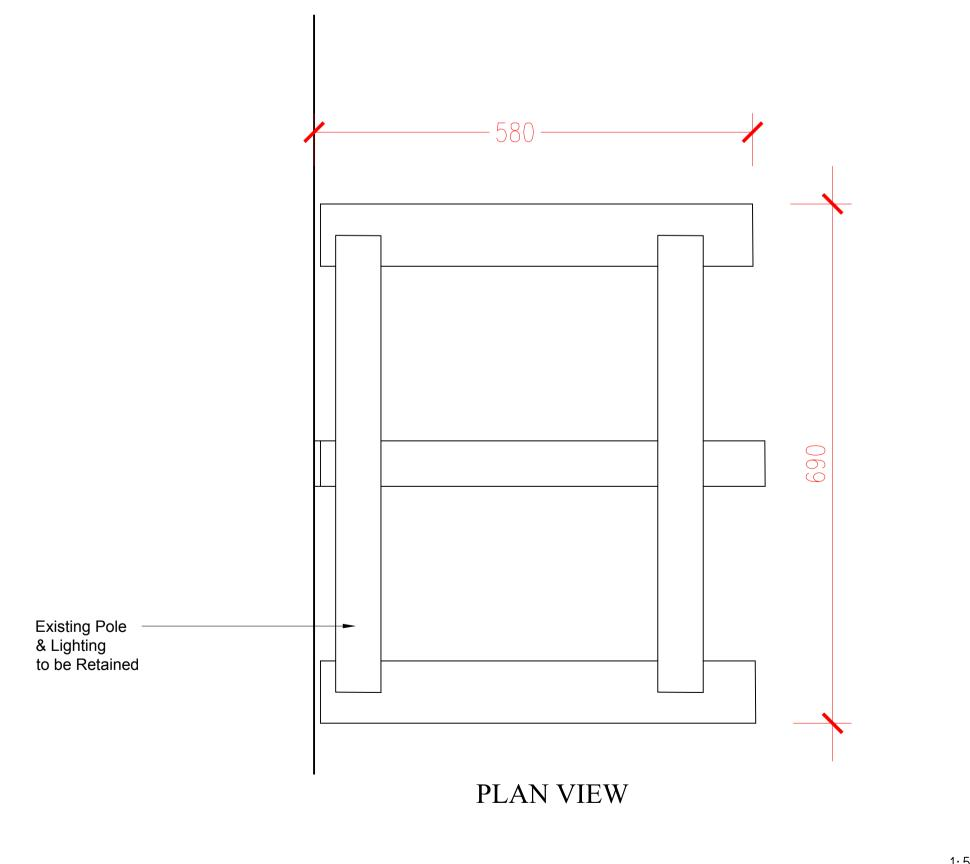


FRONT ELEVATION

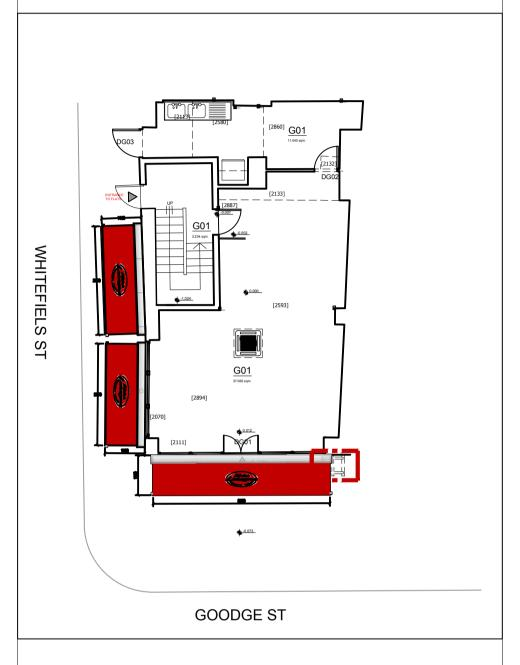




NOTES:

- 1. THIS DRAWING IS TO BE READ IN CONJUNCTION WITH ALL RELEVANT ARCHITECTS AND ENGINEERS DRAWINGS DETAILS AND SPECIFICATION.
- 2. SETTING OUT TO BE THE RESPONSIBILITY OF THE CONTRACTOR, ALL DIMENSIONS TO BE CHECKED ON SITE PRIOR TO COMMENCEMENT OF WORK AND ANY DISCREPANCIES TO BE NOTIFIED TO THE ARCHITECT.
- 3. ALL VARIATIONS IN ASSUMED STRUCTURE TO BE NOTIFIED TO THE ENGINEER.
- 4. ALL DIMENSIONS TO BE CHECKED ON SITE.
- 5. ALL DIMENSIONS TO BE CHECKED AND CONFIRMED ON SITE.
- 6. ALL DISCREPANCIES ARE TO BE REPORTED TO AND RESOLVED BY THE ARCHITECTS BEFORE WORKS ARE COMMENCED.
- 7. THIS DRAWING IS NOT TO BE SCALED.
- 8. ALL WORK AND MATERIALS TO BE IN ACCORDANCE WITH THE BUILDING REGULATION DEPARTMENT AND TO COMPLY WITH ALL RELEVANT CODES OF PRACTICE AND BRITISH STANDARD.

LOCATION PLAN



	GROUND FLOOR	sqm	52.65	
	BASEMENT	sqm	66.05	
		sqm	TOTAL	118.7

PROPOSED PROTRUDING SIGN DETAILS
SCALE 1:5
@A1

REV. NO. DESCRIPTION TO REVISION REV. BY DATE			DICDLAY AN ADVEDT		
TEXT TEXT TEXT TEXT TEXT		DESIGN STUDIO	MISTER LASAGNA	DISPLAY AN ADVERT APPLICATION	
TEXT TEXT TEXT	88 MILL LANE				
TEXT TEXT TEXT TEXT TEXT TEXT	LONDON NW6 1N	KIKA 1484)	ADM1622 - 19 GOODGE STREET, LONDON W1T 2PH	PROJECT PORTION P3	P306-00 REV.
TEXT TEXT TEXT	T: 0203 011	T: 0203 011 0449		PROPOSED PROTRUDING SIGN DETAILS	
TEXT TEXT TEXT TEXT TEXT	E: info@adn	lmerlin.com		CHECKED PROP. APPROVED PROP. CLIENT APPR. ENGINEER APPR.	
TEXT TEXT TEXT	F: admerlin.co	admerlin.com		30.06.2022	
TEXT TEXT TEXT TEXT TEXT				DRAWN BY: RF SCALE REFERENCE TO: PAPER SIZE	A1