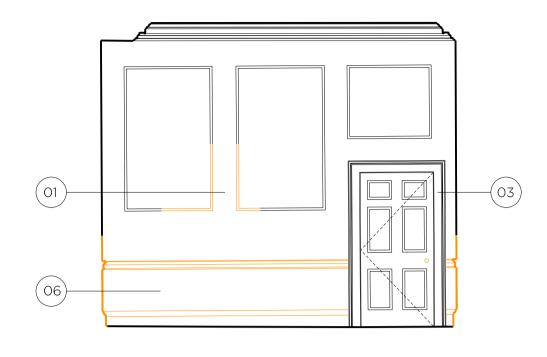
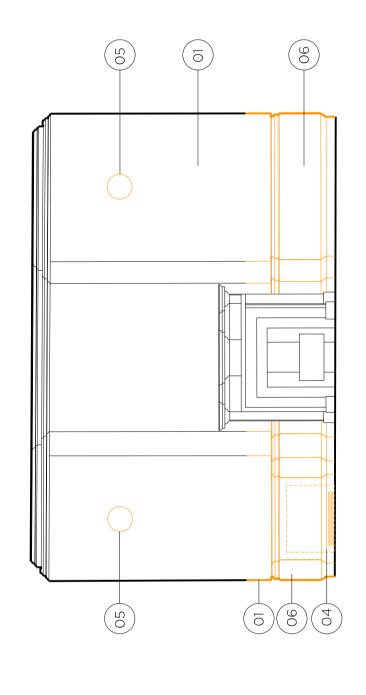
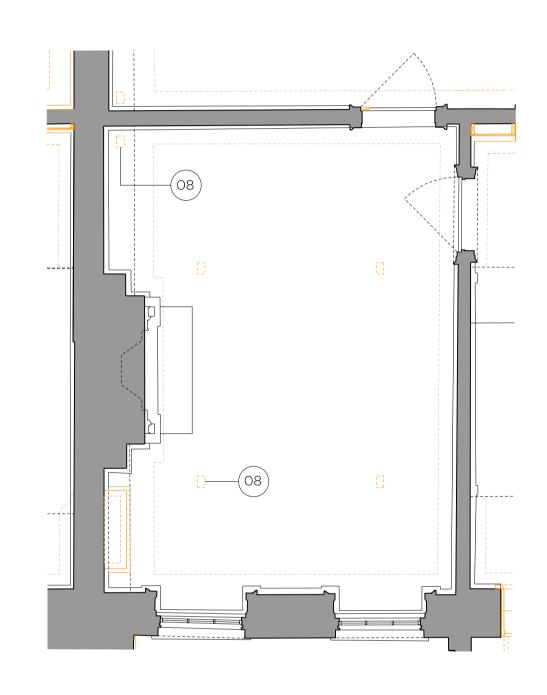
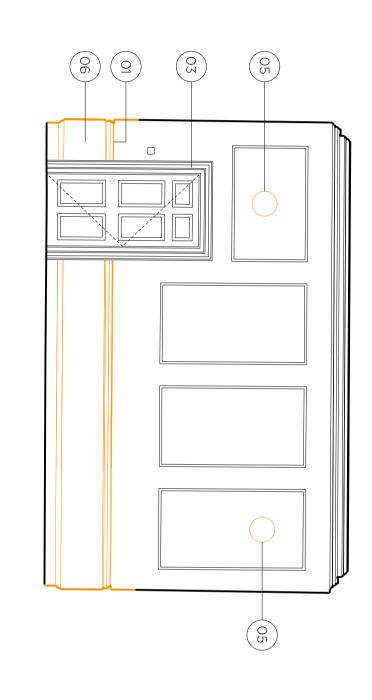


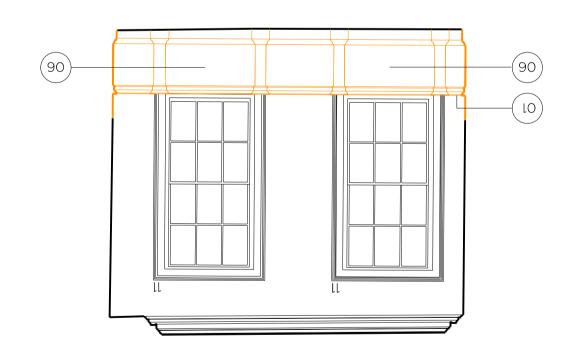
Please see Architectural Drawings AA_[22]_411-417 for larger scale











01. EXISTING INTERNAL ELEVATIONS AND PLAN

DRAWING NOTES

Proposed fabric Wall made good where joinery/door/non-original feature removed 01. 02. 03. 04. 05. 06. 07. 08. 09. New door to match existing with fire/smoke seals and ironmongery Refurbished door with new fire/smoke seals and ironmongery New VRF unit housed within painted casing

New lighting Dado rail/skirting reinstated to match existing Cornice reinstated to match historic detail

Floor box (location indicative) for power and data New wall and/or extended door frame to incorporate new mechanical/electrical risers New access panel to riser flush, flush and painted to match wall Refurbished window

02. PROPOSED INTERNAL ELEVATIONS AND PLAN (RM_6.G01.02) REVISION DATE NOTE TEAM

CLIENT Workman COST CONSULTANT Gleeds MECH. ENGINEER ELEC. ENGINEER Waterman Group STRUCT, ENGINEER HTS PLANNING CONSULTANT HGH Consulting

GENERAL NOTES 1. Do not scale from this drawing. All dimensions to be checked on site
 by the contractor and such dimensions to be his responsibility. 3. Report all drawing errors, omissions and discrepancies to the architect. 4. This document may be issued in an uncontrolled CAD format to enable others to use it as background information to make alterations and/or additions. In that instance the file will be accompanied by a PDF version. It is for those making such alterations and additions to ensure that they make use of current background information. Gibson Thornley Architects accepts no liability for any such alterations or additions to the background information or arising out of changes to background information which occur prior to alterations of additions being made.



Gibson Thornley Architects Limited www.gibsonsonthornley.com info@gibsonsonthornley.com +44 (0)20 7729 7064 No. 4 The Hangar Perseverance Works 25-27 Hackney Road London E2 7NX

HOLBORN LINKS: 6-8 SOUTHAMPTON PLACE
DRAWING TITLE ROOM ELEVATIONS - RM_6.G01.02

DRAWN BY CHECKED FOS MJT 1:50@A1 **PLANNING** 1:100@A3

PROJECT ZONE TYPE CLASSIFICATION DRAWING NO REVISION 20023 - AA [22] 403 PO4