

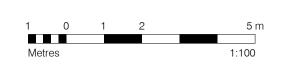
GENERAL NOTES: This drawing is © 2019 Pollard Thomas Edwards LLP (PTE). Use figured dimensions only. **DO NOT** SCALE.

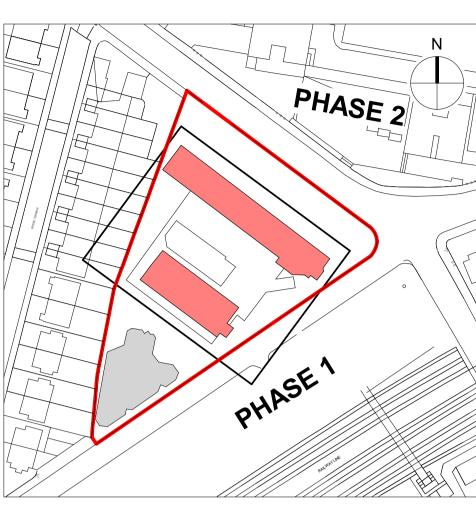
All setting out to face of structure or to grid. All dimensions are in millimetres unless noted otherwise.

This drawing must be read in conjunction with
all other relevant drawings and specifications
from the Architect and other consultants.For setting out and specification of M&E
services refer to M&E Consultants
documents. lf in doubt, ask.

SETTING OUT NOTES: All setting out to be confirmed on site prior to construction - any discrepancy must be immediately reported to the Architect.


For setting out and specification of structure refer to Structural Engineer's documents.





KEY PLAN

 $\left[\right]$



ARR- PTE- ZZ-01-DR-A-10123

