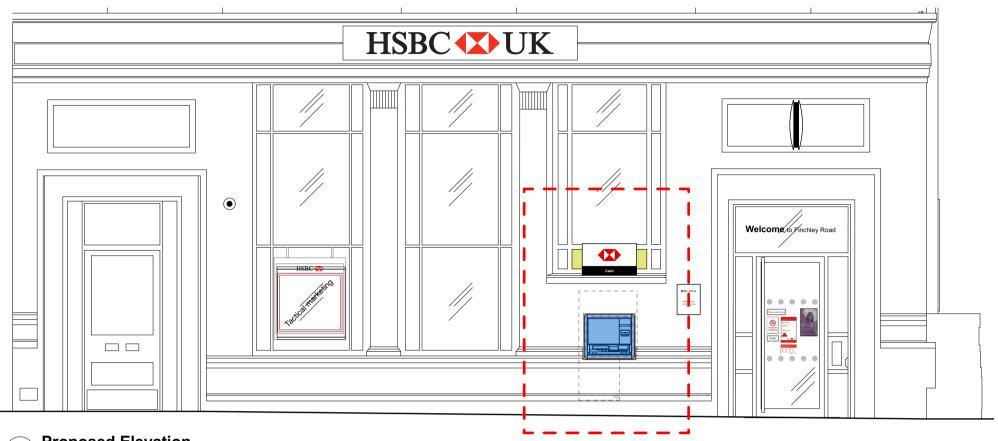
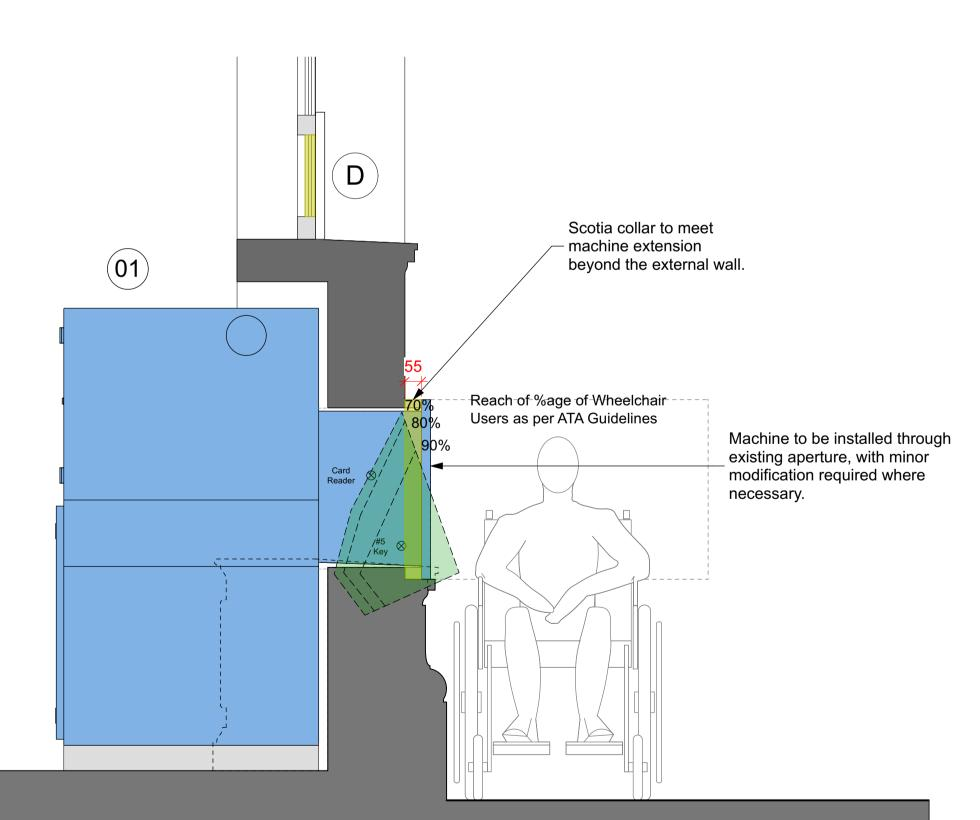


06 External Machine Detail Elevation 1:25@A3



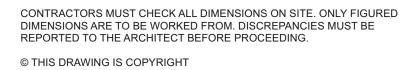


05 Proposed Elevation 1:100@A3



07 External Machine Detail Section 1:25@A3

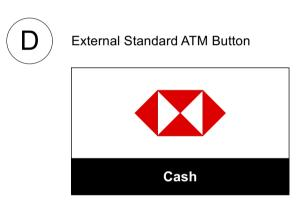
DATE	REVISION	BY	DATE	CONTRACTORS MUST CHECK ALL DIMENSIONS ON SITE. ONLY FIGURED DIMENSIONS ARE TO BE WORKED FROM. DISCREPANCIES MUST BE REPORTED TO THE ARCHITECT BEFORE PROCEEDING. © THIS DRAWING IS COPYRIGHT	PLANNING	PROJECT
------	----------	----	------	-------------------------------------------------------------------------------------------------------------------------------------------------------------------------------------------------------------------	----------	---------



LEGEND

SELF SERVICE MACHINE BEING REMOVED
SELF SERVICE MACHINE/EQUIPMENT/FURNITURE BEING RELOCATED
SELF SERVICE MACHINE NEW EQUIPMENT
AREA OF REQUIRED ADJUSTMENT TO (EXSITING/PROPOSED)

SIGNAGE DETAILS



	PUBLIC			
CORPORATE REAL ESTATE	DRAWING PROPOSED EXTERNAL MACHINE DETAILS			
ст 2021 EMERALD	DRAWING No. 21 035 001 23	SCALE AS NOTED @ A3 @ A1		
122 FINCHLEY ROAD PIN GB7747	DRAWN BY / OFFICE CW / DORCHESTER	REVISION _		