1. MESA® OUTDOOR STEEL FLAT PEDESTALS AT 600MM CENTRES, OR EQUAL APPROVED PRODUCTS TO ARCHITECTS SPECIFICATION Q25

2. KINLEY 30mm PERFORATED GALVANISED STEEL SURFACE SUPPORT ROOFTRAY (600x540x28) OR EQUAL APPROVED PRODUCTS. NBS Q25

3. BRACKETS AND BASE PLATE FITTED TO PLANTER WALL AND ROOF TRAY RETROSPECTIVELY AS PER MANUFACTURER'S RECOMMENDATIONS NBS Q37 470A.

4. 100mm RECYCLED POLYSTYRENE CUT TO HEIGHT OF PLANTER WALL AND AROUND BRACKETS, WALL FOR ROOT INSULATION AND PROTECTION FROM ELEMENTS.

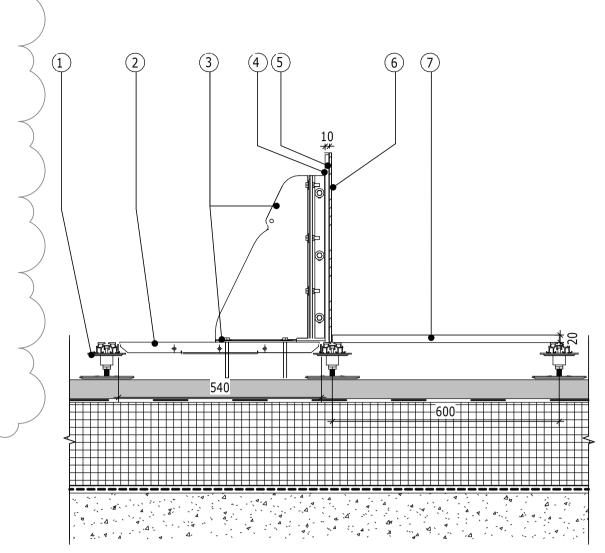
5. WALLS OF PLANTER TREATED WITH LIQUID APPLIED FLEXIBLE WATERPROOFING LAYER. ALL FIXINGS AND JOINTS TO BE SEALED WITH CLEAR, EXTERNALLY RATED SEALANT AS PER MANUFACTURERS RECOMMENDATIONS.

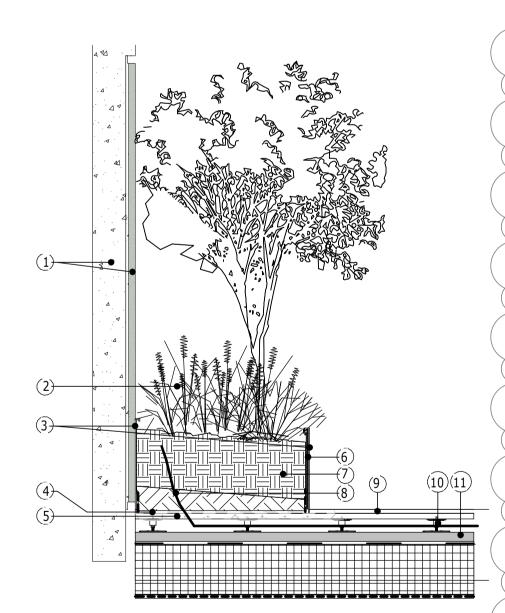
6. KINLEY "PERIMITA" PLANTER, 6mm PREFORMED, POWDER COATED STEEL PLANTER OR EQUAL APPROVED PRODUCTS. COLOUR RAL6011 (GREEN). FIX DOWN TO PLATE USING 4 NO. SUPPPLIED STAINLESS STEEL 4.5mm X 35mm SELF DRILLING SCREWS NBS Q37 470A.

7. WAXMAN CERAMICS ROCKLAND GREY 600X600mm PORCELAIN TILE OR EQUAL APPROVED PRODUCT. STACK BOND, 3mm SPACER TABS. NBS Q25 127A.

DETAIL 1:10

TYPICAL PLANTER INTERFACES





1. STRUCTURAL WALL AND EXTERNAL FACADE, TO ARCHITECTS' SPECIFICATION

2. PLANTING, SEE PLANT SCHEDULE KXC-S4-001-L-RAMXXX-91-0900

3. KINLEY "PERIMITA" PLANTER, 6mm PREFORMED, POWDER COATED STEEL PLANTER OR EQUAL APPROVED PRODUCT, COLOUR RAL9011 (GREEN) NBS Q37 470A. REAR PLANTER EDGE ABUTS EXTERNAL FACADE OF BUILDING.

4. GEOTEXTILE FABRIC, TERRAM 1000 OR APPROVED EQUAL Q31

5. KINLEY PERFORATED GALVANISED STEEL ROOF TRAY OR EQUAL APPROVED PRODUCTS Q25 480C.

6. 20mm RECYCLED POLYSTYRENE CUT TO HEIGHT OF PLANTER WALL AND AROUND BRACKETS, WALL FOR ROOT INSULATION AND PROTECTION FROM ELEMENTS (SOIL TO COVER TOP OF POLYSTYRENE)

7. 300mm DEEP LIGHTWEIGHT TOPSOIL IN POWDER COATED MILD STEEL RAISED PLANTER. BELOW 300mm DEPTH, LIGHTWEIGHT SUBSOIL TO BE INSTALLED NBS Q28.

8. IRRIGATION SYSTEM, TO SPECIALIST DESIGN.

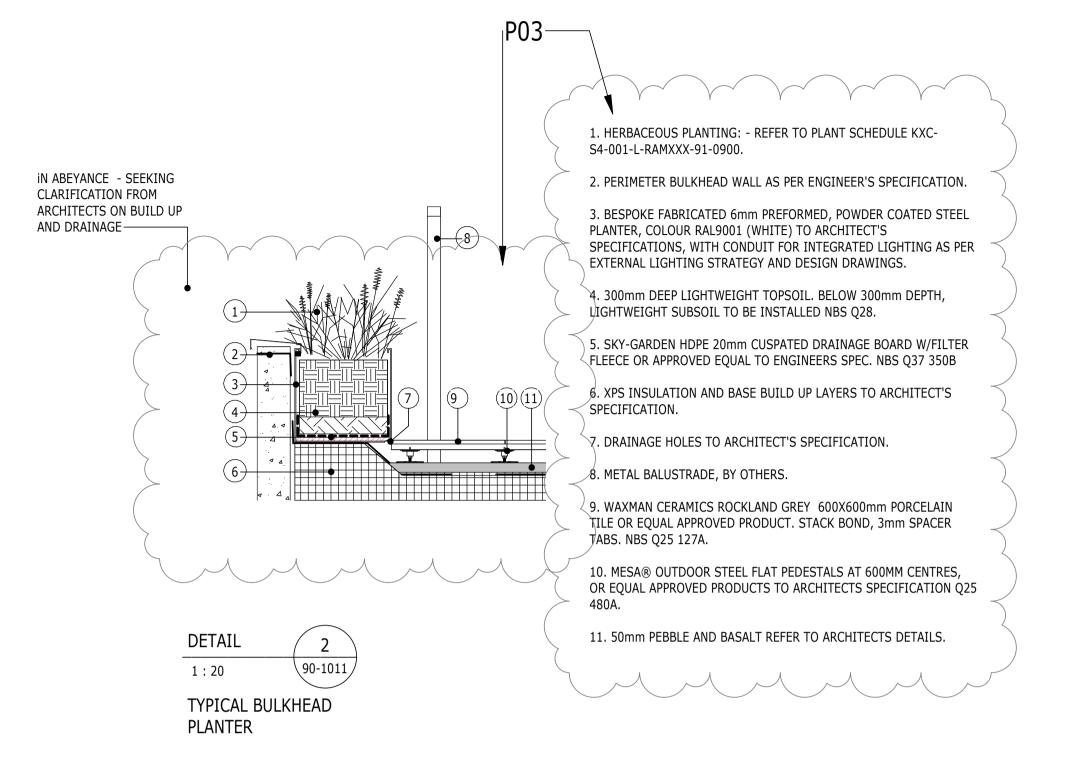
9. WAXMAN CERAMICS ROCKLAND GREY 600X600mm PORCELAIN TILE OR EQUAL APPROVED PRODUCT. STACK BOND, 3mm SPACER TABS. NBS Q25 127A.

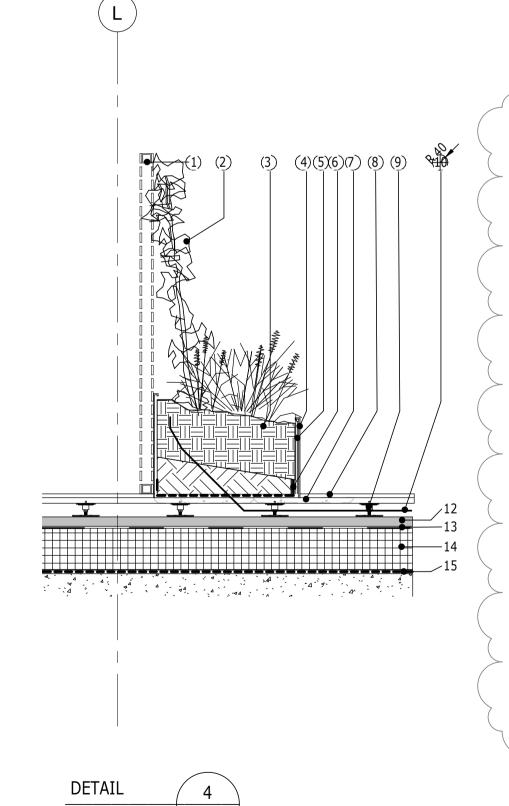
10. MESA® OUTDOOR STEEL FLAT PEDESTALS AT 600MM CENTRES, OR EQUAL APPROVED PRODUCTS TO ARCHITECTS SPECIFICATION Q25 480A.

11. PEBBLE AND BASALT, REFER TO ARCHITECTS DETAILS.

DETAIL **∖90-1093** ⁄ 1:20

EXTERNAL FACADE/ PLANTER INTERFACE





\90-1121

1:20

INTERFACE

PERGOLA/ PLANTER

1. PERGOLA SLATS AND POSTS, BY OTHERS

2. CLIMBING VINES, REFER TO PLANTING SCHEDULE: KXC-S4-001-L-RAMXXX-91-0900. CLIMBER LIGHTLY SECURED TO SUPPORTS WITH WIRE ROPE, TURNBUCKLE AND TENSIONER KIT ATTACHED DIRECTLY ONTO METAL PERGOLA WITH STAINLESS STEEL SCREW EYES AS PER NBS Q31 420.

3. 300mm DEEP LIGHTWEIGHT TOPSOIL IN POWDER COATED MILD STEEL RAISED PLANTER. BELOW 300mm DEPTH, LIGHTWEIGHT SUBSOIL TO BE INSTALLED NBS Q28.

4. KINLEY "PERIMITA" 6mm PREFORMED, POWDER COATED STEEL PLANTER OR EQUAL APPROVED PRODUCT, COLOUR RAL6011 (GREEN) NBS Q37 470A.

5. 20mm RECYCLED POLYSTYRENE CUT TO HEIGHT OF PLANTER WALL AND AROUND BRACKETS, WALL FOR ROOT INSULATION AND PROTECTION FROM ELEMENTS. (SOIL TO COVER TOP OF

6. GEOTEXTILE FABRIC, TERRAM 1000 OR APPROVED EQUAL Q31 385.

7. KINLEY PERFORATED GALVANISED STEEL ROOF TRAY OR EQUAL APPROVED PRODUCT. Q25

8. WAXMAN CERAMICS ROCKLAND GREY 600X600mm PORCELAIN TILE OR EQUAL APPROVED PRODUCT. STACK BOND, 3mm SPACER TABS. NBS Q25 127A.

9. MESA® OUTDOOR STEEL FLAT PEDESTALS AT 600MM CENTRES, OR EQUAL APPROVED

PRODUCTS TO ARCHITECTS SPECIFICATION Q25 480A. 10. IRRIGATION SYSTEM, TO SPECIALIST DESIGN.

480C.

12. PEBBLE AND BASALT REFER TO ARCHITECTS DETAILS.

13. FILTER LAYER REFER TO ARCHITECTS DETAILS

14. VARIABLE THICKNESS XPS INSULATION LAYER REFER TO ARCHITECTS DETAILS

15. WATERPROOFING AND LEVELING SCREED REFER TO ARCHITECTS DETAILS

P03 | STAGE 4 REISSUE WITH COMMENTS INCORPORATED P02 STAGE 4 REISSUE CORRECT DOC REF P01 STAGE 4 ISSUE Rev Description STAGE 4

COPYRIGHT RAMBOLL UK LIMITED. ALL RIGHTS RESERVED. THIS DOCUMENT IS ISSUED FOR THE PARTY WHO COMMISSIONED IT AND FOR THE SPECIFIC PURPOSES CONNECTED WITH THE PROJECT ONLY. IT SHOULD NOT BE RELIED UPON BY ANY OTHER PARTY OR USED FOR ANY OTHER PURPOSE. RAMBOLL ACCEPTS NO RESPONSIBILITY OR LIABILITY WHICH MAY ARISE FROM RELIANCE OR USE OF THIS DOCUMENT OR THE DATA CONTAINED HEREIN BY ANY OTHER PARTY OR FOR ANY OTHER PURPOSE.

1. DO NOT SCALE FROM THIS DRAWING.

AND SPECIFICATIONS.

2. ALL DIMENSIONS ARE IN MILLIMETRES U.N.O.

3. ALL LEVELS ARE IN METRES ABOVE ORDNANCE DATUM

. THIS DRAWING IS TO BE READ IN CONJUNCTION WITH

ALL RELEVANT ARCHITECTS AND ENGINEERS DRAWINGS

KINGS CROSS S4

RAMBOLL

www.ramboll.co.uk

LANDSCAPE DETAILS SHEET 3

| JULY 21 1620006900

KXC-S4-001-L-RAMXXX-90-0503