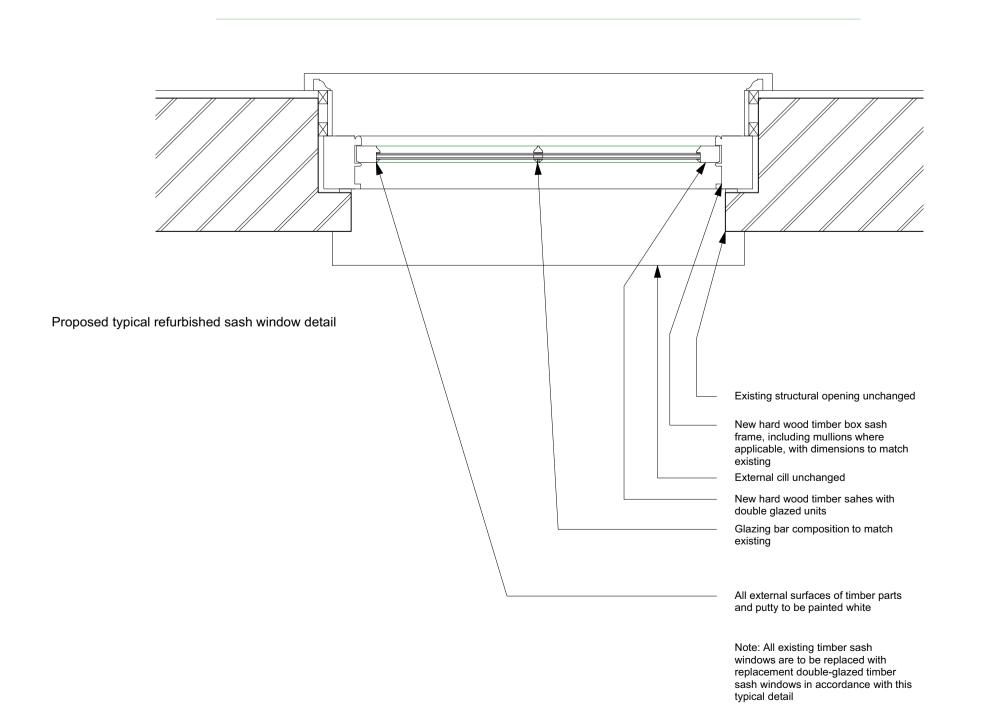
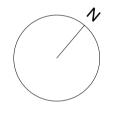


New velux window to flank roof pitch New velux flat glass roof light to existing dormer Enlarged obscure glazed flank windows

Proposed East elevation





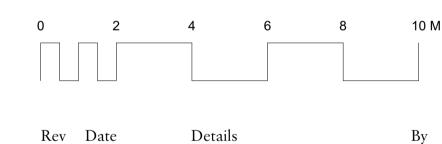


Important note

site dimensions and drawn dimensions.

Brown Architects for clarification

Architects.



Rev Date

Charlton Brown

The Belvedere, 2 Back Lane, Hampstead, London, NW3 1HL

Architecture & Interiors

Telephone +44(0)20 7794 1234 office@charltonbrown.com www.charltonbrown.com

Client	
Sam and Nigel Hikmet	
Project	

19 Heath Drive NW3 7SL

Proposed elevations

Drawing Title

Project Number

20086

Date	Drawn	Checked
11/03/2022	JK	JM
Scale		
1:100		
Issue Status		
Planning		

Drawing Number Revision

AP02

All dimensions and conditions are to be checked on site by the contractor prior to preparing drawings or commencing any work. The contractor is responsible for checking that there is no conflict between

© Copyright - Charlton Brown Architects Ltd

All dimensions in millimetres. Where dimensions are not given, drawings must not be scaled and the matter referred back to Charlton Brown

In the event of any detail or dimensional conflict between Charlton Brown Architects drawings, the matter must be referred back to Charlton