


1


In all photographs ,those on the left are existing and those on the right ,proposed In each case , the white overlay represents the 2nd floor extesnion (red arrows shows height difference proposed which is 60% higher)

The width between 1LC and 112 at this point is 9.7 metres whereas the width further back between 2,3 and 4,5 LC is 14.5 metres




The top photos illustrate the houses as they exist at the moment along King Henry's Road and the impact the proposed 2nd floor extension of 112 King Henry's Rd will have on 1 Lyttelton Close and KHR





View from ground floor window of 1 LC



Side view of 112 KHR iluustrates height of proposed brickwork 'mass' of 2nd floor extension ans 1st floor extension over existing terrace