


Swiss Cottage Library Photographic Schedule

Camden Council

September 2021





Notice

This document and its contents have been prepared and are intended solely as information for Swiss Cottage and use in relation to Client Issue. Atkins Limited assumes no responsibility to any other party in respect of or arising out of or in connection with this document and/or its contents. This document has 12 pages including the cover.

Document history

Document title: Photographic Schedule

Revision	Purpose description	Originated	Checked	Reviewed	Authorised	Date
Rev 1.0	For Planning	JH	RJ	RJ	RJ	30/09/21
Client signoff						

iy

Client	Camden Council
Project	Swiss Cottage LibraryLibrary (Salix Works)
Job number	5206133
Client signature/date	





Contents

1. Photo Schedule - Generic	4
Fig. 1 External west elevation	4
Fig. 2 Window arrangement	4
Fig. 3 Southern curved elevation	4
Fig. 4 Internal atrium	4
Fig. 5 Internal curved lightwell	5
2. Photo Schedule - Roof	6
Fig. 6 General roof arrangement	6
Fig. 7 Roof detail	6
Fig. 8 RSJ' for plant	6
Fig. 9 Parapet heights	6
3. Photo Schedule – Northlights	7
Fig. 10 Roof / north light arrangement	7
Fig. 11 North lights	7
Fig. 12 Roof between north lights	7
Fig. 13 Zinc covering to north lights abutting the roof	7
Fig. 14 Existing upstand detail to north lights	8
Fig. 15 North light opening up works	8
Fig. 16 Curved lightwell	8
Fig. 17 Curved lightwell profile	8
4. Photo Schedule Windows	9
Fig. 18 Ground floor window replacements (external)	9
Fig. 19 Ground floor window replacement (Internal)	9
Fig. 20 First floor window arrangement	9
Fig. 21 First floor window arrangement	9
Fig. 22 Window reveal	10
Fig. 23 Window profile depth	10
5. Photo Schedule – Bookshelf Units	11
Fig. 24 Internal bookcase arrangement	11
Fig. 25 Typical bookcase	11
Fig. 26 Bookcase opened up	11
Fig. 27 Bookcase coming away from wall	11
Fig. 28 Close up of bookcase coming away from wall	12
Fig. 29 Bookcase internal	12
Fig. 30 Bookcase internal and polystyrene insulation	12
Fig. 31 Bookcase internal and concrete detail	12





1. Photo Schedule - Generic




Fig. 1 External west elevation



Fig. 3 Southern curved elevation



Fig. 2 Window arrangement



Fig. 4 Internal atrium







Fig. 5 Internal curved lightwell





2. Photo Schedule - Roof




Fig. 6 General roof arrangement



Fig.8 RSJ' for plant



Fig. 7 Roof detail



Fig. 9 Parapet heights





3. Photo Schedule – Northlights



Fig. 10 Roof / northlight arrangement



Fig. 12 Roof between northlights



Fig. 11 Northlights




Fig. 13 Zinc covering to northlights abutting the roof







Fig. 14 Existing upstand detail to northlights



Fig. 16 Curved lightwell



Fig. 15 Northlight opening up works



Fig. 17 Curved lightwell profile





Photo Schedule Windows 4.



Fig. 18 Ground floor window replacements (external)



Fig. 20 First floor window arrangement



Fig. 19 Ground floor window replacement (Internal)



Fig. 21 First floor window arrangement










Fig. 23 Window profile depth

Fig. 22 Window reveal





5. Photo Schedule – Bookshelf Units



Fig. 24 Internal bookcase arrangement



Fig. 26 Bookcase opened up



Fig. 25 Typical bookcase




Fig. 27 Bookcase coming away from wall







Fig. 28 Close up of bookcase coming away from wall



Fig. 30 Bookcase internal and polystyrene insulation




Fig. 29 Bookcase internal



Fig. 31 Bookcase internal and concrete wall detail



