

BACK ELEVATION B-B' SCALE 1:50

GENERAL NOTES	
1. DO NOT SCALE DRAWING. 2.ALL SETTING OUT, LEVELS AND DI	

IMENSIONS TO BE AGREED 3.THE DIMENSIONS OF ALL MATERIALS MUST BE CHECKED ON 3. THE DIMENSIONS OF ALL MATERIALS MUST BE CHECKE SITE BEFORE BEING LAID OUT. 4. THIS DRAWING MUST BE READ WITH THE RELEVANT SPECIFICATION CLAUSES AND DETAIL DRAWINGS. 5. ORDER OF CONSTRUCTION AND SETTING OUT TO BE AGREED ON SITE.

HEALTH AND SAFETY INFORMATION REFER TO HEALTH AND SAFETY FILE.

Rev	Description	Date
00 First Issue		30.08.19
01 Stage 3 Issue for Tender		11.09.19
02 Stage 3 Issue for Tender		23.09.19
03 Stage 3 Issue for Tender		07.11.19

CLIENT **British Land** 45 Seymour Street, London W1H 7LX Telephone: 020 7486 4466 Fax: 020 7935 5552 E-Mail info@britishland.com

TOWNSHEND LANDSCAPEARCHITECTS

CONSULTANT

Northumberland House 303-306 High Holborn | London WC1V 7JZ E-mail: tla@townshendla.com Telephone: 020 7729 9333

PROJECT
REGENTS PLACE - PHASE 2

BENCH TYPE 14B VIEW

NOT TO SCALE

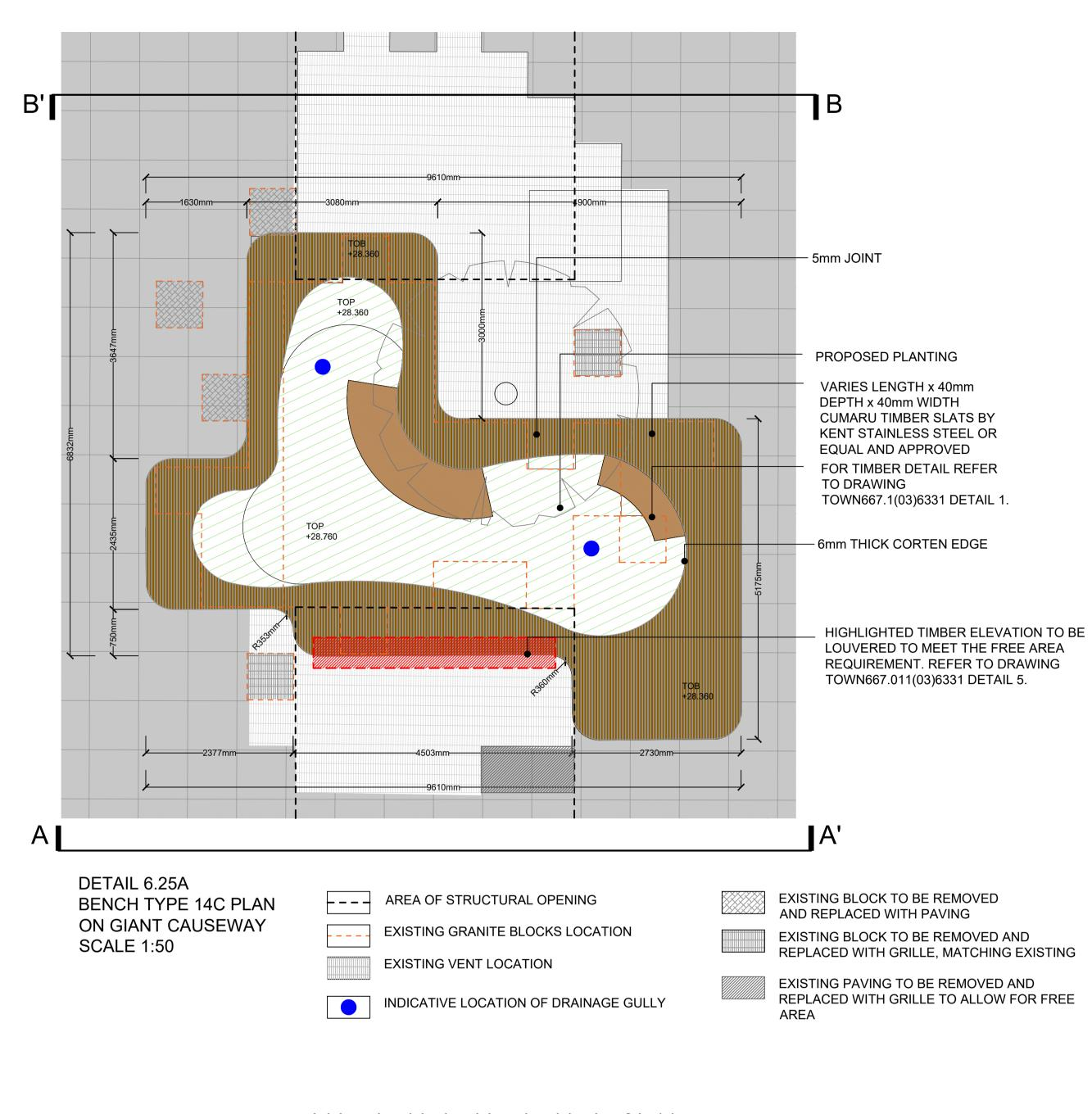
PROJECT NUMBER	DATE
667.01	AUG 2019


2019/5154/P Condition 3 Discharge

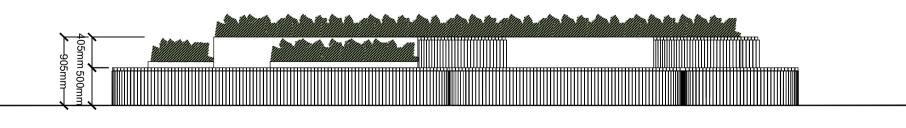
DRAWING NUMBER

TITLE	SCALE (@ A1)	DRAWN BY GM
Detail 3.24 Bench Type 14B	1:10	CHECKED BY SP

		•







BACK ELEVATION B-B' SCALE 1:50

DO NOT SCALE DRAWING. ALL SETTING OUT. LEVELS AND DIMENSIONS TO BE AGREED	
N SITE.	
THE DIMENSIONS OF ALL MATERIALS MUST BE CHECKED ON ITE BEFORE BEING LAID OUT.	
THIS DRAWING MUST BE READ WITH THE RELEVANT PECIFICATION CLAUSES AND DETAIL DRAWINGS.	
ORDER OF CONSTRUCTION AND SETTING OUT TO BE	
GREED ON SITE.	
HEALTH AND SAFETY INFORMATION	

GENERAL NOTES

REFER TO HEALTH AND SAFETY FILE.

Rev	Description	Date
00 First Issue		23.08.19
01 Stage 3 Issue for Tender		11.09.19
02 Stage 3 Issue for Tender		23.09.19
03 Stage 3 Issue for Tender		07.11.19

9	CLIENT
	-
9	British Land
9	45 Seymour Street, London W1H 7LX Telephone: 020 7486 4466 Fax: 020 7935 5552
9	E-Mail info@britishland.com

CONSULTANT TOWNSHEND LANDSCAPEARCHITECTS

Northumberland House 303-306 High Holborn | London WC1V 7JZ E-mail: tla@townshendla.com Telephone: 020 7729 9333

PROJECT
REGENTS PLACE - PHASE 2

REGENTS PLACE - PHASE 2
REGENTS PLACE - PHASE Z

BENCH TYPE 14C VIEW

NOT TO SCALE


ROJECT NUMBER	DATE
67.01	ALIG 2010

DATE	
AUG 2019	2

2019/5154/P Condition 3 Discharge

TITLE	SCALE (@ A1)	DRAWN BY FL
Detail 3.25 Bench Type 14C	1:10	CHECKED BY SP

FL	DRAWING NUMBER
Y SP	TOWN667.01(03)6325





BENCH TYPE 14D VIEW NOT TO SCALE

1. DO NOT SCALE DRAWING.
2. ALL SETTING OUT, LEVELS AND DIMENSIONS TO BE AGREED ON SITE.
3. THE DIMENSIONS OF ALL MATERIALS MUST BE CHECKED ON SITE BEFORE BEING LAID OUT.
4. THIS DRAWING MUST BE READ WITH THE RELEVANT SPECIFICATION CLAUSES AND DETAIL DRAWINGS.
5. ORDER OF CONSTRUCTION AND SETTING OUT TO BE AGREED ON SITE.

HEALTH AND SAFETY INFORMATION
REFER TO HEALTH AND SAFETY FILE.

Rev	Description	Date	CLIENT
00 First Issue		23.08.19	CLILINI
01 Stage 3 Issue for Tend	der	11.09.19	Britis
02 Stage 3 Issue for Tend	der	07.11.19	45 Seymo Telephon E-Mail inf
			-

British Land
45 Seymour Street, London W1H 7LX Telephone: 020 7486 4466 Fax: 020 7935 5552
E-Mail info@britishland.com

TOWNSHEND NO LANDSCAPEARCHITECTS

Northumberland House 303-306 High Holborn London WC1V 7JZ
E-mail: tla@townshendla.com
Telephone: 020 7729 9333

CONSULTANT

PROJECT	
REGENTS PLACE - PHASE 2	

ROJECT NUMBER	DA
867.01	

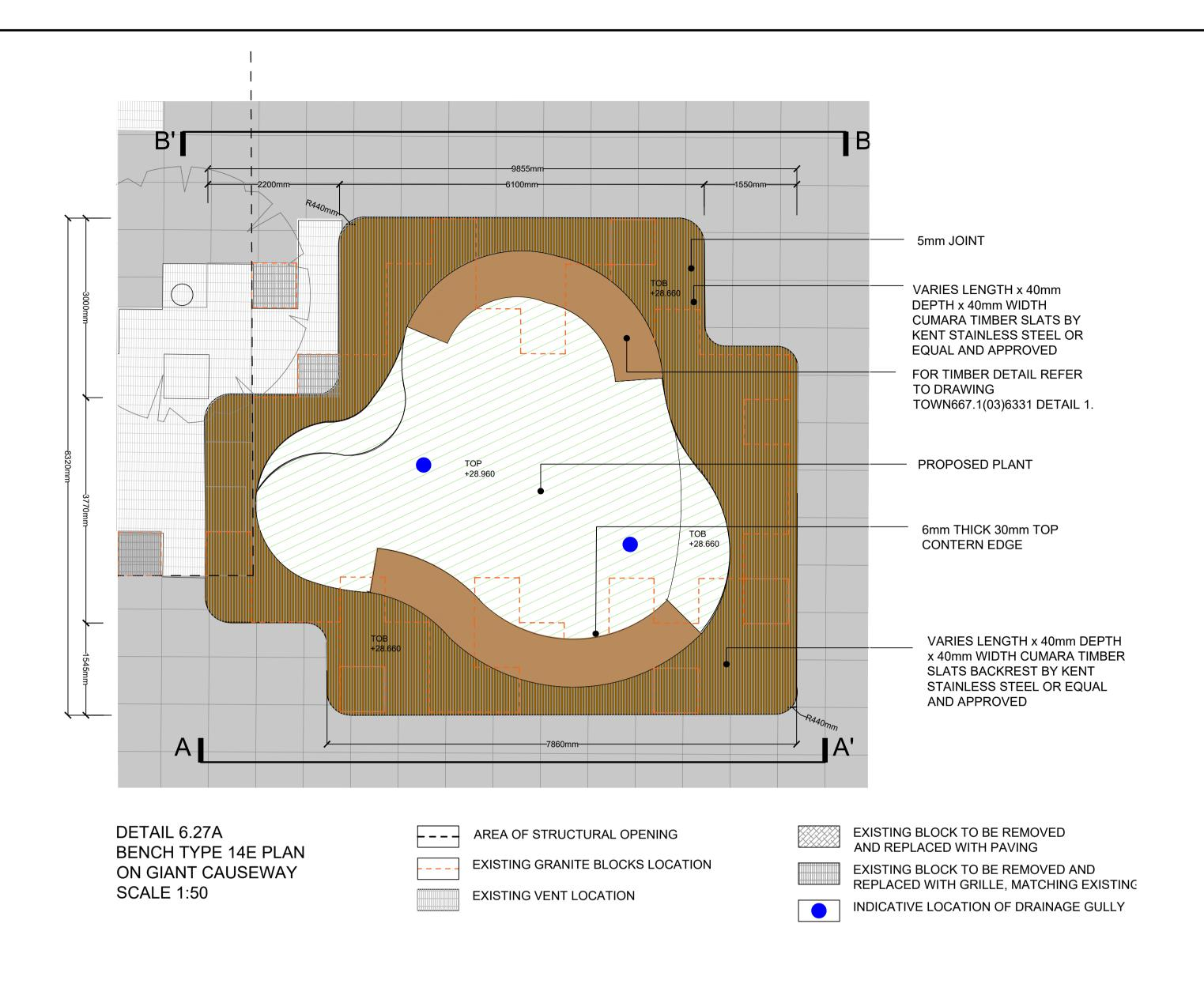
AUG 2019


2019/5154/P Condition 3 Discharge


REV

TITLE	SCALE (@ A1)	DRAWN BY FL
Detail 3.26 Bench Type 14D	1:10	CHECKED BY SP

DRAWING NUMBER







BACK ELEVATION B-B' SCALE 1:50

CENEDAL NOTES
GENERAL NOTES

1. DO NOT SCALE DRAWING. 2.ALL SETTING OUT, LEVELS AND DIMENSIONS TO BE AGREED ON SITE. 3.THE DIMENSIONS OF ALL MATERIALS MUST BE CHECKED ON 3. THE DIMENSIONS OF ALL MATERIALS MUST BE CHECKE SITE BEFORE BEING LAID OUT. 4.THIS DRAWING MUST BE READ WITH THE RELEVANT SPECIFICATION CLAUSES AND DETAIL DRAWINGS. 5.ORDER OF CONSTRUCTION AND SETTING OUT TO BE AGREED ON SITE.

HEALTH AND SAFETY INFORMATION

REFER TO HEALTH AND SAFETY FILE.

Rev	Description	Date
00 First Issue		30.08.19
01 Stage 3 Issue for Te	nder	11.09.19
02 Stage 3 Issue for Te	nder	07.11.19

CLIENT **British Land**

TOWNSHEND LANDSCAPEARCHITECTS 45 Seymour Street, London W1H 7LX Telephone: 020 7486 4466 Fax: 020 7935 5552 E-Mail info@britishland.com

CONSULTANT

Northumberland House 303-306 High Holborn | London WC1V 7JZ E-mail: tla@townshendla.com Telephone: 020 7729 9333

	PROJECT
•	REGENTS PLACE - PHASE 2

PROJECT NUMBER	
667.01	

PLANT TYPE 14E VIEW

NOT TO SCALE

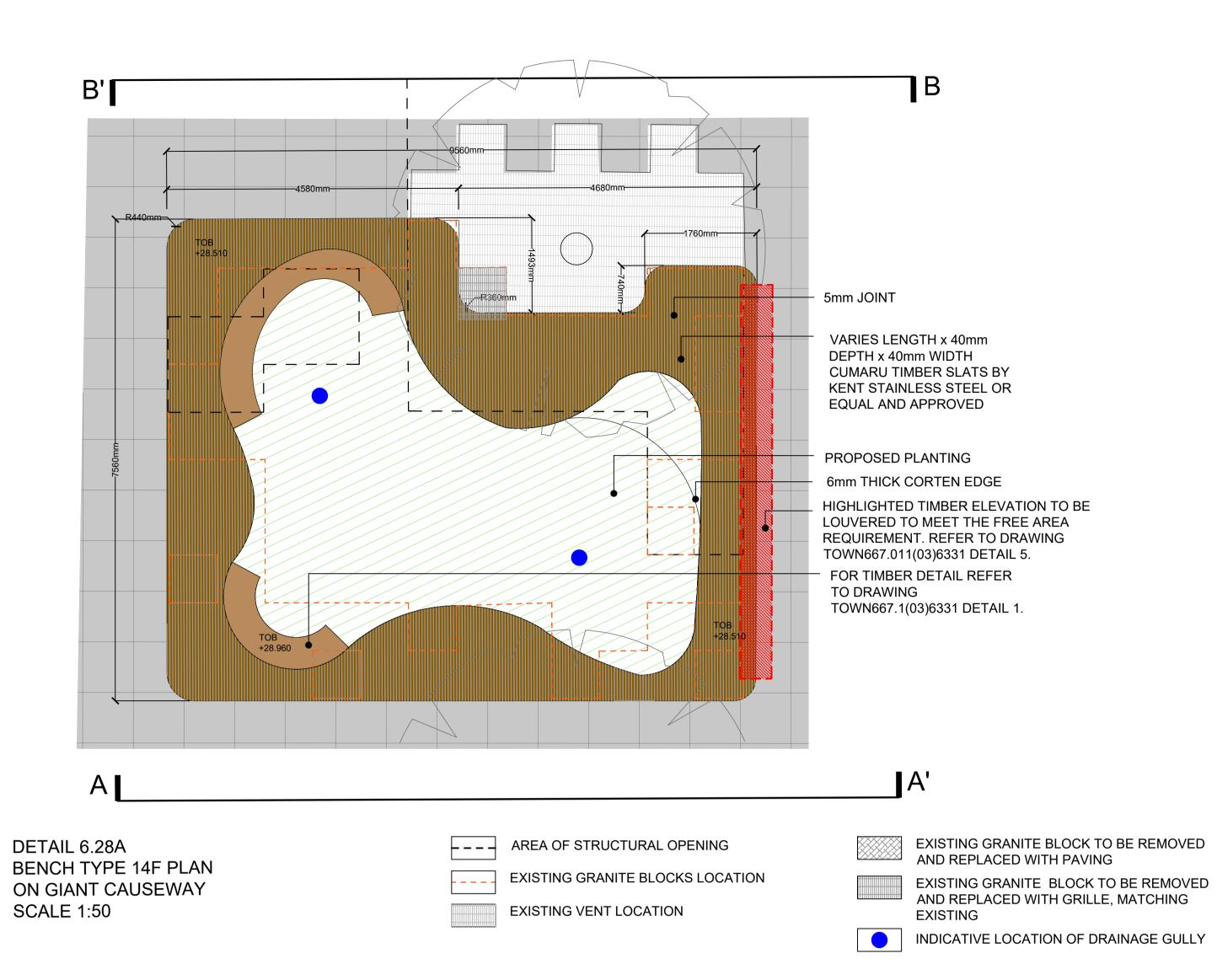
AUG 2019

2019/5154/P Condition 3 Discharge


DRAWN BY GM SCALE (@ A1) CHECKED BY SP 1:10 Detail 3.27 Bench Type 14E

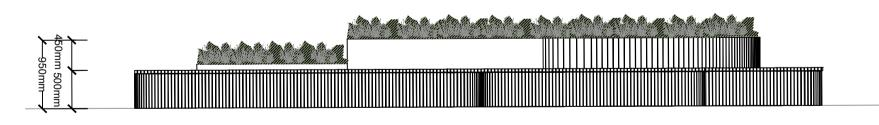
DRAWING NUMBER

TOWN667.01(03)6327









BACK ELEVATION B-B' SCALE 1:50

GENERAL NOTES
1. DO NOT SCALE DRAWING.
2.ALL SETTING OUT, LEVELS AND DIMENSIONS TO BE AGREED
ON SITE.
3.THE DIMENSIONS OF ALL MATERIALS MUST BE CHECKED ON
SITE BEFORE BEING LAID OUT.
4.THIS DRAWING MUST BE READ WITH THE RELEVANT
SPECIFICATION CLAUSES AND DETAIL DRAWINGS.
5.ORDER OF CONSTRUCTION AND SETTING OUT TO BE
AGREED ON SITE.

O NOT SCALE DRAWING. LL SETTING OUT, LEVELS AND DIMENSIONS TO BE AGREED SITE. HE DIMENSIONS OF ALL MATERIALS MUST BE CHECKED ON E BEFORE BEING LAID OUT. HIS DRAWING MUST BE READ WITH THE RELEVANT ECIFICATION CLAUSES AND DETAIL DRAWINGS. RDER OF CONSTRUCTION AND SETTING OUT TO BE REED ON SITE.
EALTH AND SAFETY INFORMATION
FER TO HEALTH AND SAFETY FILE.

Rev	Description	Date
00 First Issue		23.08.19
01 Stage 3 Issue for Tender		11.09.19
02 Stage 3 Issue for Tender		07.11.19

CLIENT **British Land** 45 Seymour Street, London W1H 7LX Telephone: 020 7486 4466 Fax: 020 7935 5552 E-Mail info@britishland.com

TOWNSHEND LANDSCAPEARCHITECTS

CONSULTANT

Northumberland House 303-306 High Holborn | London WC1V 7JZ E-mail: tla@townshendla.com Telephone: 020 7729 9333

PROJECT	
REGENTS PLACE - PHASE 2	

PROJECT NUMBER	
667.01	

AUG 2019

2019/5154/P Condition 3 Discharge

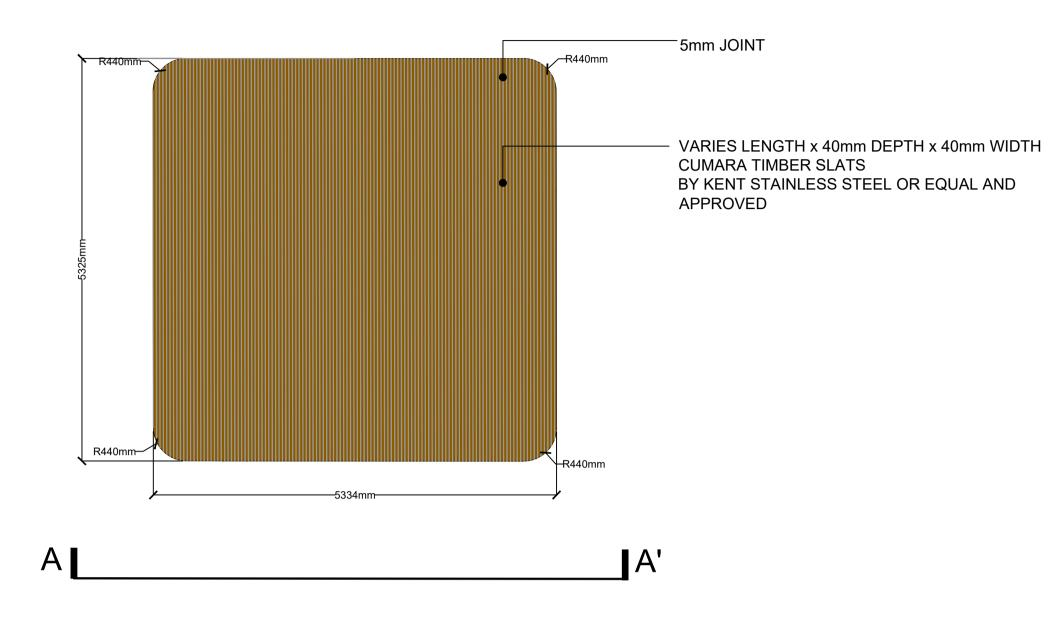
Detail 3.26 Bench Type 14F

SCALE (@ A1) 1:10


DRAWN BY FL CHECKED BY SP

DRAWING NUMBER

TOWN667.01(03)6328



DETAIL 6.29A BENCH TYPE 14G PLAN ON GIANT CAUSEWAY SCALE 1:50



FRONT ELEVATION A-A' SCALE 1:20

GENERAL NOTES
1. DO NOT SCALE DRAWING.
2.ALL SETTING OUT, LEVELS AND DIMENSIONS TO BE AGREED
ON SITE.
3.THE DIMENSIONS OF ALL MATERIALS MUST BE CHECKED ON
SITE BEFORE BEING LAID OUT.
4.THIS DRAWING MUST BE READ WITH THE RELEVANT
SPECIFICATION CLAUSES AND DETAIL DRAWINGS.
5.ORDER OF CONSTRUCTION AND SETTING OUT TO BE
ACREED ON SITE

HEALTH AND SAFETY INFORMATION	
DEEED TO HEALTH AND SAFETY FILE	

Rev	Description	Date
00 First Issue		23.08.19
01 Stage 3		08.11.19

CLIENT British Land 45 Seymour Street, London W1H 7LX
Telephone: 020 7486 4466 Fax: 020 7935 5552
E-Mail info@britishland.com CONSULTANT TOWNSHEND LANDSCAPEARCHITECTS

Northumberland House 303-306 High Holborn | London WC1V 7JZ E-mail: tla@townshendla.com Telephone: 020 7729 9333

PROJECT	
REGENTS PLACE - PHAS	SE 2

PROJECT NUMBER

BENCH TYPE 14G VIEW

NOT TO SCALE

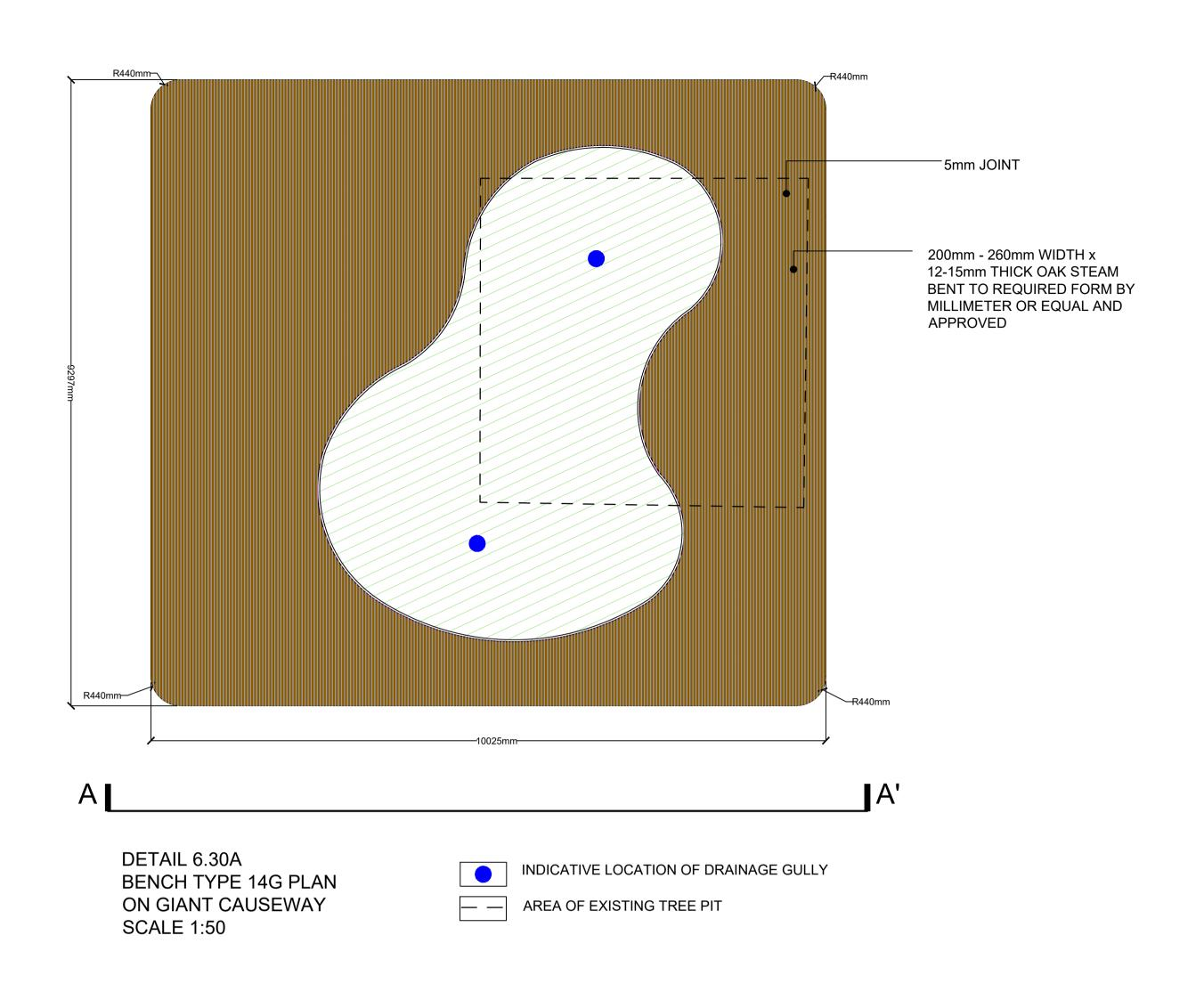
DATE AUG 2019

2019/5154/P Condition 3 Discharge

SCALE (@ A1) DRAWN BY FL CHECKED BY SP Detail 3.28 Bench Type 14G 1:10

DRAWING NUMBER

TOWN667.01(03)6329





BENCH TYPE 14H VIEW NOT TO SCALE



FRONT ELEVATION A-A' SCALE 1:50

GENERAL NOTES

1. DO NOT SCALE DRAWING.
2.ALL SETTING OUT, LEVELS AND DIMENSIONS TO BE AGREED ON SITE.
3.THE DIMENSIONS OF ALL MATERIALS MUST BE CHECKED ON SITE BEFORE BEING LAID OUT.
4.THIS DRAWING MUST BE READ WITH THE RELEVANT SPECIFICATION CLAUSES AND DETAIL DRAWINGS.
5.ORDER OF CONSTRUCTION AND SETTING OUT TO BE

GREED ON SITE.
HEALTH AND SAFETY INFORMATION
EFER TO HEALTH AND SAFETY FILE.

Rev	Description	Date
00 First Issue		23.08.19
01 Stage 3 Issue for Tender		11.09.19
02 Stage 3		11.09.19
	_	

British Land 45 Seymour Street, London W1H 7LX Telephone: 020 7486 4466 Fax: 020 7935 5552 E-Mail info@britishland.com

CLIENT

CONSULTANT TOWNSHEND LANDSCAPEARCHITECTS

Northumberland House 303-306 High Holborn | London WC1V 7JZ E-mail: tla@townshendla.com Telephone: 020 7729 9333

PROJECT			
REGENTS PLACE - PHASE 2			

PROJECT NUMBER	DAT
667.01	AUC

UG 2019

CHECKED BY SP

2019/5154/P Condition 3 Discharge

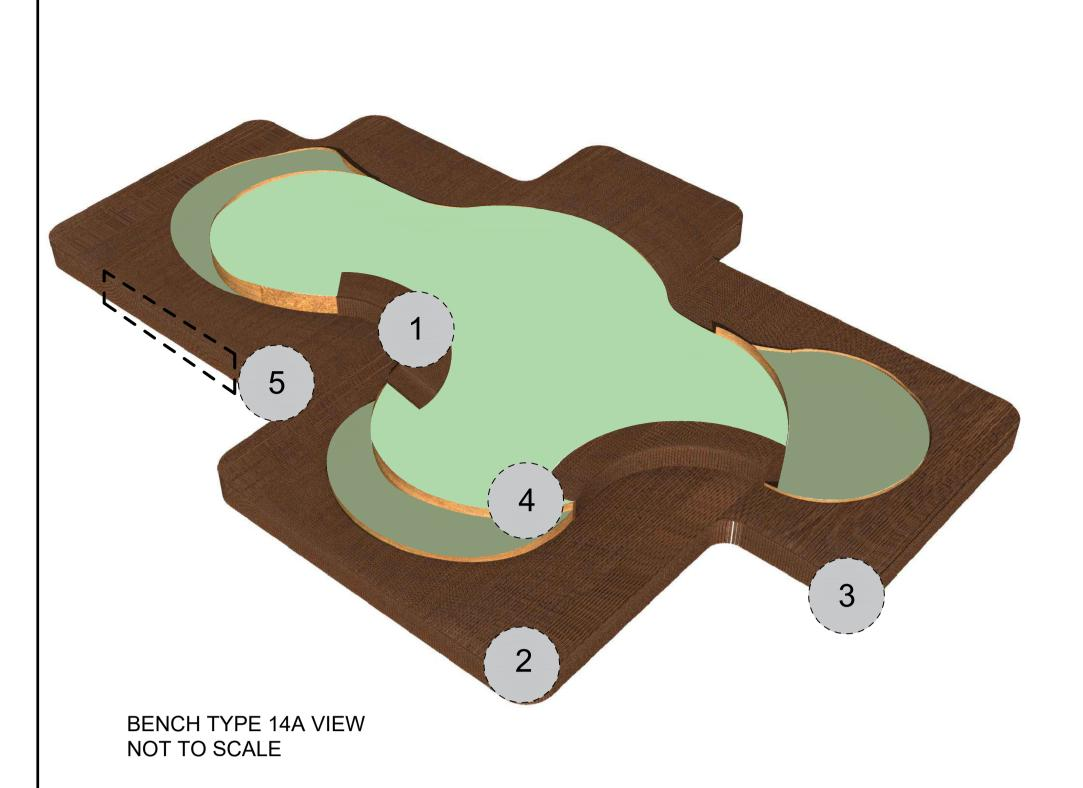
Detail 3.28 Bench Type 14H

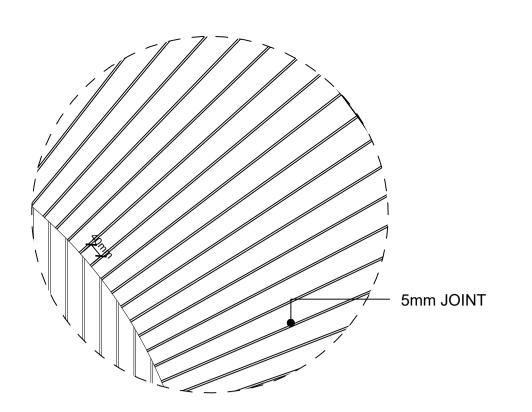
SCALE (@ A1)

1:10

DRAWN BY FL DRAWING NUMBER

TOWN667.01(03)6330

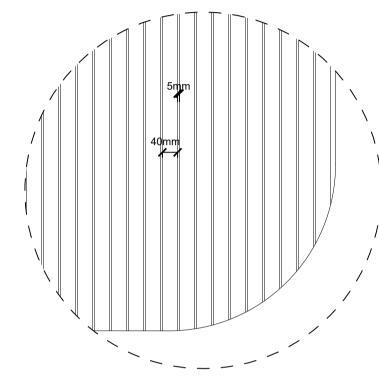




85mm 40mm

FREE AREA PER LINEAR METER = 0.18m2


ZOOM IN DETAIL NO.1 SCALE 1:10



ZOOM IN DETAIL NO.5

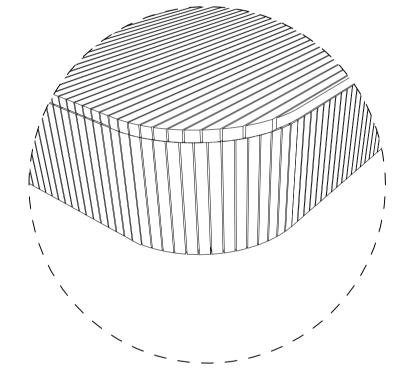
LOUVRE DETAIL

SCALE 1:5

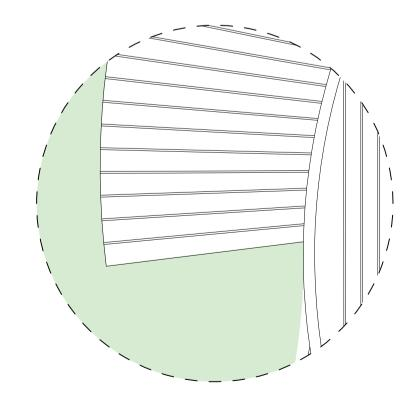


ZOOM IN DETAIL NO.5
TYPICAL LOUVRE DETAIL


ZOOM IN DETAIL NO.2 SCALE 1:10



ZOOM IN DETAIL NO. 3 SCALE 1:10



ZOOM IN DETAIL NO. 4 SCALE 1:10



GENERAL NOTES

1. DO NOT SCALE DRAWING.
2. ALL SETTING OUT, LEVELS AND DIMENSIONS TO BE AGREED ON SITE.
3. THE DIMENSIONS OF ALL MATERIALS MUST BE CHECKED ON SITE BEFORE BEING LAID OUT.
4. THIS DRAWING MUST BE READ WITH THE RELEVANT SPECIFICATION CLAUSES AND DETAIL DRAWINGS.
5. ORDER OF CONSTRUCTION AND SETTING OUT TO BE AGREED ON SITE.

BENCH TYPE 14A VIEW

NOT TO SCALE

HEALTH AND SAFETY INFORMATION
REFER TO HEALTH AND SAFETY FILE.

Rev	Description	Date	
00 First Issue		20.09.19	-
01 Stage 3 Issue		08.11.19	E
			-
			E
			í

CLIENT

British Land

45 Seymour Street, London W1H 7LX
Telephone: 020 7486 4466 Fax: 020 7935 5552
E-Mail info@britishland.com

and CONSULTANT

TOWNSHEND LANDSCAPEARCHITECTS

Northumberland House 303-306 High Holborn | London WC1V 7JZ E-mail: tla@townshendla.com Telephone: 020 7729 9333

SECTIO	N B-E
SCALE	1:10


REGENTS PLACE - PHASE 2

PROJECT NUMBER
667.01

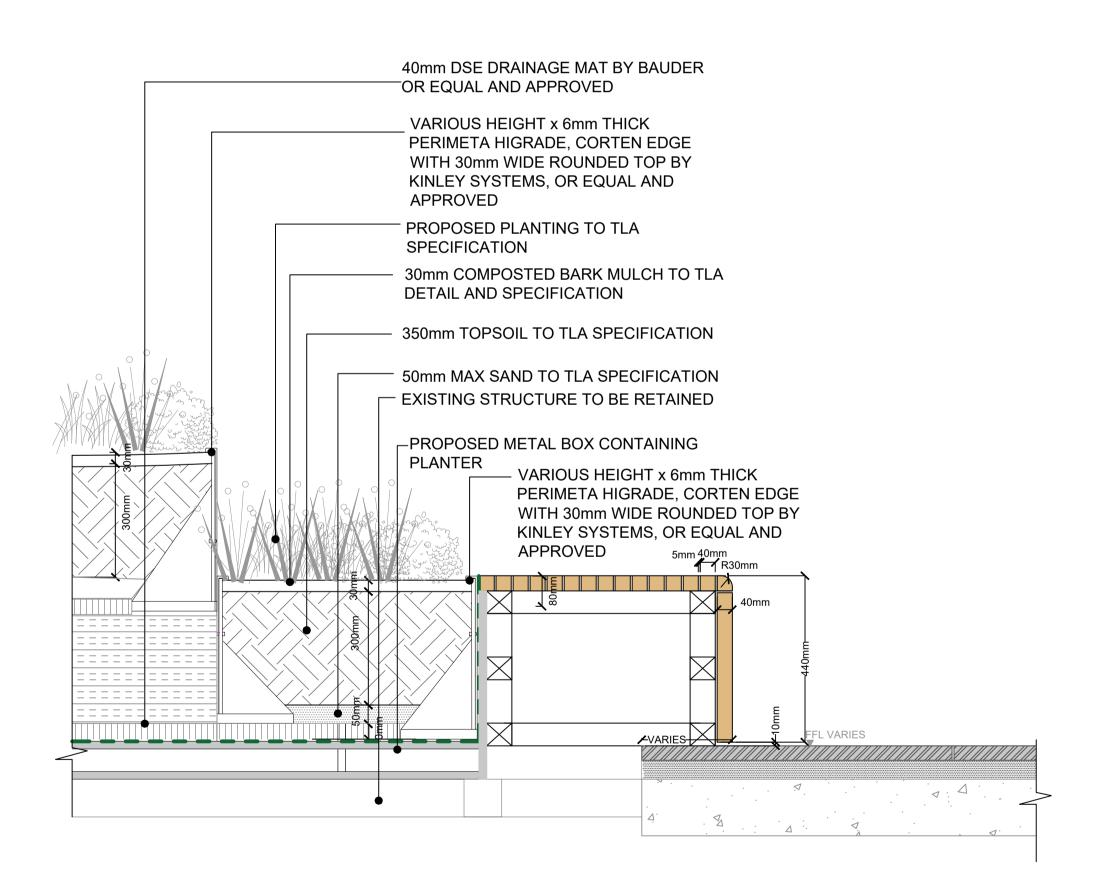
AUG 2019

2019/5154/P Condition 3 Discharge

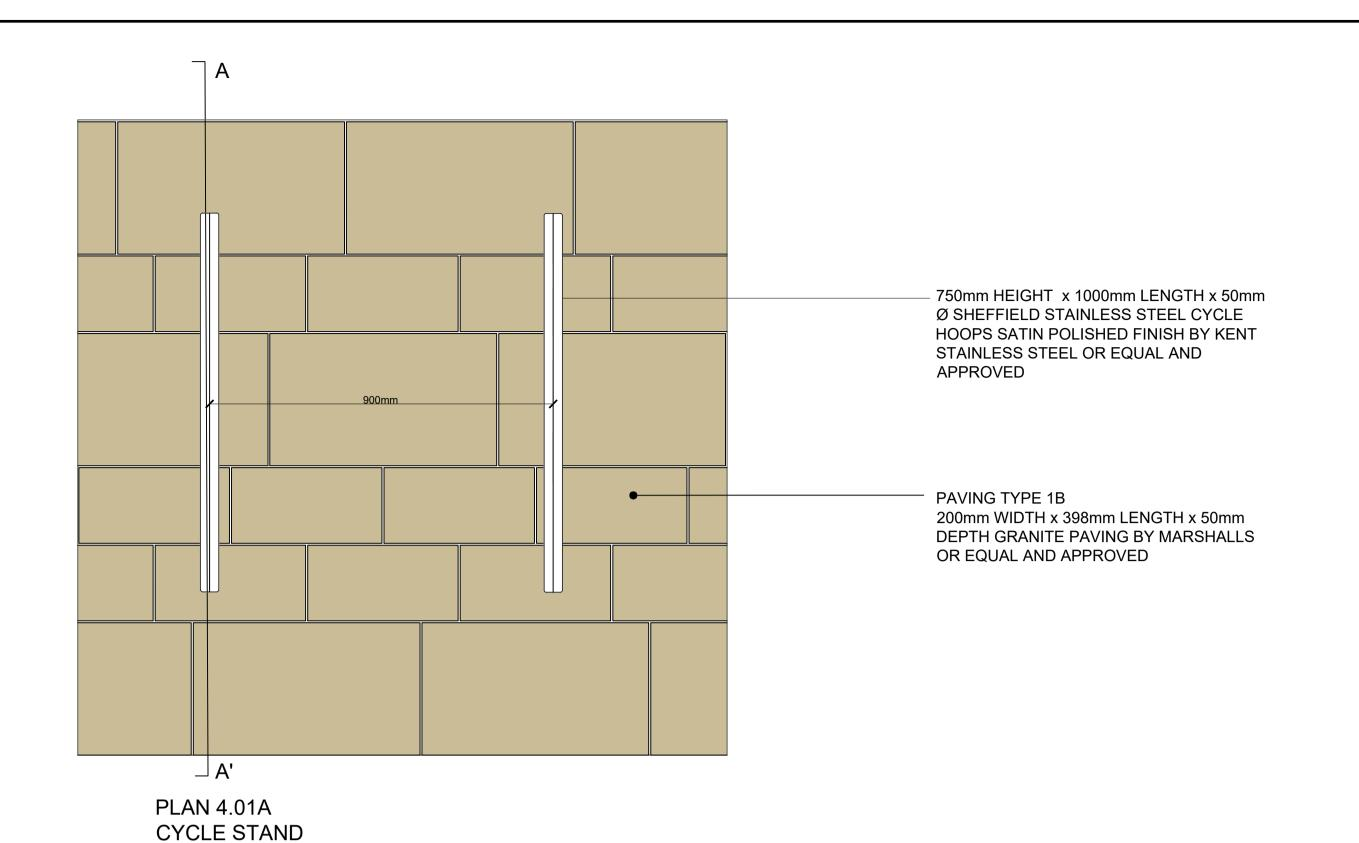
TITLESCALE (@ A1)DRAWN BYFLDetail 3.31 Bench Type 14 Typical Details1:10CHECKED BYSP

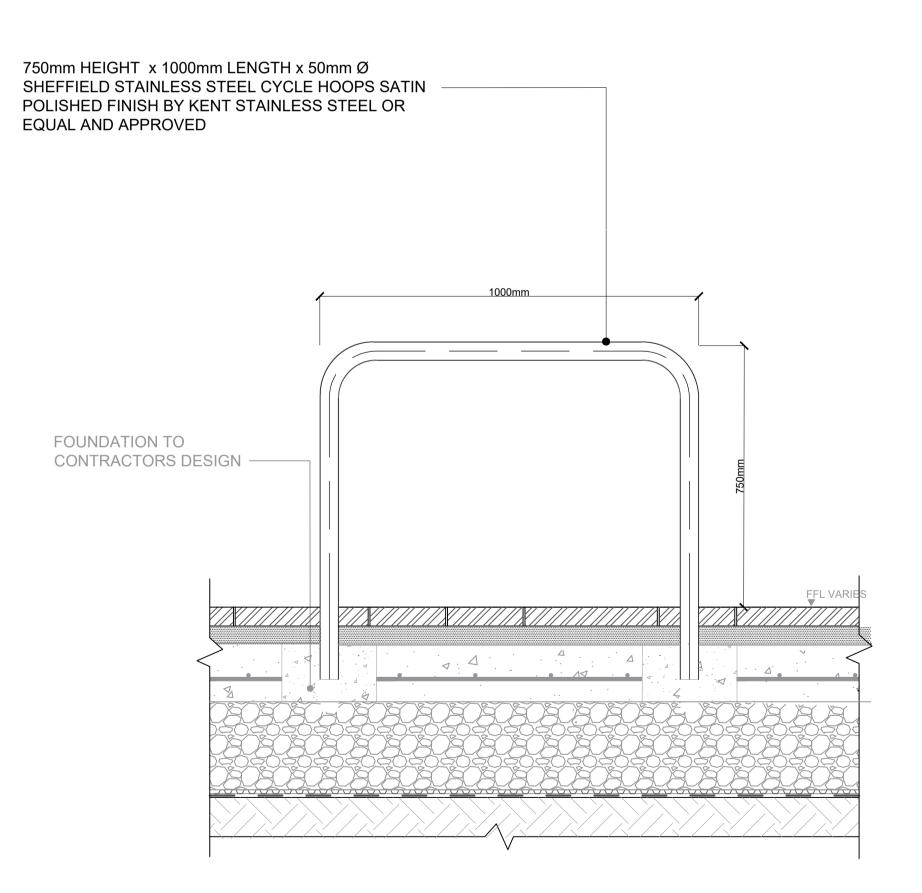


SCALE 1:20



			_						
GENERAL NOTES	Rev Description	Date 08.11.19	CLIENT	CONSULTANT	PROJECT	PROJECT NUMBER	DATE		
1. DO NOT SCALE DRAWING. 2.ALL SETTING OUT, LEVELS AND DIMENSIONS TO BE AGREED ON SITE. 3.THE DIMENSIONS OF ALL MATERIALS MUST BE CHECKED ON SITE BEFORE BEING LAID OUT. 4.THIS DRAWING MUST BE READ WITH THE RELEVANT	00 First Issue	08.11.19	British Land 45 Seymour Street, London W1H 7LX Telephone: 020 7486 4466 Fax: 020 7935 5552 E-Mail info@britishland.com	TOWNSHEND LANDSCAPEARCHITECTS	REGENTS PLACE - PHASE 2	667.01	NOV 2019	2019/5154/P Condition 3 Dis	charge
SPECIFICATION CLAUSES AND DETAIL DRAWINGS. 5.ORDER OF CONSTRUCTION AND SETTING OUT TO BE AGREED ON SITE.				Northumberland House 303-306 High Holborn London WC1V 7JZ	TITLE	SCALE (@ A1)	DRAWN BY FL	DRAWING NUMBER	REV
HEALTH AND SAFETY INFORMATION REFER TO HEALTH AND SAFETY FILE.				E-mail: tla@townshendla.com Telephone: 020 7729 9333	Detail 3.32 Bench Type 14 Typical Details	1:10	CHECKED BY SP	TOWN667.01(03)6332	00





OSNABURGH STREET

SCALE 1:10

SECTION A-A' **SCALE 1:10**

750mm HEIGHT x 1000mm LENGTH x 50mm Ø SHEFFIELD STAINLESS STEEL CYCLE HOOPS SATIN POLISHED FINISH BY KENT STAINLESS STEEL OR **EQUAL AND APPROVED** FOUNDATION TO CONTRACTORS DESIGN FFL VARIES

> SECTION B-B' SCALE 1:10

JB'

PLAN 4.01B

SCALE 1:10

CYCLE STAND

ON EXISTING PAVING

GENERAL NOTES 00 First Issue 1. DO NOT SCALE DRAWING. 2.ALL SETTING OUT, LEVELS AND DIMENSIONS TO BE AGREED 01 Stage 3 Issue for Tender 3.THE DIMENSIONS OF ALL MATERIALS MUST BE CHECKED ON 02 Stage 3 3. THE DIMENSIONS OF ALL MATERIALS MUST BE CHECKE SITE BEFORE BEING LAID OUT. 4.THIS DRAWING MUST BE READ WITH THE RELEVANT SPECIFICATION CLAUSES AND DETAIL DRAWINGS. 5.ORDER OF CONSTRUCTION AND SETTING OUT TO BE AGREED ON SITE.

Description Date 23.08.19 11.09.19 08.11.19

British Land 45 Seymour Street, London W1H 7LX Telephone: 020 7486 4466 Fax: 020 7935 5552 E-Mail info@britishland.com

CLIENT

CONSULTANT TOWNSHEND LANDSCAPEARCHITECTS

Northumberland House 303-306 High Holborn | London WC1V 7JZ E-mail: tla@townshendla.com Telephone: 020 7729 9333

PROJECT REGENTS PLACE - PHASE 2

PROJECT NUMBER 667.01

DATE AUG 2019

Detail 4.01 Cycle Stand Details

SCALE (@ A1) 1:10

DRAWN BY GM CHECKED BY SP

2019/5154/P Condition 3 Discharge

DRAWING NUMBER TOWN667.01(03)6401

750mm HEIGHT x 1000mm LENGTH x 50mm Ø SHEFFIELD STAINLESS STEEL CYCLE

HOOPS SATIN POLISHED FINISH BY KENT

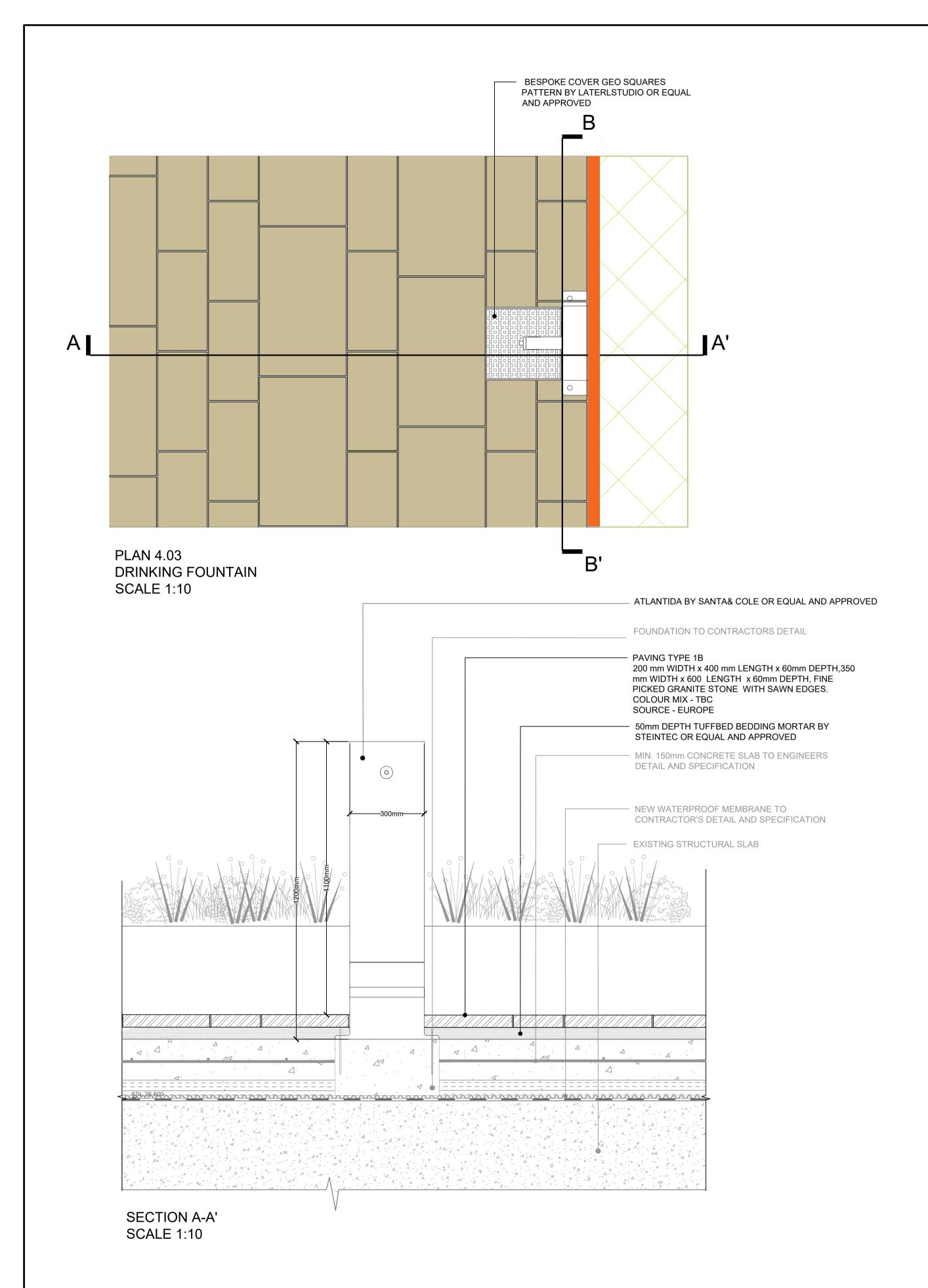
STAINLESS STEEL OR EQUAL AND

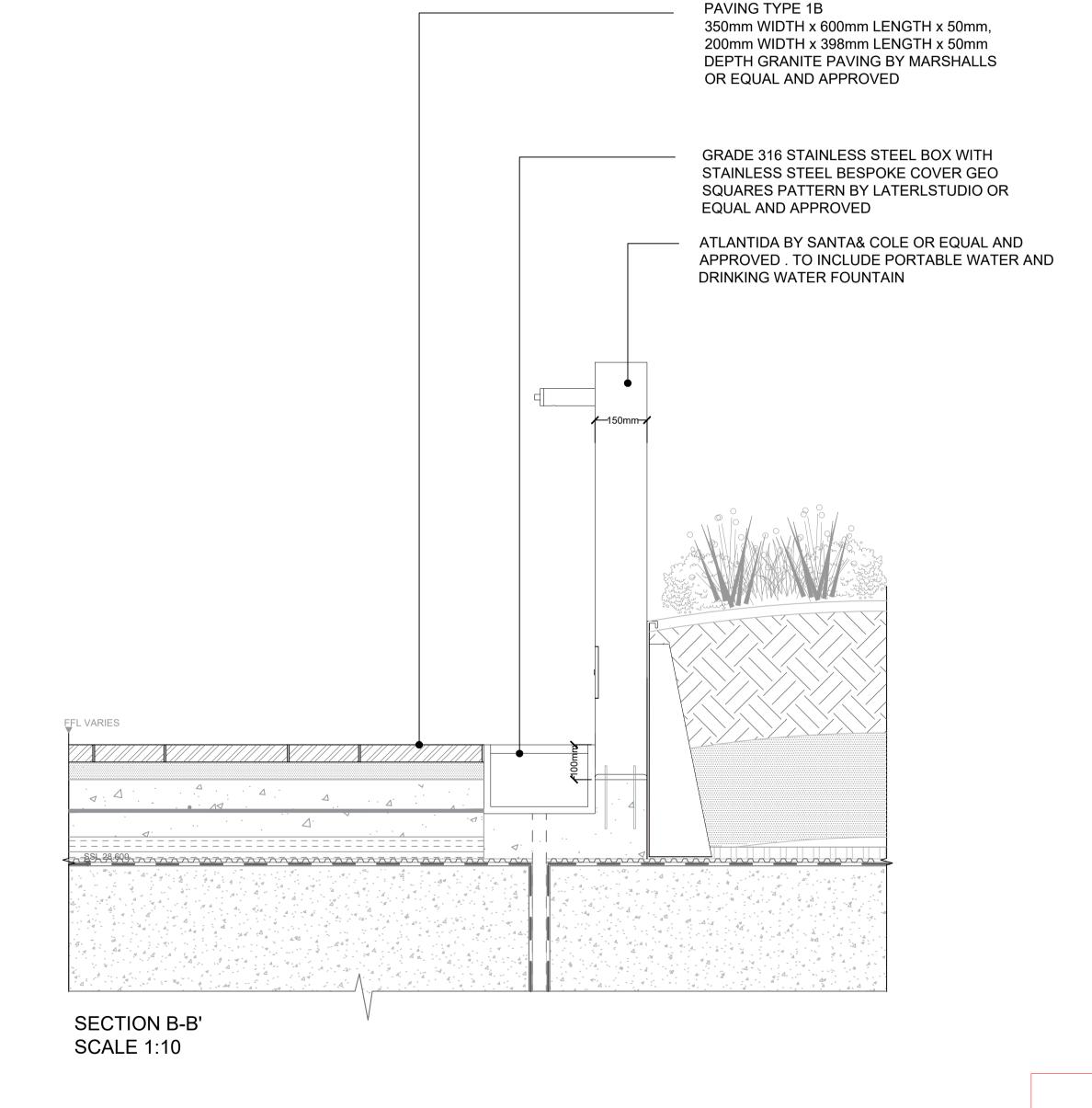
APPROVED

EXISTING PAVING

HEALTH AND SAFETY INFORMATION

REFER TO HEALTH AND SAFETY FILE.





GENERAL NOTES 1. DO NOT SCALE DRAWING. 2.ALL SETTING OUT, LEVELS AND DIMENSIONS TO BE AGREED ON SITE. 3.THE DIMENSIONS OF ALL MATERIALS MUST BE CHECKED ON SITE BEFORE BEING LAID OUT. 4.THIS DRAWING MUST BE READ WITH THE RELEVANT SPECIFICATION CLAUSES AND DETAIL DRAWINGS.
5.ORDER OF CONSTRUCTION AND SETTING OUT TO BE AGREED ON SITE.

HEALTH AND SAFETY INFORMATION

REFER TO HEALTH AND SAFETY FILE.

Rev	Description	Date
00 First Issue		23.08.19
01 Stage 3 Issue for Tender		11.09.19
02 Stage 3		08.11.19

British Land 45 Seymour Street, London W1H 7LX Telephone: 020 7486 4466 Fax: 020 7935 5552 E-Mail info@britishland.com

CLIENT

CONSULTANT TOWNSHEND LANDSCAPEARCHITECTS

Northumberland House 303-306 High Holborn | London WC1V 7JZ

E-mail: tla@townshendla.com **Telephone:** 020 7729 9333

•	REGENTS PLACE - PHASE 2

PROJECT

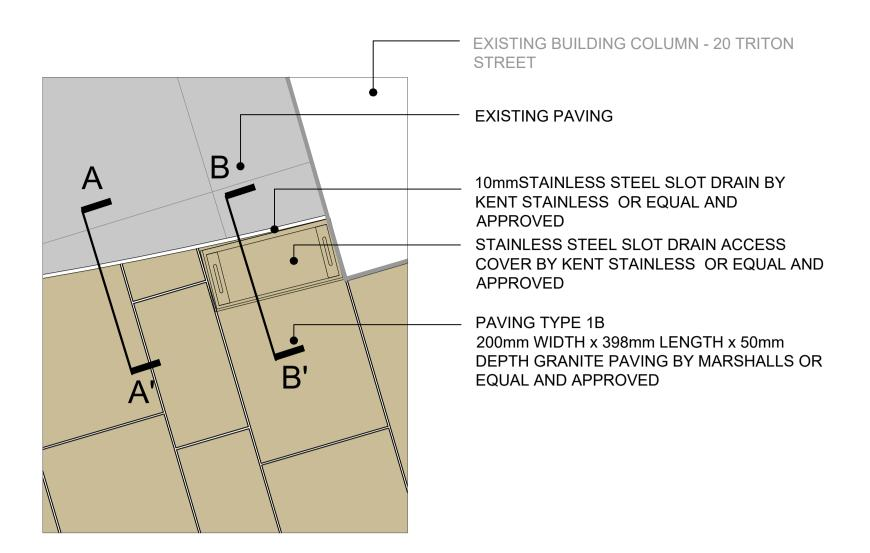
PROJECT NUMBER	DATE
667.01	AUG 2019

2019/5154/P Condition 3 Discharge


REV

DRAWN BY GM SCALE (@ A1) 1:10 CHECKED BY SP Detail 4.03 Drinking Fountain Details

DRAWING NUMBER



DETAIL 6.01 TYPICAL SLOT DRAIN ON GRANITE PAVING TYPE B1 SCALE 1:10



50mm DEPTH TUFFBED BEDDING MORTAR BY STEINTEC OR EQUAL AND APPROVED STAINLESS STEEL ACCESS COVER BY KENT STAINLESS OR EQUAL AND APPROVED PAVING TYPE 1B 200mm WIDTH x 398mm LENGTH x 50mm DEPTH GRANITE PAVING BY MARSHALLS OR EQUAL AND APPROVED 50mm DEPTH TUFFBED BEDDING MORTAR BY STEINTEC OR EQUAL AND APPROVED 150mm CONCRETE SLAB TO ENGINEERS DETAIL AND SPECIFICATION VOID FORMER TO TO ENGINEERS DETAIL AND SPECIFICATION DRAINAGE MAT OVER WATERPROOF COATING. REFER TO ARUP SPECIFICATION. DETAILED DESIGN BY CONTRACTOR. EXISTING STRUCTURAL SLAB _____ — ASSUMED LOCATION OF THE GULLY SECTION B-B' SCALE 1:10

EXISTING PAVING

GENERAL NOTES
1. DO NOT SCALE DRAWING. 2. ALL SETTING OUT, LEVELS AND DIMENSIONS TO BE AGREED ON SITE. 3. THE DIMENSIONS OF ALL MATERIALS MUST BE CHECKED ON SITE BEFORE BEING LAID OUT. 4. THIS DRAWING MUST BE READ WITH THE RELEVANT SPECIFICATION CLAUSES AND DETAIL DRAWINGS. 5. ORDER OF CONSTRUCTION AND SETTING OUT TO BE AGREED ON SITE.
HEALTH AND SAFETY INFORMATION

Rev	Description	Date
00 First Issue		23.08.19
01 Stage 3 Issue for Tender		11.09.19
02 Stage 3		08.11.19

SCALE 1:10

CLIENT **British Land** 45 Seymour Street, London W1H 7LX
Telephone: 020 7486 4466 Fax: 020 7935 5552
E-Mail info@britishland.com

TOWNSHEND LANDSCAPEARCHITECTS Northumberland House 303-306 High Holborn | London WC1V 7JZ

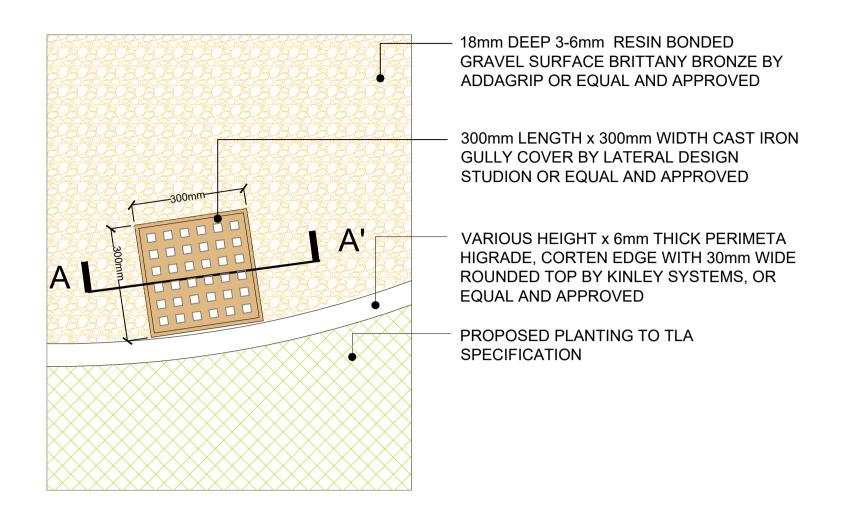
CONSULTANT

E-mail: tla@townshendla.com Telephone: 020 7729 9333

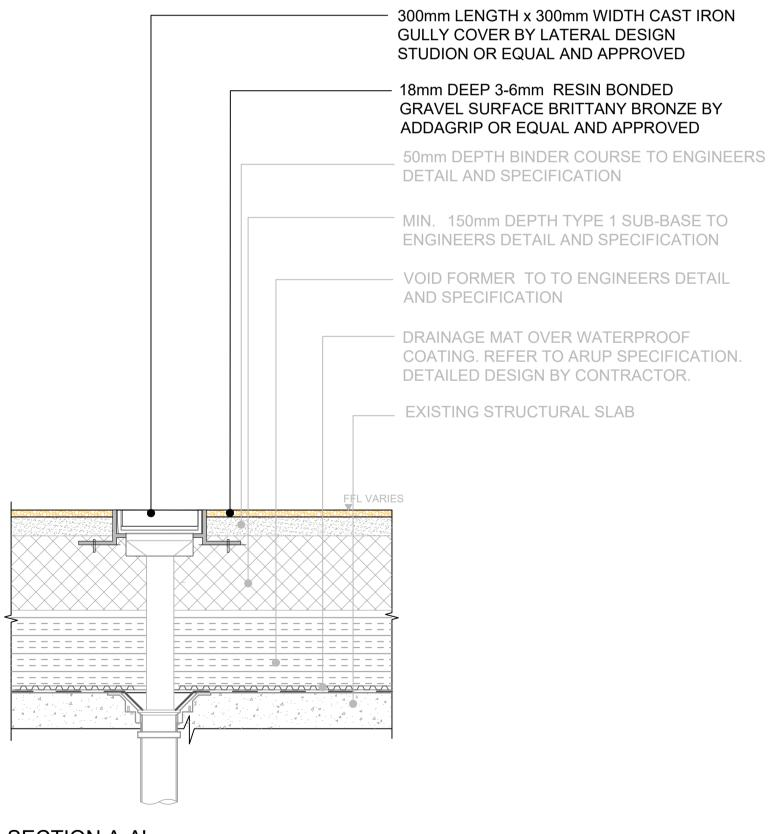
PROJECT NUMBER	DATE
667.01	AUG' 2019

2019/5154/P Condition 3 Discharge

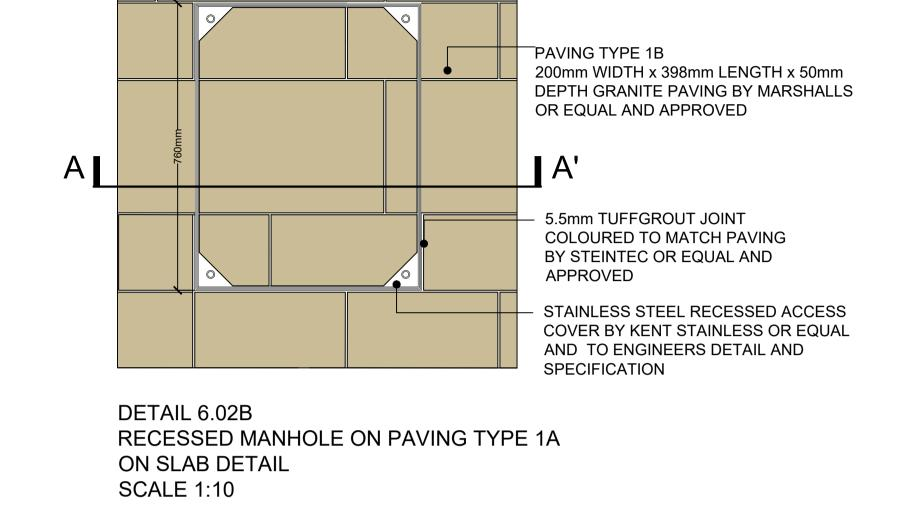
TITLE	SCALE (@ A1)	DRAWN BY FL
Detail 6.01 Typical Drainage Details - Sheet 1	1:10	CHECKED BY SP



DETAIL 6.02A TYPICAL GULLY ON RESIN BONDED SURFACE SCALE 1:10



SECTION A-A' SCALE 1:10

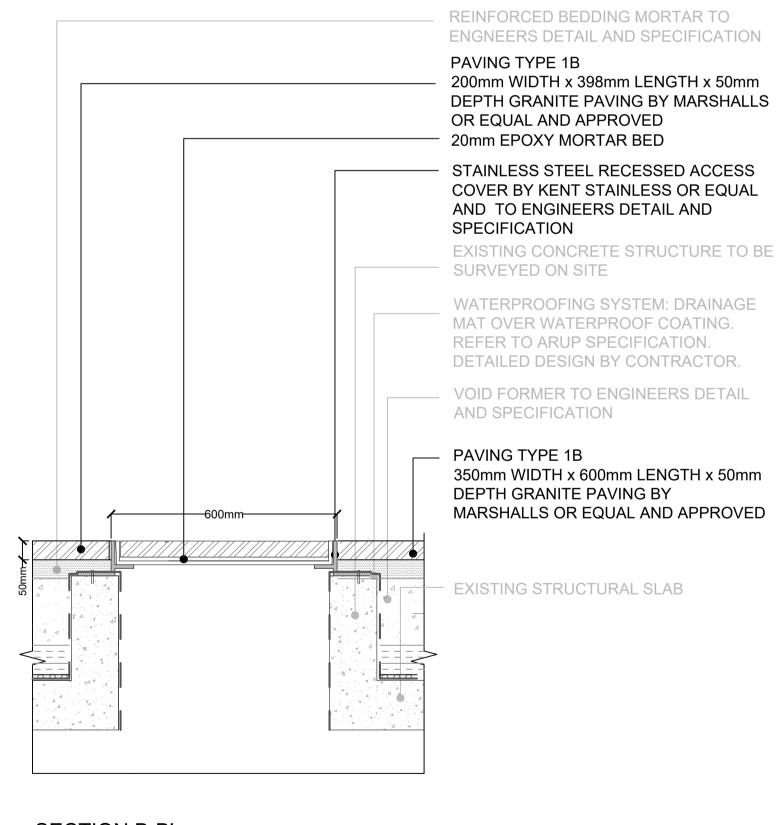


PAVING TYPE 1B

350mm WIDTH x 600mm LENGTH x 50mm

MARSHALLS OR EQUAL AND APPROVED

DEPTH GRANITE PAVING BY



SECTION B-B' SCALE 1:10

GENERAL NOTES
DO NOT SCALE DRAWING. ALL SETTING OUT, LEVELS AND DIMENSIONS TO BE AGREE N SITE.
THE DIMENSIONS OF ALL MATERIALS MUST BE CHECKED OF THE BEFORE BEING LAID OUT.
THIS DRAWING MUST BE READ WITH THE RELEVANT. PECIFICATION CLAUSES AND DETAIL DRAWINGS.
ORDER OF CONSTRUCTION AND SETTING OUT TO BE

DO NOT SCALE DRAWING. ALL SETTING OUT, LEVELS AND DIMENSIONS TO BE AGREED ON SITE.
3.THE DIMENSIONS OF ALL MATERIALS MUST BE CHECKED ON SITE BEFORE BEING LAID OUT.
4.THIS DRAWING MUST BE READ WITH THE RELEVANT SPECIFICATION CLAUSES AND DETAIL DRAWINGS
5.ORDER OF CONSTRUCTION AND SETTING OUT TO BE AGREED ON SITE.
HEALTH AND SAFETY INFORMATION
REFER TO HEALTH AND SAFETY FILE.

Rev	Description	Date
00 First Issue		23.08.2019
01 Stage 3 Issue for Tende	er	11.09.19
02 Stage 3		08.11.19

British Land 45 Seymour Street, London W1H 7LX Telephone: 020 7486 4466 Fax: 020 7935 5552 E-Mail info@britishland.com

CLIENT

CONSULTANT

E-mail: tla@townshendla.com **Telephone**: 020 7729 9333

TO	$\overline{W}N$	6 H E	$\overline{N} \overline{D}^-$	11176
LAND	SCAPEA	RCHIT	ECTS_	11/26
Northumber	land House 303-30)6 High Holborn	London WC1V 7	7JZ

_	PROJECT	
_	REGENTS PLACE - PHASE 2	-

PROJECT NUMBER	DATE
667.01	AUG 2019

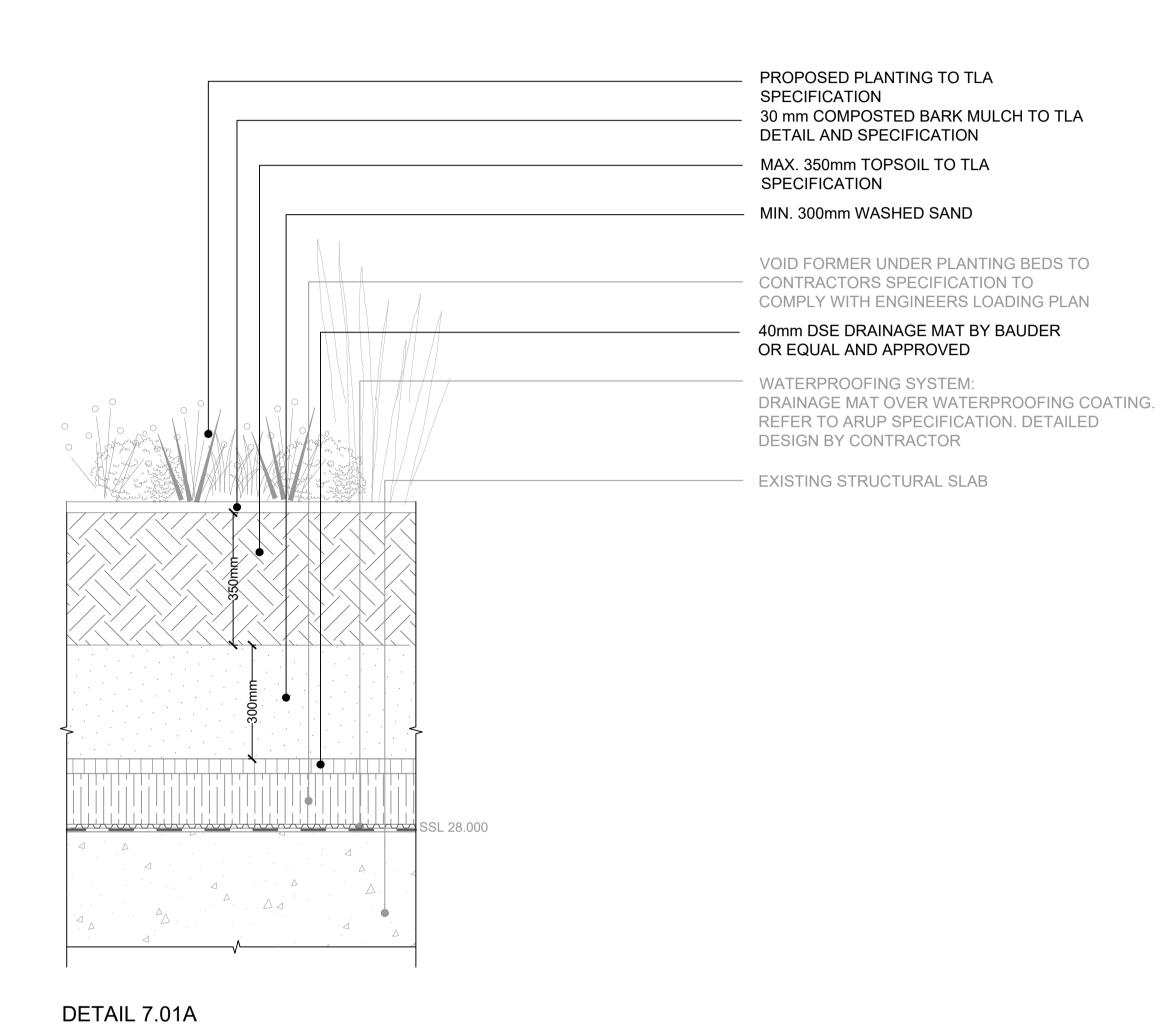
2019/5154/P Condition 3 Discharge

DRAWING NUMBER

Detail 6.02 Typical Drainage Detail Sheet 2

DRAWN BY FL SCALE (@ A1) CHECKED BY SP 1:10

TOWN667.01(03)6602



DETAIL 7.01B TYPICAL PLANTING BUILD UP ON SLAB ON LINK STREET SCALE 1:10

CENEDAL NOTES	Rev Description	1
GENERAL NOTES	00 First Issue	
1. DO NOT SCALE DRAWING. 2.ALL SETTING OUT, LEVELS AND DIMENSIONS TO BE AGREED ON SITE.	01 Stage 3 Issue for Tender	
3.THE DIMENSIONS OF ALL MATERIALS MUST BE CHECKED ON	02 Stage 3	
SITE BEFORE BEING LAID OUT. 4.THIS DRAWING MUST BE READ WITH THE RELEVANT		
SPECIFICATION CLAUSES AND DETAIL DRAWINGS. 5.ORDER OF CONSTRUCTION AND SETTING OUT TO BE		
AGREED ON SITE.		-

TYPICAL PLANTER BUILD UP ON SLAB

ON OSNABURGH STREET

SCALE 1:10

HEALTH AND SAFETY INFORMATION

REFER TO HEALTH AND SAFETY FILE.

	 	- CLIENT
00 First Issue	12.08.19	
01 Stage 3 Issue for Tender	11.09.19	British Land
02 Stage 3	08.11.19	45 Seymour Street, London W1H 7LX Telephone: 020 7486 4466 Fax: 020 7935 5552
		E-Mail info@britishland.com

CONSULTANT
TOWNSHEND LANDSCAPEARCHITECTS
Northumberland House 303-306 High Holborn London WC1V 7JZ

Telephone: 020 7729 9333

LANDSCAPEARCHITECTS	
Northumberland House 303-306 High Holborn London WC1V 7JZ	TI
E-mail: tla@townshendla.com	

PROJECT	PROJECT NUMBER	DATE
REGENTS PLACE - PHASE 2	667.01	AUGUST 2019

2019/5154/P Condition 3 Discharge

PROPOSED PLANTING TO TLA

DETAIL AND SPECIFICATION

MAX. 50mm WASHED SAND

OR EQUAL AND APPROVED

30 mm COMPOSTED BARK MULCH TO TLA

MAX. 300mm INTENSIVE LIGHT WEIGHT

40mm DSE DRAINAGE MAT BY BAUDER

SPECIFICATION. DETAILED DESIGN BY

CONTRACTORS SPECIFICATION TO

EXISTING STRUCTURAL SLAB

WATERPROOFING SYSTEM: DRAINAGE MAT OVER

WATERPROOFING COATING. REFER TO ARUP

VOID FORMER UNDER PLANTING BEDS TO

COMPLY WITH ENGINEERS LOADING PLAN

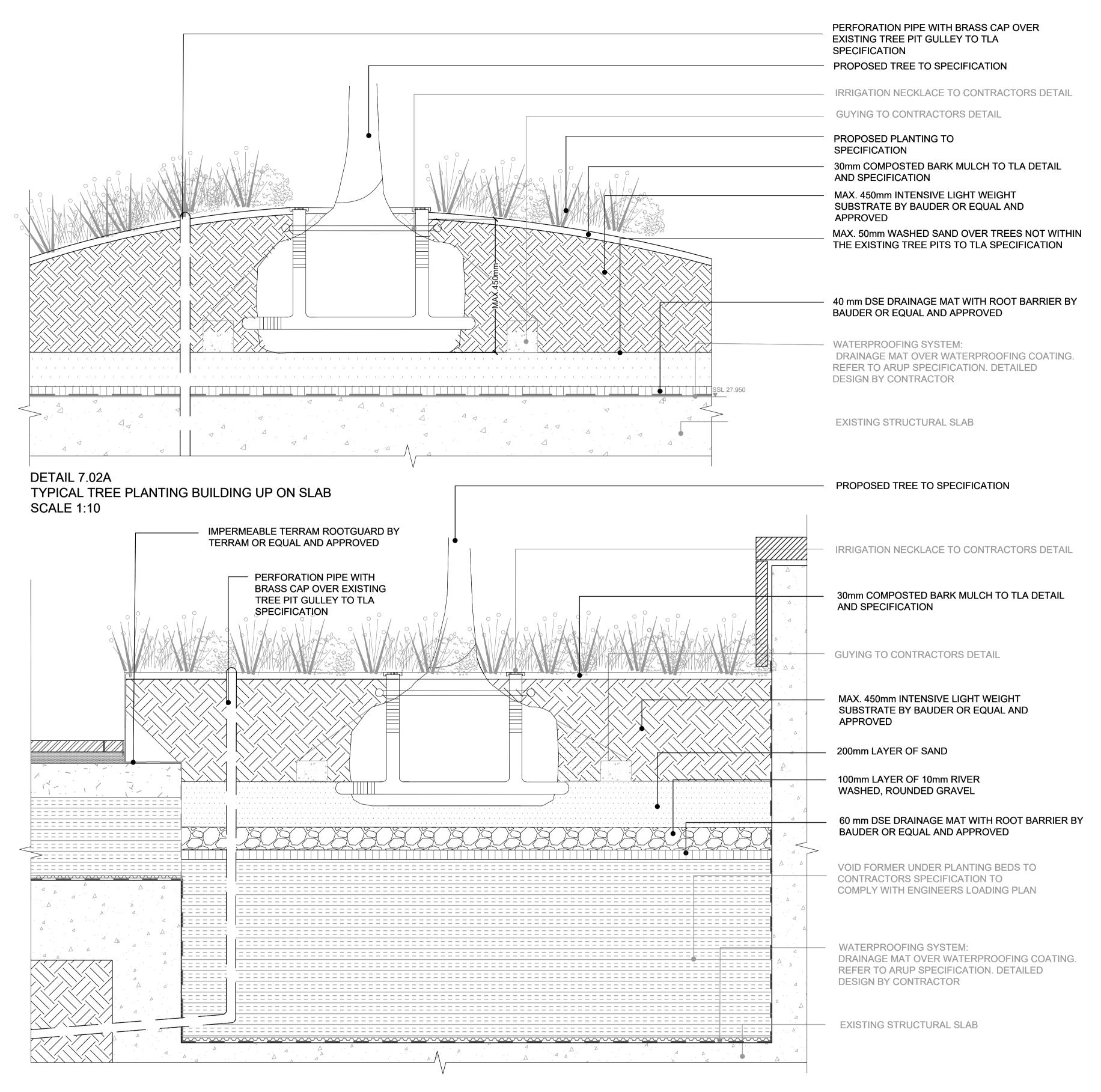
SUBSTRATE BY BAUDER OR EQUAL AND

SPECIFICATION

APPROVED

CONTRACTOR

TITLE	SCALE (@ A1)	DRAWN BY GM	DRAWING NUMBER
Detail 7.01 Planter Build Up Details - Sheet 1	1:10	CHECKED BY SP	TOWN667.01



DETAIL 7.02B TYPICAL TREE PLANTING BUILD UP ON SLAB **SCALE 1:10**

GENERAL NOTES
1. DO NOT SCALE DRAWING. 2.ALL SETTING OUT, LEVELS AND DIMENSIONS TO BE AGREED ON SITE. 3.THE DIMENSIONS OF ALL MATERIALS MUST BE CHECKED ON SITE BEFORE BEING LAID OUT. 4.THIS DRAWING MUST BE READ WITH THE RELEVANT SPECIFICATION CLAUSES AND DETAIL DRAWINGS. 5.ORDER OF CONSTRUCTION AND SETTING OUT TO BE AGREED ON SITE.
HEALTH AND SAFETY INFORMATION
REFER TO HEALTH AND SAFETY FILE.

Rev	Description	Date
00 First Issue		12.08.2019
01 Stage 3 Issue for Ten	der	11.09.19
02 Stage 3		08.11.19
		İ

British Land 45 Seymour Street, London W1H 7LX Telephone: 020 7486 4466 Fax: 020 7935 5552 E-Mail info@britishland.com

CLIENT

TOWNSHEND LANDSCAPEARCHITECTS

CONSULTANT

Northumberland House 303-306 High Holborn | London WC1V 7JZ E-mail: tla@townshendla.com Telephone: 020 7729 9333

REGENTS PLACE - PHASE 2	

PROJECT

PROJECT NUMBER DATE AUGUST 2019

2019/5154/P Condition 3 Discharge

DRAWN BY GM SCALE (@ A1) CHECKED BY SP Detail 7.02 Planter Build Up Details - Sheet 2

DRAWING NUMBER

Regent's Place Phase 2 Landscaping Rev 2

Application: 2019/5154/P

Submitted in discharge of condition 3

No development shall take place until full details of hard and soft landscaping and means of enclosure of all un-built, open areas have been submitted to and approved by the local planning authority in writing. Such details shall include details of tree pit volumes with sectional drawings and irrigation systems. The relevant part of the works shall not be carried out otherwise than in accordance with the details thus approved.

Details of hard and soft landscaping: Updated plan drawings

The following drawings have been updated since the first revision of this document:

Drawing Number	Original Revision Number	Updated Revision Number
3000	06	09
3001	05	08
3002	05	07
3003	04	07
3004	05	07
3005	05	08
3006	05	07
3007	04	05
3008	04	06
5010	02	03
5020	02	03
5021	02	03
5023	02	03
5024	02	03
5025	02	03