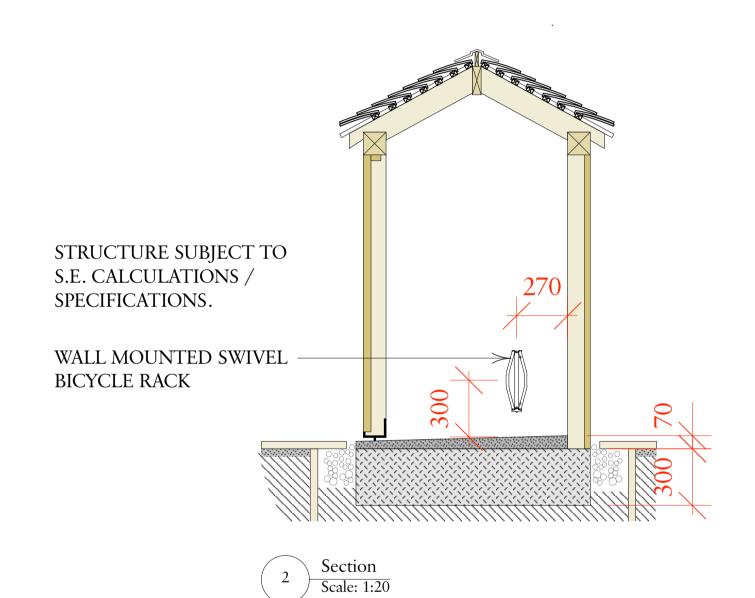
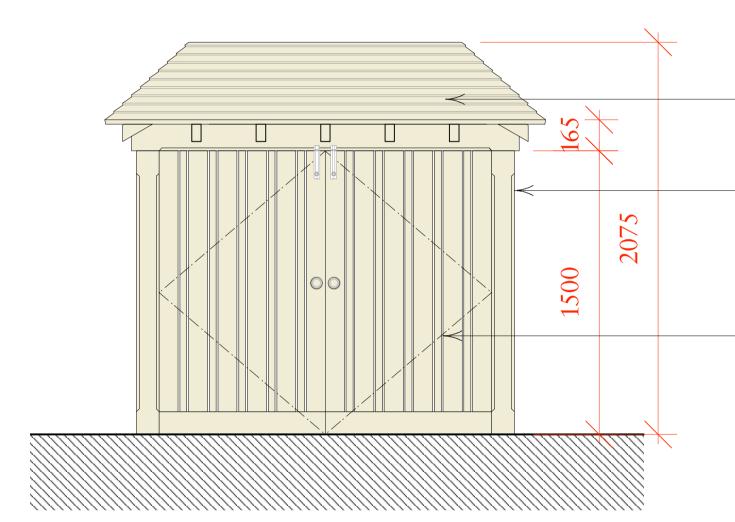




Front Elevation
Scale: 1:20

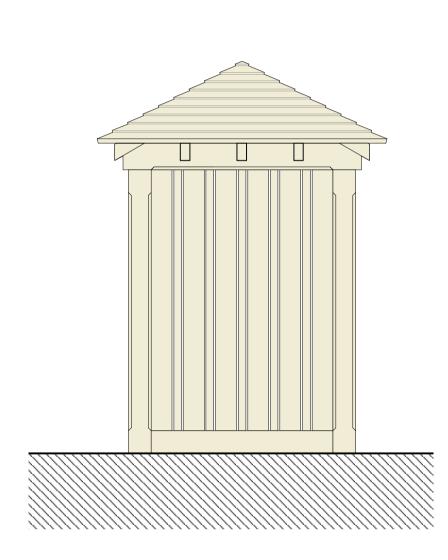




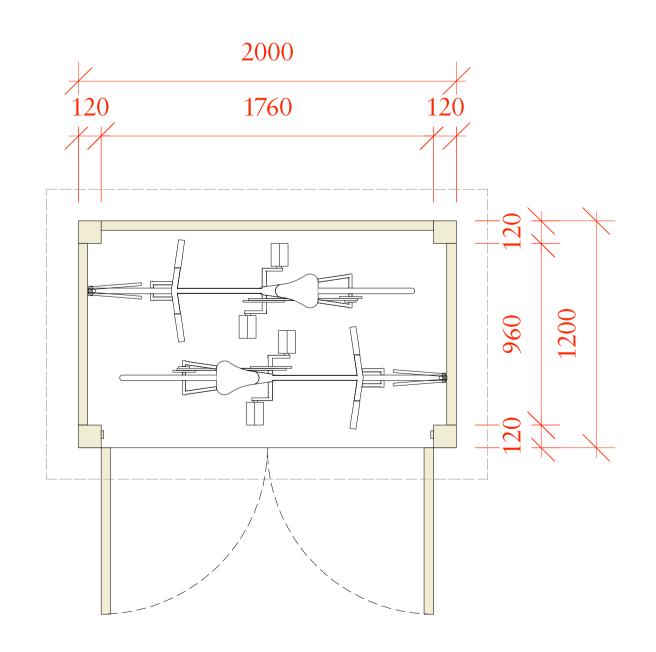
– CEDAR SHINGLED ROOF FINISH

PAINTED FINISHED SAPELE
 POSTS AND EAVES BEAM TO
 HAVE 10MM CHAMFERED
 EDGES

PAINTED FINISHED SAPELE
 DOOR WITH ALTERNATING
 BOARD THICKNESS



Side Elevation
Scale: 1:20



© Copyright - Charlton Brown Architects Ltd

All dimensions in millimetres. Where dimensions are not given, drawings must not be scaled and the matter referred back to Charlton Brown

All dimensions and conditions are to be checked on site by the contractor prior to preparing drawings or commencing any work. The contractor is responsible for checking that there is no conflict between

In the event of any detail or dimensional conflict between Charlton Brown Architects drawings, the matter must be referred back to Charlton

site dimensions and drawn dimensions.

Brown Architects for clarification

Important note

Architects.

## Charlton Brown Architecture & Interiors

Details

The Belvedere, 2 Back Lane, Hampstead, London, NW3 1HL

Telephone +44(0)20 7794 1234
Email office@charltonbrown.com
Website www.charltonbrown.com

Client MRPP

\_\_\_\_

Project

Rev Date

38 Frognal Lane, NW3

Drawing Title

Bike Store Details

Date Drawn Checked

13/07/2021

. . .

1:20

Issue Status

Planning

20022

Project Number Drawing Number

Drawing Number Revi PL\_400