1: 100 Referencing View: 1/ A11-01 Note: Refer A42 Series for Enlarged Toilets Drawings,

Refer A43 Series for Enlarged Stair Drawings, Refer

A44 Series for Enlarged Lift Drawings

Perkins&Will

The White Chapel Building 10 Whitechapel High Street, London, E1 8QS

This drawing is the property of Perkins+Will UK

Ltd. No disclosure or copy of it may be made

without the written permission of Perkins+Will

All information, areas, dimensions and datum

levels are subject to detailed survey, detailed

design and investigative work. Do not scale

NOTE: DOCUMENTS ARE

INCOMPLETE AND MAY NOT BE USED FOR REGULATORY APPROVAL, PERMITTING, OR CONSTRUCTION PURPOSES.

**PARPLUS** 

150 Holborn

WIGMORE STREET

LONDON W1

**KEYPLAN** 

**ISSUE CHART** 

NOTE: THIS DRAWING NEEDS TO BE

STAGE 05

STAGE 05 STAGE 05

STAGE 05

STAGE 05

STAGE 05

STAGE 05

STAGE 05

STAGE 05

STAGE 05

STAGE 04

STAGE 04

STAGE 03

STAGE 03

Job Number

P1.2 STAGE 03 2017/08/25
P1.1 ISSUED FOR PRELIM COSTING 2016/09/16

STAGE 05 - FOR CONSTRUCTION

2020/08/19

2018/09/07

2018/07/27

2017/09/22

2017/09/08

07/27/18

325424

1:100

Author

Checker

Approver

CDE STATUS

PRINTED IN COLOUR

from the drawing.

t +44.20.7466.1000 f +44.20.7466.1050 www.perkinswill.com

DETAIL REFERENCE AND DRAWING NUMBER SETTING OUT POINT

- CEILING HEIGHT TO UNDERSIDE

INDICATES PLASTERBOARD PARTITION CONTINUING ABOVE FINISHED CEILING LEVEL TO

CEILING TYPE

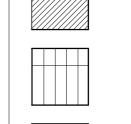
SOFFIT THAT ARE NON-FIRERATED INDICATES PLASTERBOARD PARTITION CONTINUING ABOVE GLAZED PARTITIONS & FINISHED CEILING LEVEL TO SOFFIT THAT ARE NON-FIRERATED INDICATES FIRE & SMOKE BARRIERS ABOVE

SUSPENDED CEILINGS CEILING SETTING OUT

REFER TO SETTING OUT OF CEILING GRIDS ON DRAWINGS

SUSPENDED CEILING TYPES (REFER TO DRAWINGS: CLG-101 - PLASTERBOARD CEILING ON M/F SUPPORT FRAME. RAL 9010

CLG-105 - MOISTURE RESISTANT PLASTERBOARD



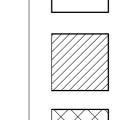
CLG-502 - ACOUSTIC METAL SUSPENDED CEILING TILES ON M/F SUPPORT FRAME. SIZE 1200X300

CEILING ON M/F SUPPORT FRAME. RAL 9010

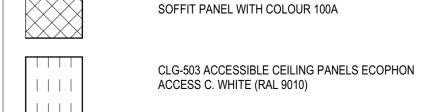


EXPOSED CONCRETE SLAB

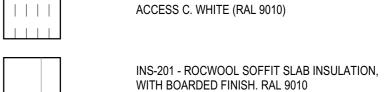
(DUST SEALER TO CONCRETE SOFFIT)



CLG-801 - BARRISOL - RAL 9010 FINISH WITH RECESSED LIGHTING TRACK WITH FIXED AND DIRECTIONAL LIGHTING ON ERCO TRACK. RAL 9010



ESS-101 NATURAL ANODISED ALUMINIUM SOFFIT PANEL WITH COLOUR 100A



OUT OF SCOPE - CEILING AS PART OF THE FIT OUT



MEP FIXTURES AND SERVICES TO BE FURTHER COORDINATED WITH ELEMENTA AND MEP CONSULTANT. PLEASE REFER TO MEP DRAWINGS FOR FURTHER DETAILS.

(Refer to SRW drawings for Spec) LINEAR EXTERIOR LED LIGHTING

LINEAR INTERIOR LED LIGHTING LINEAR CEILING MOUNTED LED LIGHTING

FIRE ALARM SMOKE DETECTOR

PERSON DETECTOR

BEACON AND/OR COMBINED WITH SD (Refer to SRW drawings for details)

HEAT DETECTOR EMERGENCY LIGHTING

PUBLIC ADDRESS/ VOICE ALARM WC ALARM INDICATOR

EXTRACT DISC OPTICAL SMOKE DETECTOR LINEAR SLOT DIFFUSER

CCTV CEILING MOUNTED CAMERAS SPECIALIST LIGHTING (REFER TO DRAWINGS):

FOR FITTING SPEC DETAILS PLEASE REFER TO MEP SUBCONSTRACTOR TECHNICAL SUBMITTALS. COMMERCIAL DEVELOPMENT

SL1 /1A/1B - EXTERIOR RATED LINEAR OPAL (Perimeter exterior canopy) SL10 - RECESSED INGROUND LINEAR ULIGHT (GF Atrium wall perimeter and reception) SL19 -CEILING MID LUMINAIRE (Undercoft Access Corridor West Core)

SL22 - WALL MOUNTED EXTERIOR LUMINAIRE - SILVER (Entry on Access Corridor West Core)

SL23 - WALL MOUNTED EXTERIOR LUMINAIRE - SILVER (Fixed on high level GRC panels) UNDERCROFT DOWNLIGHTER - WHITE

(Entry on Access Corridor East Core)

RESIDENTIAL DEVELOPMENT

ALSO REFER TO RESIDENTIAL SCOPE OF DRAWINGS

SL22 A - WALL MOUNTED EXTERIOR LUMINAIRE - BLACK ANODISED (Residential GF) SL23 - WALL MOUNTED EXTERIOR LUMINAIRE - SILVER (Fixed on high level GRC panels)

OTHER CONSIDERATIONS

COMBUSTIBLE

1. FOR LEGEND + QUANTITY AND SPECIFICATION OF ALL LIGHT FITTINGS, SMOKE DETECTORS, SOUNDERS, SPRINKLERS, PIRS, CAMERAS AND OTHER CEILING EQUIPMENT REFER TO M&E CONSULTANTS REPORT 2. ARCHITECTURAL DRAWINGS ARE FOR SETTING OUT PURPOSES ONLY 3. ALL TIMBER PATRESSES USED ABOVE CEILINGS TO BE FSC 4. ALL PATRESSES AND OTHER TIMBER USED IN CEILING VOIDS TO BE NON -

150-PWA-Z1-01-DR-A-1401 PROJECT | AUTHOR | VOLUME | LEVEL | TYPE | ROLE | NUMBER

CDE STATUS CODE

RCP Level 01

SHEET NUMBER

REVISION

Copyright © 2018 Perkins+Will