
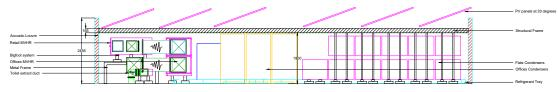
Noter This drawing is not to be scaled. Work to figured dimensions only. This drawing is to be read in conjunction with all relevant services, architectural and structural drawings.

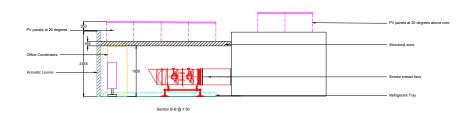


- 4. All dimensions in millimeters unless stated otherwise
- 5. All datum levels in meters unless stated otherwise. 6. For equipment details refer to technical specifications.
- Refer to relevant services schematics for pipes and duct sizes.
- 8. Doors setting out by the architect.
- Beam dimensions and setting out by others. Beam to be coordinated with condensers location.





Section A-A @ 1:50



Architect

Cerl Chi

Rev Date Description

Client

Project 295 High Holborn Drawing Title



Building Services Plantroom Layout Section Roof Level Scotch?armers Scriptor Court 157 Farringdon Road London EC1R 3AD Issue Date Nov 20 Scale @ A1 1:50 Drawn By KS Checked By RP Drawing No. Rev 5150-SP-00-09-DR-Z-600 TO