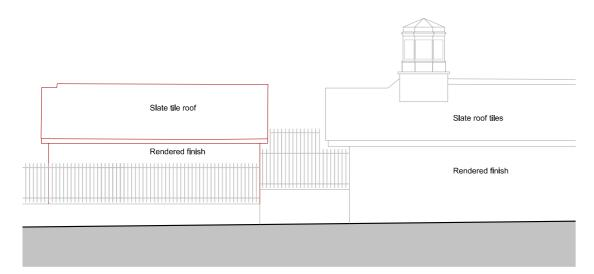
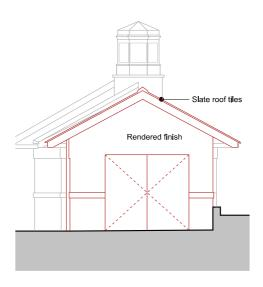


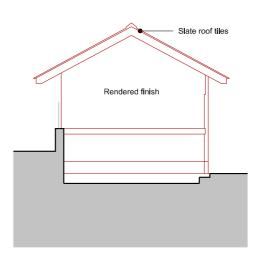
Existing West Elevation A-A



Existing East Elevation C-C



Existing North Elevation B-B



Existing South Elevation D-D

	Existing building / tractor shed, to b demolished	е
ca bu co 3. sp wii 4. rec 5.	This drawing is not for construction. Do not scale from this dit is the contractor's responsibility to ensure that design principulations, drawings and final construction must conform to the liding regulations, the CDM regulations and the relevant britishes of practice as appropriate. The contractor must verify all site dimensions, drawings, determined that the contractor function of the contract	lples ne cu sh or nils a ore p manu
	awing Status: For Planning	
Re	Mslon	Da
Α	Elevation DD added	1
		⊢
		t
		+
		\vdash
\vdash		⊬
		Г
-		_
	prewett	
	bizley	
	architects	
	al CIIILECLS sa London Wall London EC2Y 5JA 020 7256 2195	
	g prewettbiziey.com EC2Y 5JA 020 7256 2195	

Coram's Fields London, WC1N 1DN

Existing Site Elevations

1:100 @ A3

178 S1 10

Dec 2020

evision A