



# **PM<sub>10</sub> Monitoring Report**

(May 2020)

115 – 119 Camden High Street

June 2020

www.phlorum.com



# PM<sub>10</sub> Monitoring Report (May 2020)

# 115 – 119 Camden High Street

#### June 2020

### Jones Lang Lasalle (JLL)

30 Warwick Street London W1B 5NH

#### Document Control:

Project no.	Project
9571.S	115 – 119 Camden High Street

Report No.	Written By:	Checked by:	Authorised by:	Date
9571.S (May 2020)	M. Nichols	N. Jenkins	N. Jenkins	05/06/2020

This report has been prepared for the exclusive use of the commissioning party and may not be reproduced without prior written permission from Phlorum Limited.

All work has been carried out within the terms of the brief using all reasonable skill, care and diligence.

No liability is accepted by Phlorum for the accuracy of data or opinions provided by others in the preparation of this report, or for any use of this report other than for the purpose for which it was produced.

#### **Phlorum Limited**

Southern Office: Unit 12, Hunns Mere Way, Woodingdean, Brighton, East Sussex, BN2 6AH T: 01273 307 167 E: <u>info@phlorum.com</u> W: <u>www.phlorum.com</u>



# Contents

1.	Monitoring Programme1
2.	Monitoring Results3

### Figures

Figure 1: Map of monitoring locations

Figure 2: Monitor 1 – North East Corner

Figure 3: Monitor 2 – South West Corner

## Graphs

Graph 1: 15-minute mean time-series

Graph 2: 1-hour mean time-series



# **1. Monitoring Programme**

#### Introduction

- 1.1 Phlorum Ltd has been commissioned by JLL, on behalf of Demar Holdings Ltd, to undertake a period of baseline PM<sub>10</sub> dust monitoring at 115-119 Camden High Street (the former Sports Direct building on the corner with Delancey Street), NW1 7JS.
- 1.2 The outcome of the planning application for the new 'Premier Inn Hub' hotel with retail and residential uses (ref **2019/3138/P**) was a resolution to grant conditional planning permission on 23<sup>rd</sup> January 2020.
- 1.3 Subsequently, it is understood that PM<sub>10</sub> dust monitoring is required throughout the build programme, including a period of baseline monitoring. Monthly reports are required throughout this phase to be supplied to the London Borough of Camden (LBC) council's air quality team.
- 1.4 This report provides details of the monitoring programme and associated results and covers the monitoring period:
  - <sup>o</sup> 1<sup>st</sup> May 2020 to the 31<sup>st</sup> May 2020, inclusive.

#### Guidance and consultation

- 2.1 The dust monitoring programme follows guidance set out in the Greater London Authority (GLA) Control of Dust and Emissions During Construction and Demolition Supplementary Planning Guidance (SPG)<sup>1</sup>, as well as the Institute of Air Quality Management (IAQM) Guidance on Monitoring in the Vicinity of the Demolition and Construction Sites<sup>2</sup>.
- 2.2 The approach to the monitoring programme, as outlined below, was agreed with the air quality officer at LBC in advance of the installation.

#### Dust monitoring units

2.3 As the air quality assessment (AQA) which accompanied the planning application identified the dust emissions risk level as 'Medium', two automatic particulate monitors are required in line with the GLA SPG.

<sup>1</sup> GLA Control of Dust and Emissions During Construction and Demolition Supplementary Planning Guidance, 2014: <u>Https://www.london.gov.uk/sites/default/files/gla\_migrate\_files\_destination/Dust%20and%20Emissions%20SPG%208%20</u> July%202014.pdf

<sup>2</sup> IAQM Guidance on Monitoring in the Vicinity of the Demolition and Construction Sites, 2018: <u>https://iaqm.co.uk/text/guidance/guidance monitoring dust 2018.pdf</u>



- 2.4 As requested during consultation with LBC, these monitors must be 'MCERTS' indicative real-time  $PM_{10}$  monitors.
- 2.5 As such, full details of the dust monitoring units, including service history, calibration and installation dates, are provided below in Table 2.1.

Monitor 1 – North East Corner Monitor 2: South West Corner Item ID: s/n 446 - NE ID: s/n 785 - SW **Dust Monitor** Aeroqual Dust Sentry (MCERTS certified) Aeroqual Dust Sentry (MCERTS certified) Serial Number DS 25102016-446 DS 28082018-785 Location (lat,long) 51.5371°N, -0.1418°E 51.5373°N, -0.1414°E Inlet Height c. 6m c. 8m Last Calibrated August 8th, 2019 August 28th, 2018 Calibration Due August 7th, 2021 August 27th, 2020 Installation 20th February 2020 (08:30 - 11:30) 20<sup>th</sup> February 2020 (08:30 – 11:30)

#### Table 2.1: Dust monitor details

2.6 A map of the dust monitoring locations is provided in Figure 1, with recent photographs of the units installed on site provided in Figures 2 and 3.

#### Trigger Levels

- 2.7 The following trigger levels were set at the request of LBC's air quality officer:
  - 'Warning' level: 150µg.m<sup>-3</sup> (15-minute average);
  - 'Action' level: 250µg.m<sup>-3</sup> (15-minute average);
  - ♥ 'Action' level: 190µg.m<sup>-3</sup> (1-hour average).



# 2. Monitoring Results

#### Monitoring period

3.1 The results presented in this section of the dust monitoring report relate to the monitoring period 1<sup>st</sup> May to 30<sup>th</sup> May 2020, inclusive.

### Details of works during monitoring period

- 3.2 No demolition / construction works have commenced on site, and monitoring relates to the baseline period.
- 3.3 There was one power alert during the monitoring period which occurred at 15:37 on 31<sup>st</sup> May and related to monitor #446. Power has subsequently been restored to the unit.

#### Summary data during monitoring period

3.4 The data in Table 3.1, below, provides a summary of exceedances of the trigger levels, as well as average concentrations and valid data capture.

Item	Monitor 1: North East Corner	Monitor 2: South West Corner	Explanation	
	s/n 446 - NE	s/n 785 - SW		
Data Capture	99.07%	99.87%	-	
Average Daily Mean PM <sub>10</sub> Concentration (µg.m <sup>3</sup> )	5.45	5.58	-	
15-Minute mean Trigger Level Exceedances	0	0	Works not yet commenced	
Hourly-mean Trigger Level Exceedances	0	0	Works not yet commenced	



- 3.5 Graph 1 provides the 15-minute average PM<sub>10</sub> time-series for the monitoring period. It shows that there are no exceedances of either the 'Warning' or 'Action' trigger levels. Overall, there is good agreement in the trendline for both monitors which suggests there are no significant localised dust sources in close proximity to either monitor.
  - There are 4 spikes in the 15-minute average time-series, where the maximum 15-minute concentrations reached 50.99µg.m<sup>3</sup> at monitor #476, and 48.28µg.m<sup>3</sup> at monitor #785.
- 3.6 Graph 2 provides the 1-hour average PM<sub>10</sub> time-series for the monitoring period. Again, it shows that there are no exceedances of the 'Action' trigger level and there is good agreement in the trendline for both monitors.
  - There is one spike in the 1-hour average time-series, where the maximum 1-hour concentrations reached 43.42µg.m<sup>3</sup> at monitor #476, and 46.25µg.m<sup>3</sup> at monitor #785.


#### Summary of results

- 4.1 There were no exceedances of the 15-minute or 1-hour mean PM<sub>10</sub> trigger levels during the monitoring period, and overall, there is good agreement in the trendline for both monitors, which suggests there are no significant localised dust sources in close proximity to either monitor.
- 4.2 No works have commenced on site and the results presented relate to the baseline monitoring period for May 2020.



Figure 1: Map of monitoring locations







## Figure 2: Monitor 1 – North East Corner

Figures and Graphs







## Figure 3: Monitor 2 – South West Corner



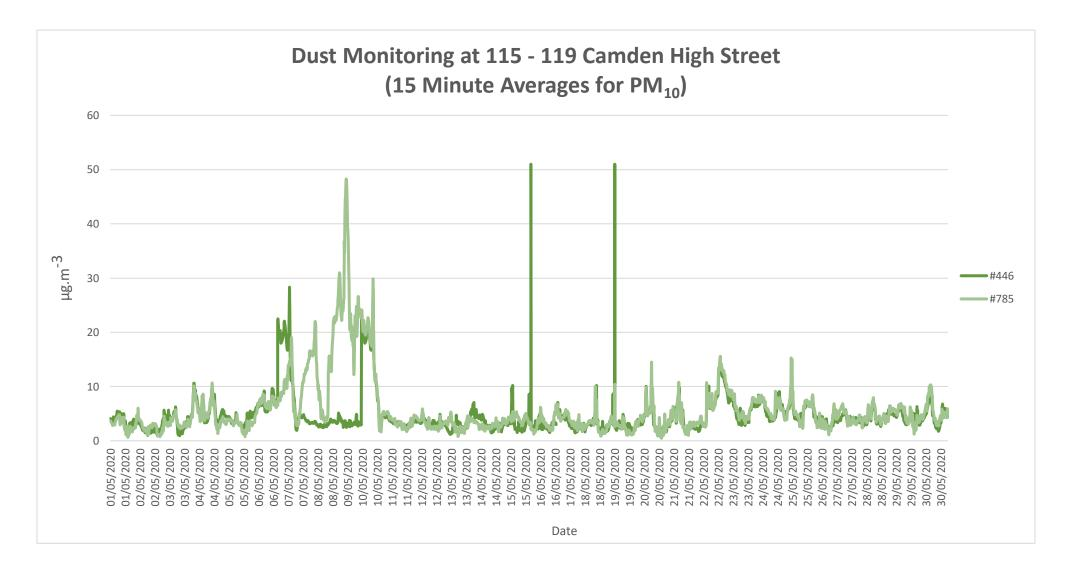






## Graph 1: 15-minute mean time-series

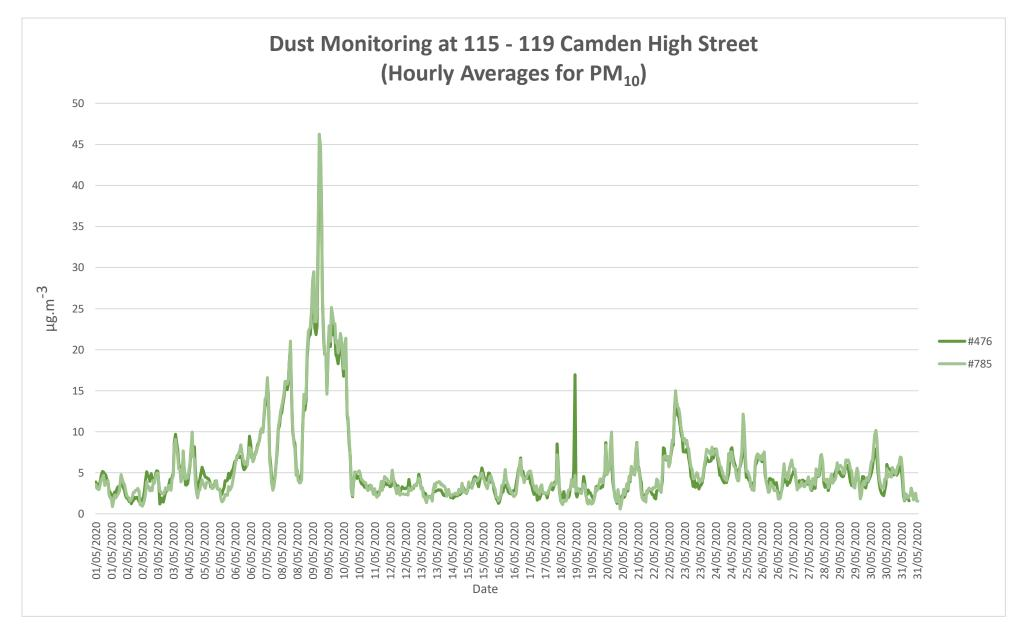






Graph 2: 1-hour mean time-series







#### **Phlorum Limited**

#### Head Office & Registered Office:

Unit 12 Hunns Mere Way Woodingdean Brighton East Sussex BN2 6AH **T:** 01273 307 167

#### Northern Office:

Ground Floor Adamson House Towers Business Park Wilmslow Road Didsbury Manchester M20 2YY **T:** 0161 955 4250

#### Western Office:

One Caspian Point Pierhead Street Cardiff Bay Cardiff CF10 4DQ **T:** 029 2092 0820



#### info@phlorum.com www.phlorum.com

Registered in England & Wales. Reg No. 4967256