


0 25/11/20 Issued for				
Rev Date Descriptio	in			
Project				
The Network Building	g			
Client Derwent London				
Date 25/11/2020	1:	cale 100 at A1 200 at A3		
Proposed Basement	Outlin	e Floor Pl	an	
Drawn Checked AW AN	A _I	pproved	_	
Drawing Status Planning				
Project Discipline 13538 A	Level L-1	Series 07	Dwg No 099	Re 0



10m

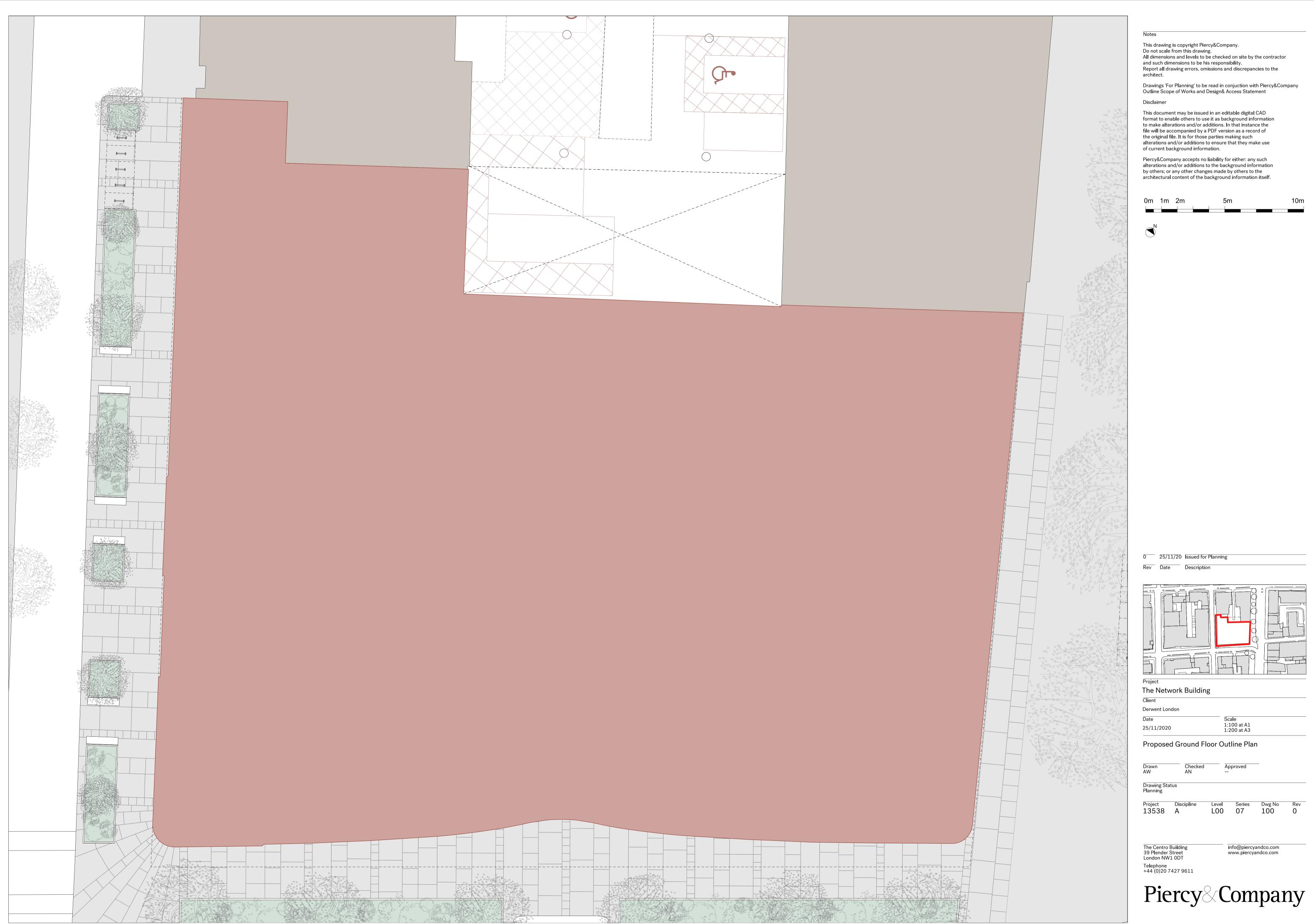
This document may be issued in an editable digital CAD format to enable others to use it as background information to make alterations and/or additions. In that instance the file will be accompanied by a PDF version as a record of the original file. It is for those parties making such alterations and/or additions to ensure that they make use of current background information.

Disclaimer

Drawings 'For Planning' to be read in conjuction with Piercy&Company Outline Scope of Works and Design& Access Statement

This drawing is copyright Piercy&Company. Do not scale from this drawing. All dimensions and levels to be checked on site by the contractor and such dimensions to be his responsibility. Report all drawing errors, omissions and discrepancies to the architect.

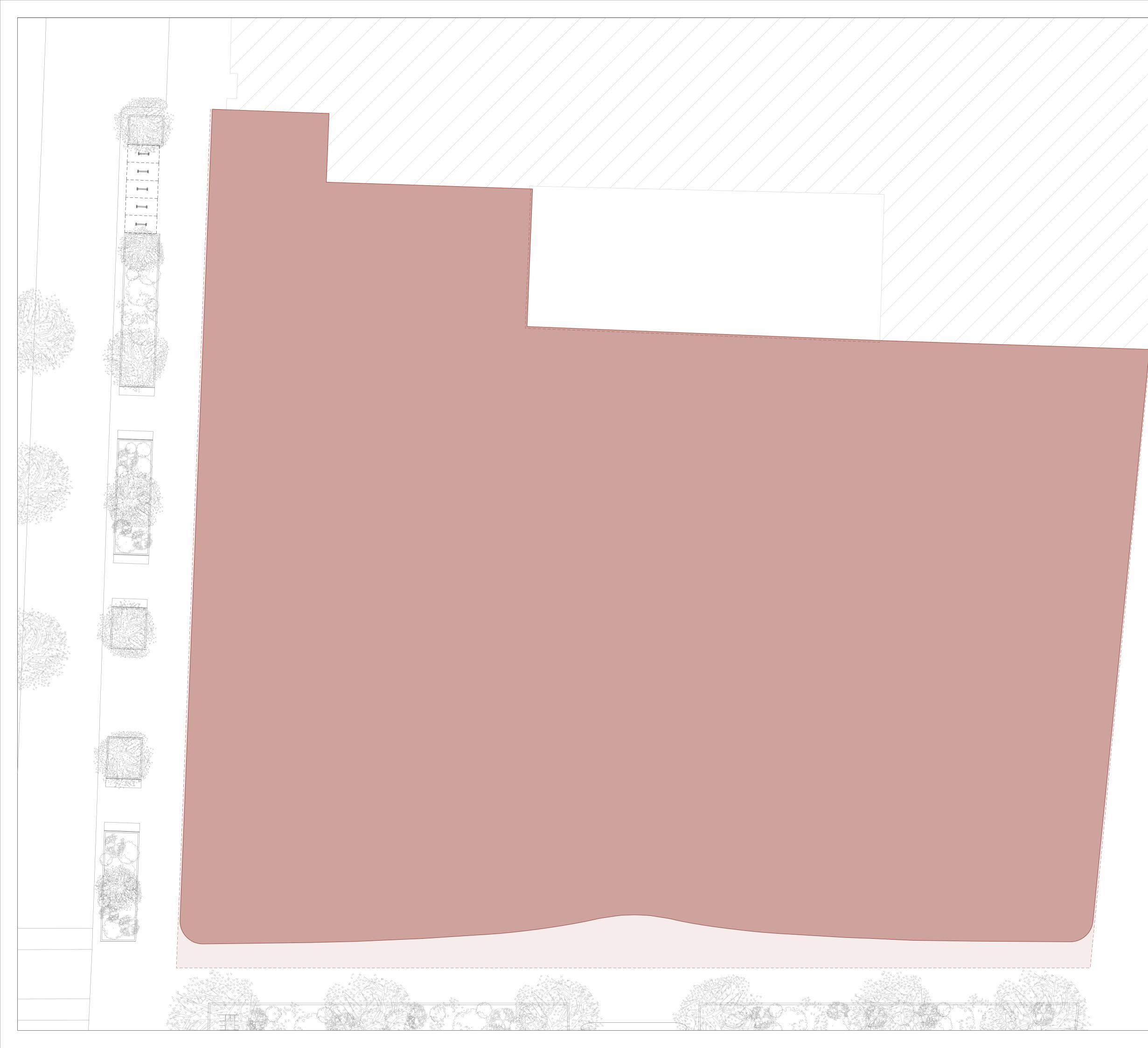
Notes





Drawn AW	Checked	Ap	proved	_	
Drawing Stat Planning	us				
Project 13538	Discipline A	Level LOO	Series 07	Dwg No 100	Rev O

Derwent London	
Date	Scale
25/11/2020	1:100 at A1 1:200 at A3





+44 (0)20 7427 9611

				° (
		4 4		
Project				
-	work Buildir	ng		
Client		-		
Derwent Lo	ndon			
Date			cale	
		1.	100 of A1	
25/11/202	0		100 at A1 200 at A3	
	o ed Level 1 C	1: Putline P	200 at A3	_
Propose	ed Level 1 C	1: Putline P	200 at A3 lan	_
Propose Drawn AW Drawing St	ed Level 1 C	1: Putline P	200 at A3 lan	

0 25/11/20 Issued for Planning



by others; or any other changes made by others to the architectural content of the background information itself. 0m 1m 2m 5m

10m

This document may be issued in an editable digital CAD format to enable others to use it as background information to make alterations and/or additions. In that instance the file will be accompanied by a PDF version as a record of the original file. It is for those parties making such alterations and/or additions to ensure that they make use of current background information. Piercy&Company accepts no liability for either: any such alterations and/or additions to the background information


This drawing is copyright Piercy&Company. Do not scale from this drawing. All dimensions and levels to be checked on site by the contractor and such dimensions to be his responsibility. Report all drawing errors, omissions and discrepancies to the


Drawings 'For Planning' to be read in conjuction with Piercy&Company Outline Scope of Works and Design& Access Statement

Notes

architect.

Disclaimer





	39 Plender Stre London NW1 0[et	www.piercya	ndco.com
	13538 A	ding	Level Series L02-06 07 info@piercya	Dwg No Rev 102-106 0
	Drawing Status Planning			
	Drawn AW	Checked AN	Approved 	_
		evel 2 to 6	1:200 at A3 Outline Plan	
	Derwent London Date 25/11/2020		Scale 1:100 at A1	
	Project The Networ Client	k Building		
	5			
аа ТА П 				
1. 5/5	0 25/11/2 Rev Date	0 Issued for F Description		



Piercy&Company accepts no liability for either: any such alterations and/or additions to the background information by others; or any other changes made by others to the architectural content of the background information itself.

0m 1m 2m 5m

10m

file will be accompanied by a PDF version as a record of the original file. It is for those parties making such alterations and/or additions to ensure that they make use of current background information.

All dimensions and levels to be checked on site by the contractor and such dimensions to be his responsibility. Report all drawing errors, omissions and discrepancies to the architect.

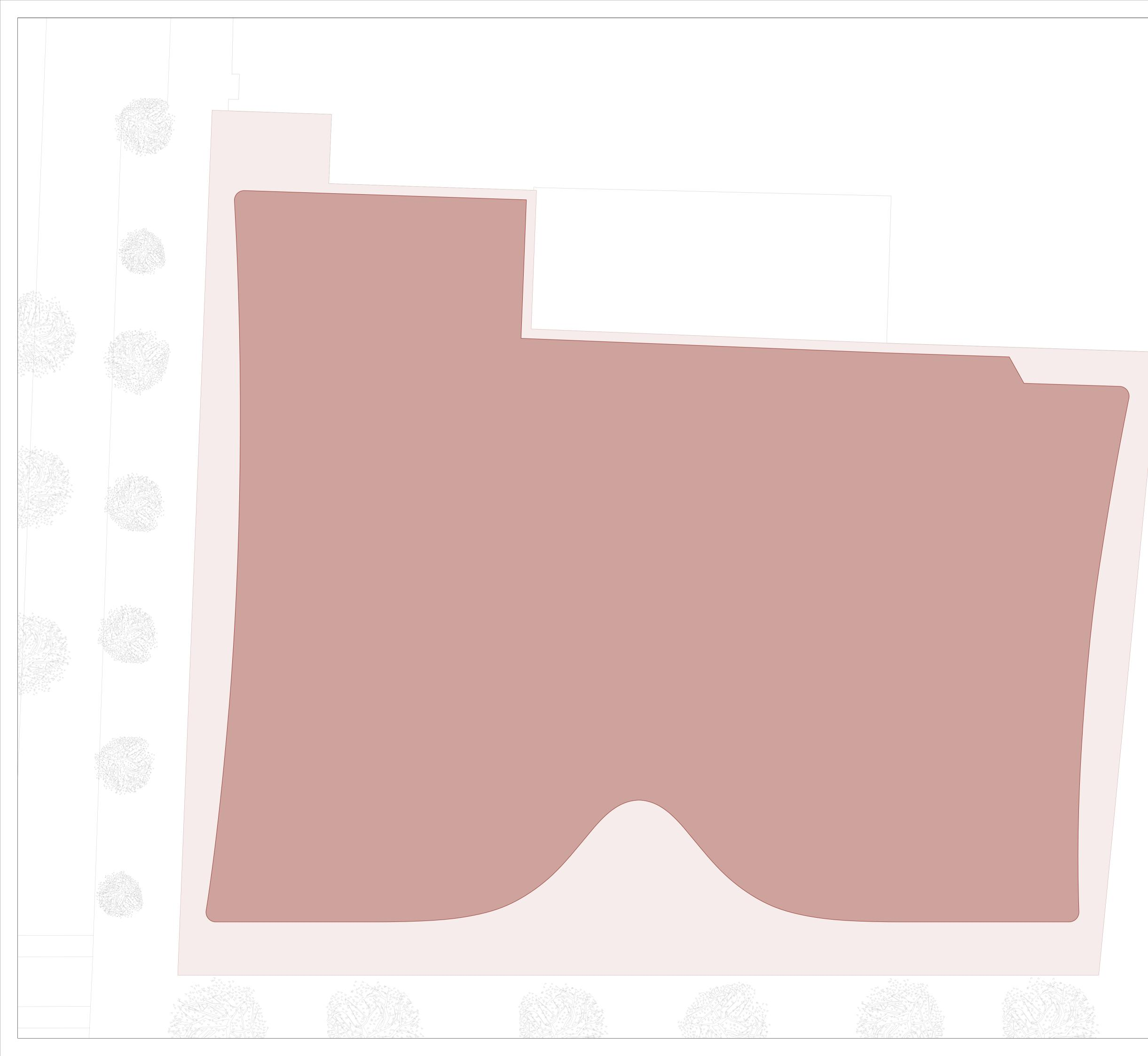
This document may be issued in an editable digital CAD format to enable others to use it as background information to make alterations and/or additions. In that instance the

This drawing is copyright Piercy&Company.

Do not scale from this drawing.

Drawings 'For Planning' to be read in conjuction with Piercy&Company Outline Scope of Works and Design& Access Statement

Disclaimer

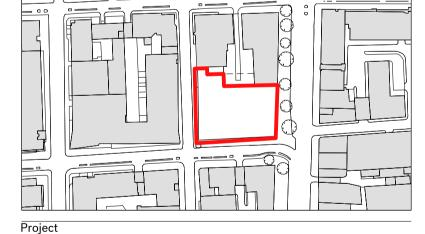




The Centro Building 39 Plender Street London NW1 0DT Telephone +44 (0)20 7427 9611

info@piercyandco.com
www.piercyandco.com

Client						
Derwent Lor	ndon					
Date 25/11/2020			Scale 1:100 at A1 1:200 at A3			
-		utling D				
Propose	d Level 8 O	utime P	an			
Propose Drawn AW	Checked		proved	_		
Drawn	Checked AN					
Drawn AW Drawing Sta	Checked AN			— Dwg No	Rev	





Rev Date Description

0 25/11/20 Issued for Planning



0m 1m 2m 5m

10m

Piercy&Company accepts no liability for either: any such alterations and/or additions to the background information by others; or any other changes made by others to the architectural content of the background information itself.

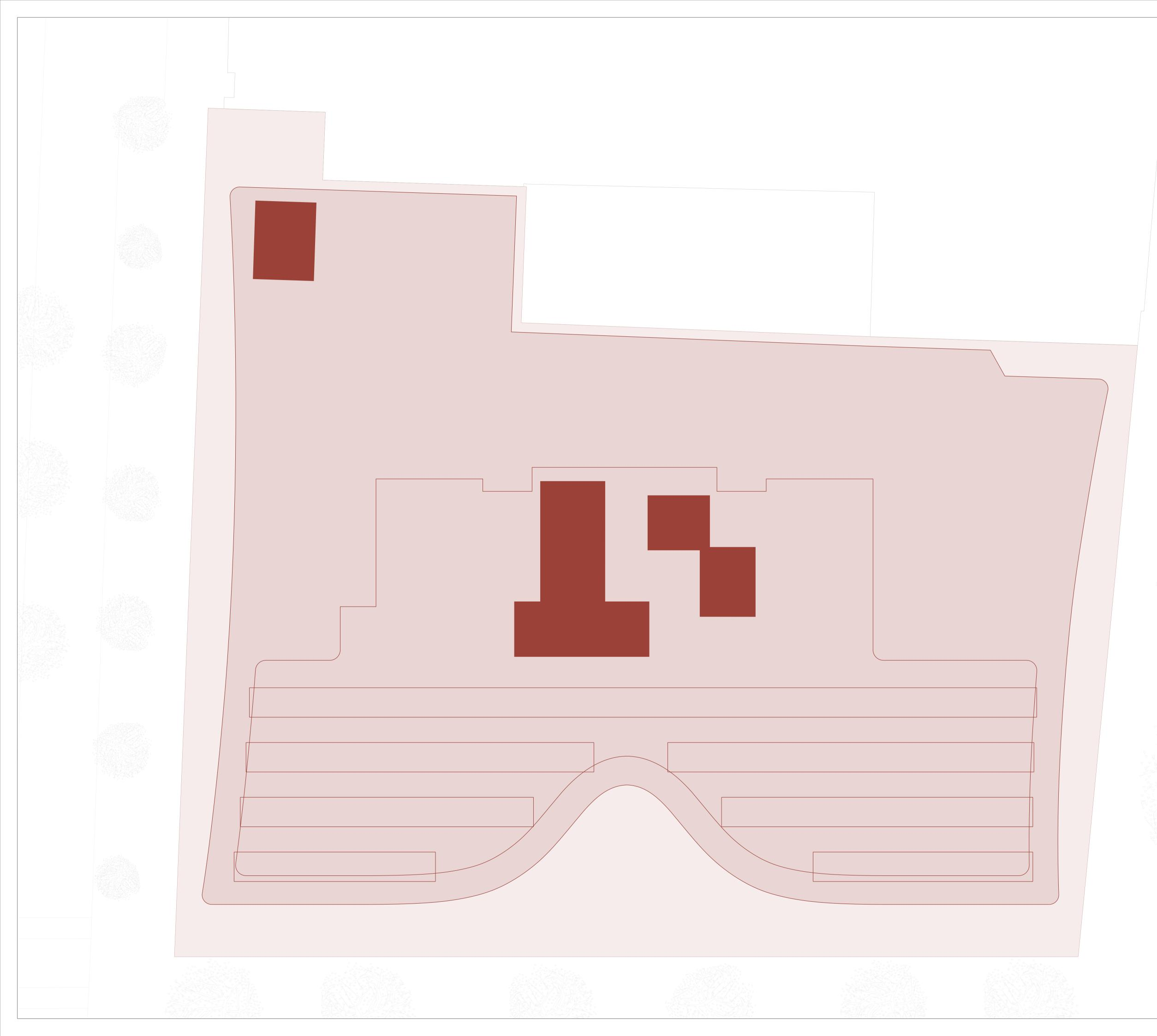
This document may be issued in an editable digital CAD format to enable others to use it as background information to make alterations and/or additions. In that instance the file will be accompanied by a PDF version as a record of the original file. It is for those parties making such alterations and/or additions to ensure that they make use of current background information.

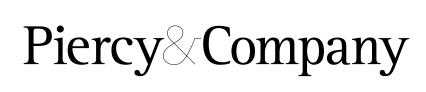
Disclaimer

architect.

This drawing is copyright Piercy&Company. Do not scale from this drawing. All dimensions and levels to be checked on site by the contractor and such dimensions to be his responsibility. Report all drawing errors, omissions and discrepancies to the

Drawings 'For Planning' to be read in conjuction with Piercy&Company Outline Scope of Works and Design& Access Statement





Disclaimer file will be accompanied by a PDF version as a record of the original file. It is for those parties making such alterations and/or additions to ensure that they make use of current background information. Piercy&Company accepts no liability for either: any such alterations and/or additions to the background information by others; or any other changes made by others to the architectural content of the background information itself. 0m 1m 2m 0 25/11/20 Issued for Planning Rev Date Description Project Client Derwent London Date 25/11/2020 Drawn AW Checked AN Drawing Status Planning Project Discipline 13538 A The Centro Building 39 Plender Street London NW1 0DT Telephone +44 (0)20 7427 9611

The Network Building Scale 1:100 at A1 1:200 at A3 Proposed Level 9 Outline Plan

Approved

Level Series Dwg No Rev LO9 07 109 0

info@piercyandco.com www.piercyandco.com



10m

5m

Drawings 'For Planning' to be read in conjuction with Piercy&Company Outline Scope of Works and Design& Access Statement

This document may be issued in an editable digital CAD format to enable others to use it as background information to make alterations and/or additions. In that instance the

and such dimensions to be his responsibility.


architect.

Report all drawing errors, omissions and discrepancies to the

All dimensions and levels to be checked on site by the contractor

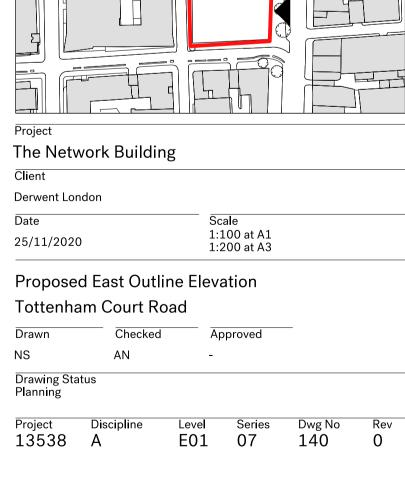
This drawing is copyright Piercy&Company. Do not scale from this drawing.

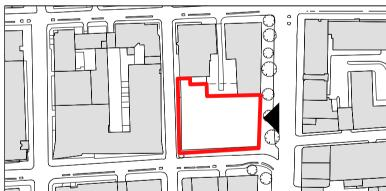
Notes





The Centro Building 39 Plender Street London NW1 0DT info@piercyandco.com www.piercyandco.com Telephone +44 (0)20 7427 9611





0m	1m	2m	Į	5m		10m

Drawings 'For Planning' to be read in conjuction with Piercy&Company Outline Scope of Works and Design& Access Statement

This document may be issued in an editable digital CAD

format to enable others to use it as background information to make alterations and/or additions. In that instance the file will be accompanied by a PDF version as a record of the original file. It is for those parties making such alterations and/or additions to ensure that they make use of current background information.

Piercy&Company accepts no liability for either: any such alterations and/or additions to the background information

by others; or any other changes made by others to the architectural content of the background information itself.

architect.

Disclaimer





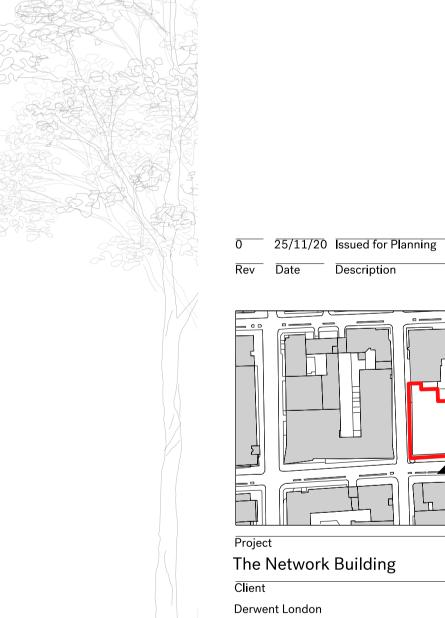
The Centro Building 39 Plender Street London NW1 0DT Telephone +44 (0)20 7427 9611

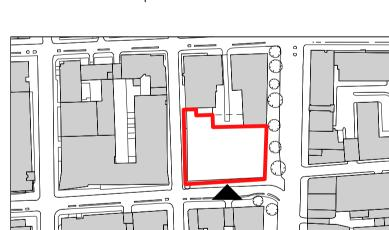
info@piercyandco.com www.piercyandco.com

Drawn	Checked		oproved		
NS	AN	-			
Drawing Sta Planning	itus				
Project 13538	Discipline A	Level E02	Series 07	Dwg No 141	Rev 0

Proposed South Outline Elevation - Howland Street

Derwent London	
Date	Scale
25/11/2020	1:100 at A1 1:200 at A3





by others; or any other changes made by others to the architectural content of the background information itself.									
0m	1m	2m		{	ōm				10

Disclaimer This document may be issued in an editable digital CAD format to enable others to use it as background information to make alterations and/or additions. In that instance the file will be accompanied by a PDF version as a record of the original file. It is for those parties making such alterations and/or additions to ensure that they make use of current background information.

Piercy&Company accepts no liability for either: any such alterations and/or additions to the background information

This drawing is copyright Piercy&Company. Do not scale from this drawing. All dimensions and levels to be checked on site by the contractor

Report all drawing errors, omissions and discrepancies to the

Drawings 'For Planning' to be read in conjuction with Piercy&Company Outline Scope of Works and Design& Access Statement

and such dimensions to be his responsibility.

architect.





Telephone +44 (0)20 7427 9611

The Centro Building 39 Plender Street London NW1 0DT	info@piercyandco.com www.piercyandco.com

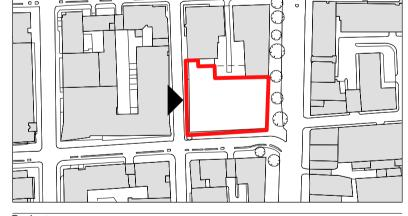
Drawn	Checked		oproved		
NS	AN	-			
Drawing Sta Planning	tus				
Project 13538	Discipline A	Level E03	Series 07	Dwg No 142	Rev 0

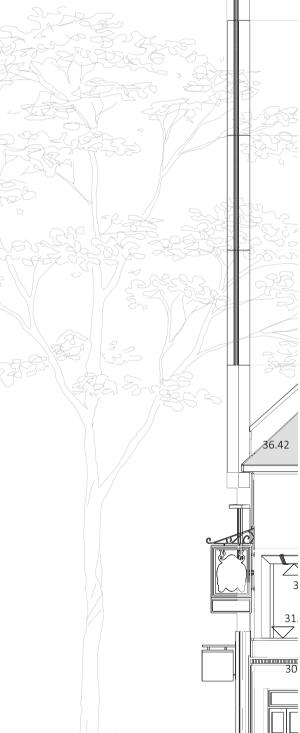
Proposed West Outline Elevation - Whitfield Street

Derwent London	
Date	Scale
25/11/2020	1:100 at A1 1:200 at A3



The Network Building





0 25/11/20 Issued for Planning Rev Date Description

format to enable others to use it as background information to make alterations and/or additions. In that instance the file will be accompanied by a PDF version as a record of the original file. It is for those parties making such alterations and/or additions to ensure that they make use of current background information.

This drawing is copyright Piercy&Company. Do not scale from this drawing.

and such dimensions to be his responsibility.

Piercy&Company accepts no liability for either: any such alterations and/or additions to the background information by others; or any other changes made by others to the architectural content of the background information itself.

0m	1m	2m	5m	10m

VIEWING CORRIDOR

Drawings 'For Planning' to be read in conjuction with Piercy&Company Outline Scope of Works and Design& Access Statement Disclaimer This document may be issued in an editable digital CAD

All dimensions and levels to be checked on site by the contractor

Report all drawing errors, omissions and discrepancies to the

Notes

architect.