## **GENERAL NOTES:**

→ Exg Stud

Section 2-2

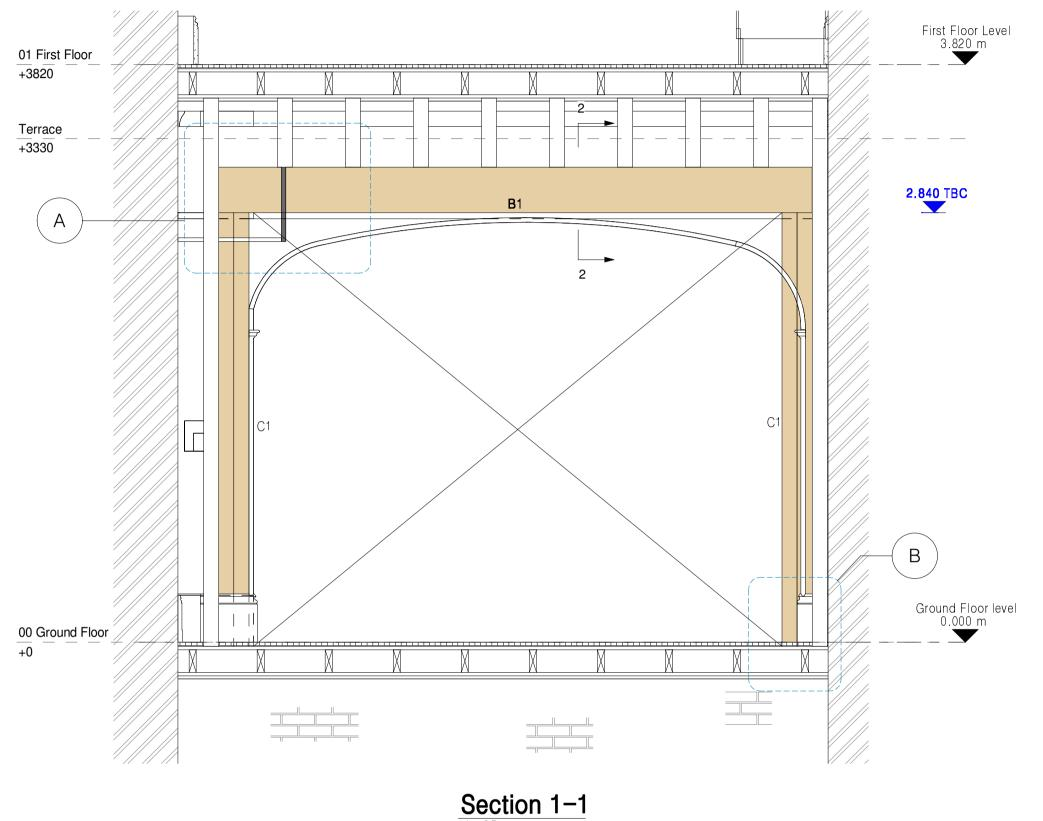
Expamet BAT AB1006060
Brackets nailed to studs +
B1 Beam

M10 Bolt (1No Top + 1 No Midheight)

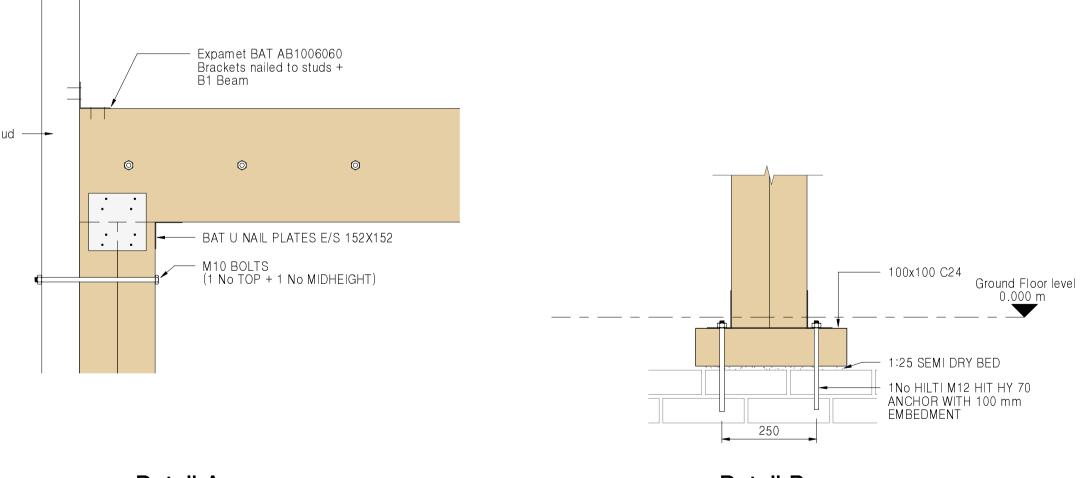
- Do not scale this drawing in either paper or digital form. Use figured dimensions only.
   All 'Ross & Partners' drawings to be read in conjunction with all relevant Architect's drawings and any discrepancies reported to all relevant parties.
   This drawing is to be read in conjunction with other 'Ross & Partners' drawings and 'Ross & Partners' Structural Specification documents and any discrepancies reported to all relevant parties.
   Setting out will be in accordance with the Architect's dimensions and as discussed and agreed between Client, Contractor and the Architects and any discrepancies reported to all relevant parties.
   For General Notes refer to drawings:

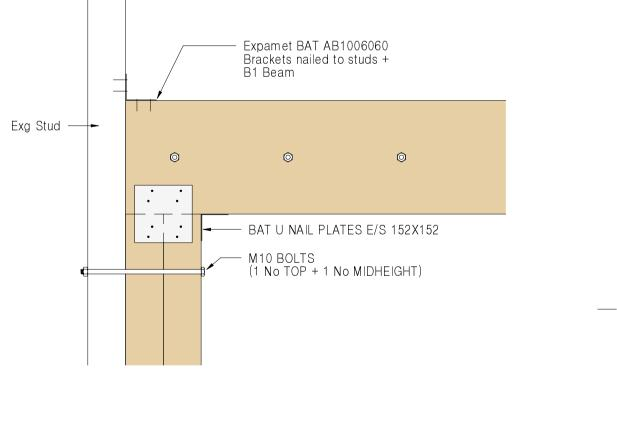
   2020-RP-XX-XX-FN-S-0001
   2020-RP-XX-XX-FN-S-0002
   2020-RP-XX-XX-FN-S-0003

LEGENI	LEGEND				
B1	2No 47x300 C24 TIMBERS BOLTED TOGETHER WITH M10 - 300 c/c				
C1	2No 100x100 C24 POSTS				





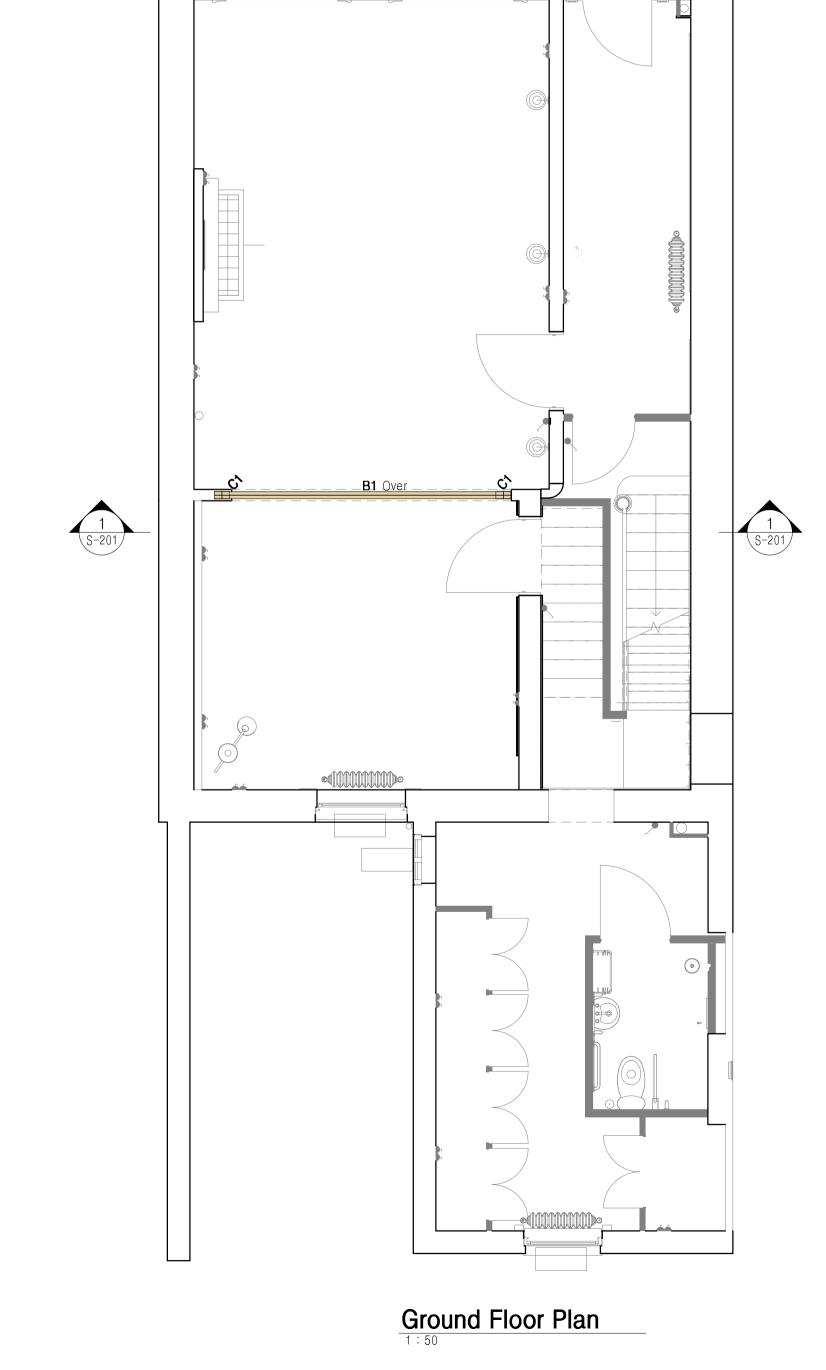




Detail A



1	P01	AA		Stage 2 Issu	е	202	0 0 7
No.	Rev.	Ву		Description			ate
CLIENT	Г		UNIVERS LONDON	ITY C	OLLEG	E	
PROJE	CT MANA	GER					_
ARCHI	TECT		SAUNDEI ARCHITE		STON		
M+E E	NGINEER						
1		ck St	ROSS ng Civil & treet, Clerkenwel V 3NU	Struc	tural E		50
JOB TI	TLE		GAMMA				
DRG TI	ITLE		PROPOSI PLAN,				_
			SECTION	2 AINT	DEIA	AILS	
DRN:	AA		SECTION  CHKD: MO'R	DATE:	JULY 202		
	AA <sup>S:</sup> PREL		снко: МО'В	DATE:	JULY 202		
STATU	S: PREL	IMIN <i>A</i>	снко: МО'В	SCALE:	JULY 202 As indica	20	=



**•** • • • • •