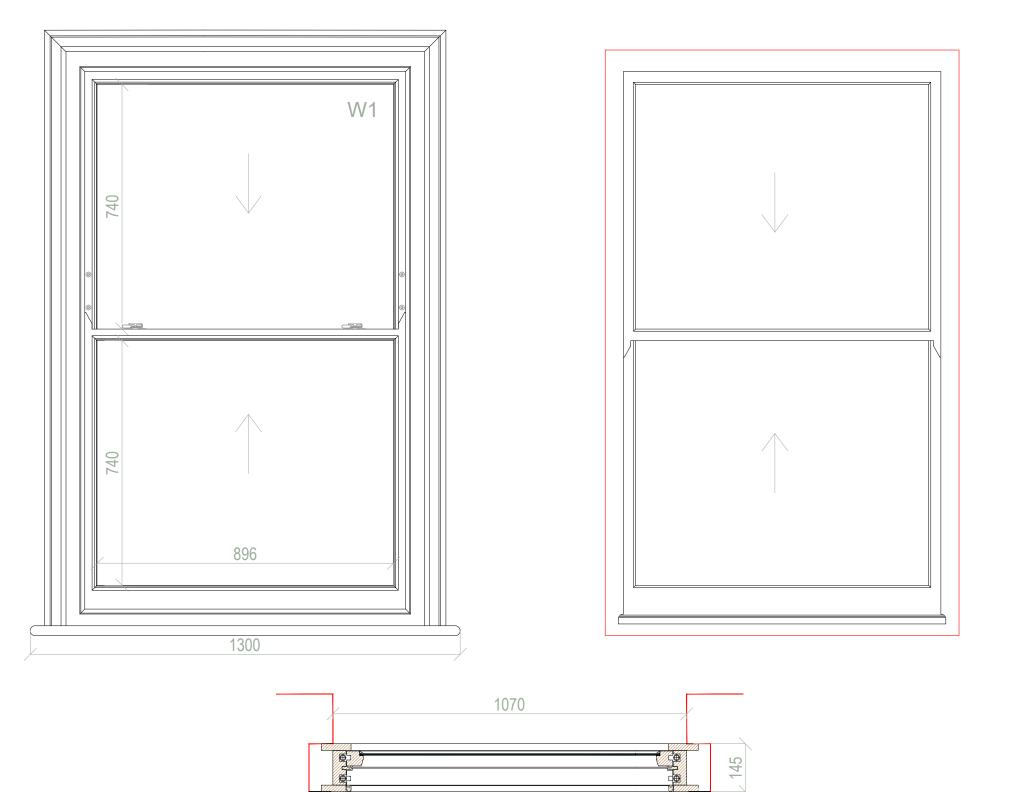
VIEW FROM THE INSIDE

VIEW FROM THE OUTSIDE



960

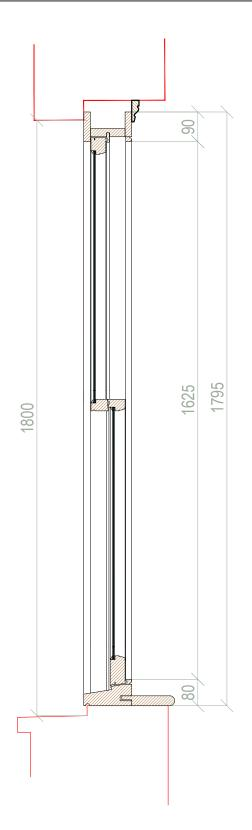
1140

SPRING ASSISTED SASH WINDOW - Kitchen (rear)

Single glazed. White GLAZING:

PAINT:

ALL DIMENSIONS TO BE CHECKED ON SITE BEFORE COMMENCING WORK. NO DIMENSIONS TO BE SCALED FROM THIS DRAWING. If this drawing or any part thereof is used for any purpose other than assessing the design and/or specification of Ayrton Bespoke Ltd without the express written permission of Ayrton Bespoke Ltd, a fee will be charged being the actual cost of production of the drawing or its value to the user, whichever is the greater.		
Project 10058 — Jin Wang	Drawn By Mindaugas Kazeva	Scale 1:10 @ A3
Element Sash window	Date 15/10/2019	Chkd By



SPRING ASSISTED SASH WINDOW - Kitchen (rear)

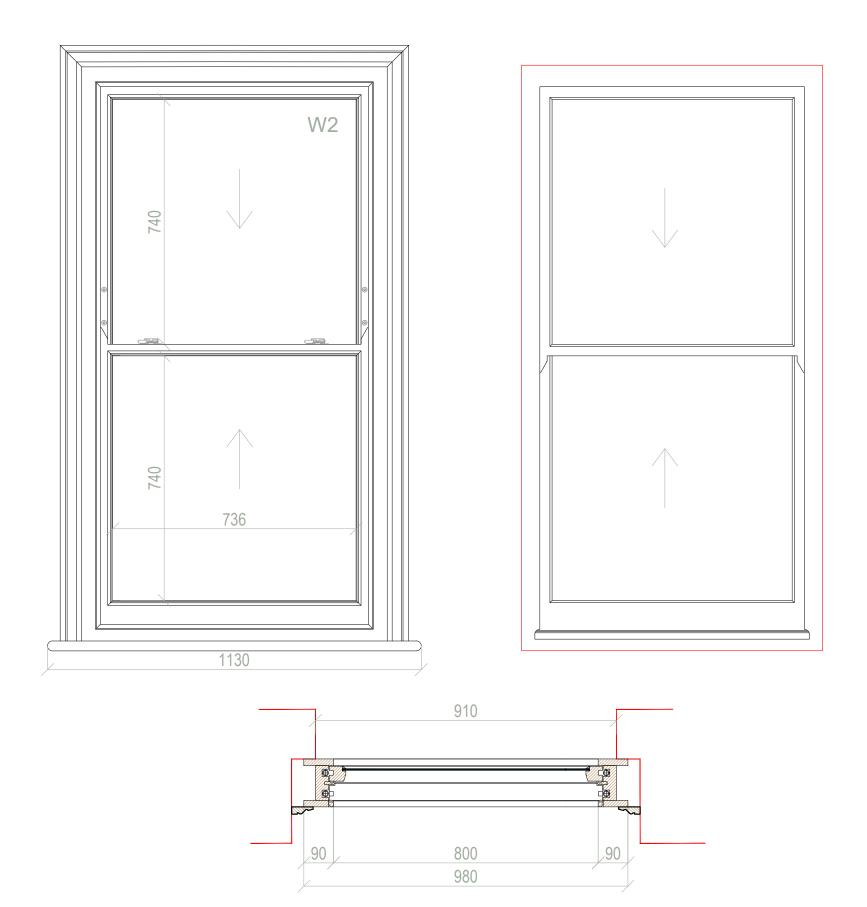
Single glazed. White GLAZING:

PAINT:

1:20 400mm 800mm 1200mm 1600mm 2000mm 400mm

VIEW FROM THE INSIDE

VIEW FROM THE OUTSIDE





ALL DIMENSIONS TO BE CHECKED ON SITE BEFORE COMMENCING WORK. NO DIMENSIONS TO BE SCALED FROM THIS DRAWING. If this drawing or any part thereof is used for any purpose other than assessing the design and/or specification of Ayrton Bespoke Ltd without the express written permission of Ayrton Bespoke Ltd, a fee will be charged being the actual cost of production of the drawing or its value to the user, whichever is the greater.			
Project 10058 — Jin Wang	Drawn By Mindaugas Kazeva	Scale 1:10 @ A3	
Element Sash window	Date 15/10/2019	Chkd By	

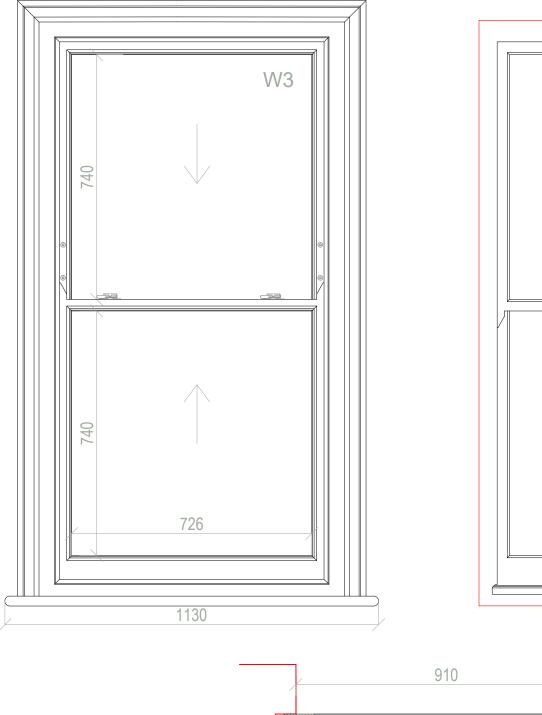
SPRING ASSISTED SASH WINDOW - Lounge (rear)

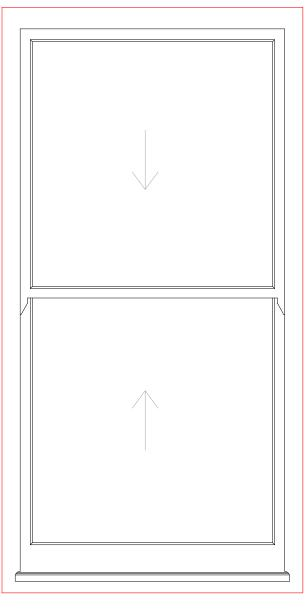
GLAZING: Single glazed. PAINT: White

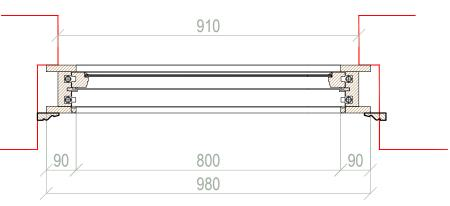
1:20 400mm 0 400mm 800mm 1200mm 1600mm 2000mm

VIEW FROM THE INSIDE

VIEW FROM THE OUTSIDE







AYRTON WINDOWS & DOORS

AYRTON WINDOWS & DOORS
The Showroom 406-408 Merton Road, SW18 5AD, Wandsworth
Tel-(020)-8877-8920
e-mail-enquiries@ayrtonbespoke.co.uk

ALL DIMENSIONS TO BE CHECKED ON SITE BEFORE COMMENCING WORK. NO DIMENSIONS TO BE SCALED FROM THIS DRAWING. If this drawing or any part thereof is used for any purpose other than assessing the design and/or specification of Ayrton Bespoke Ltd without the express written permission of Ayrton Bespoke Ltd, a fee will be charged being the actual cost of production of the drawing or its value to the user, whichever is the greater.		
Project	Drawn By	Scale
′ 10058 — Jin Wang	Mindaugas Kazeva	1 1 10 @

10058 - Jin Wang

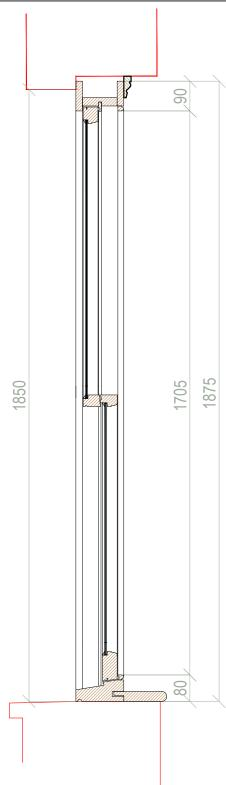
Mindaugas Kazeva

1:10 @ A3

Element

Date

15/10/2019



SPRING ASSISTED SASH WINDOW - Lounge (rear)

GLAZING: Single glazed.

400mm

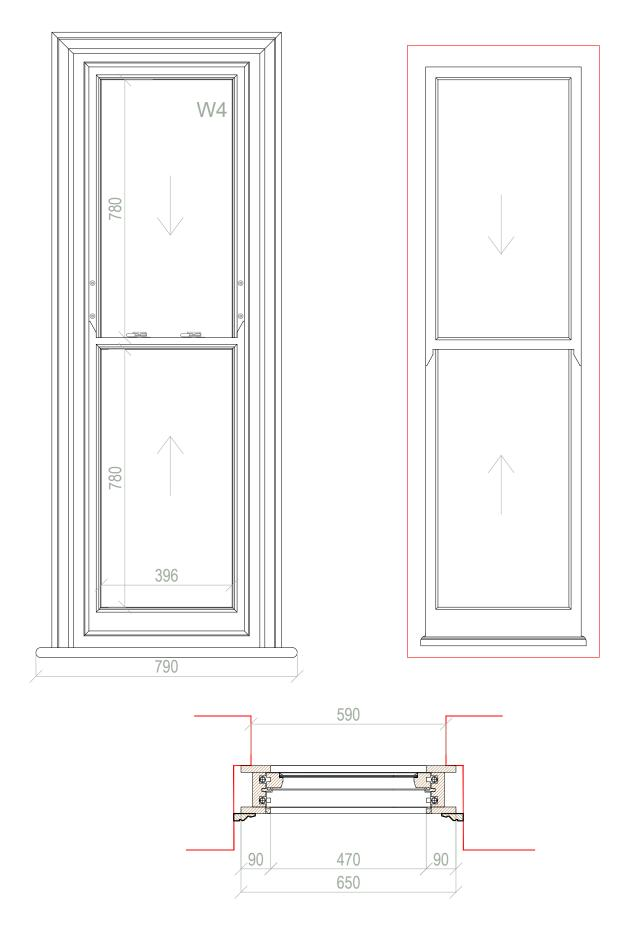
PAINT: White

400mm

800mm 1200mm 1600mm 2000mm

VIEW FROM THE INSIDE

VIEW FROM THE OUTSIDE





ALL DIMENSIONS TO BE CHECKED ON SITE BEFORE COMMENCING WORK. NO DIMENSIONS TO BE SCALED FROM THIS DRAWING. If this drawing or any part thereof is used for any purpose other than assessing the design and/or specification of Ayrton Bespoke Ltd without the express written permission of Ayrton Bespoke Ltd, a fee will be charged being the actual cost of production of the drawing or its value to the user, whichever is the greater.		
Project 10058 — Jin Wang	Drawn By Mindaugas Kazeva	Scale 1:10 @ A3
Element Sash window	Date 15/10/2019	Chkd By

SPRING ASSISTED SASH WINDOW - Lounge (rear)

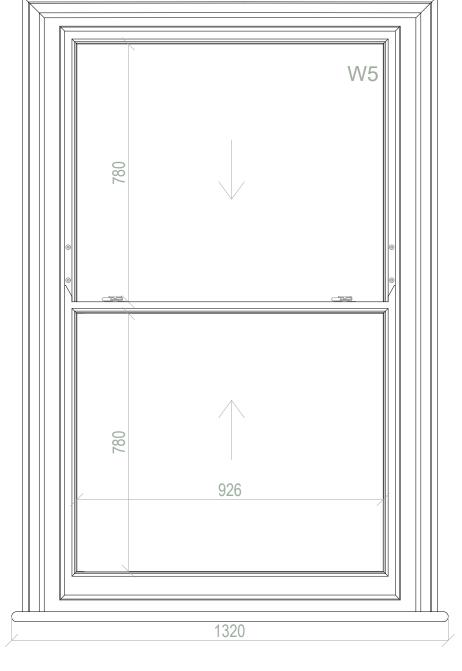
GLAZING: Single glazed.

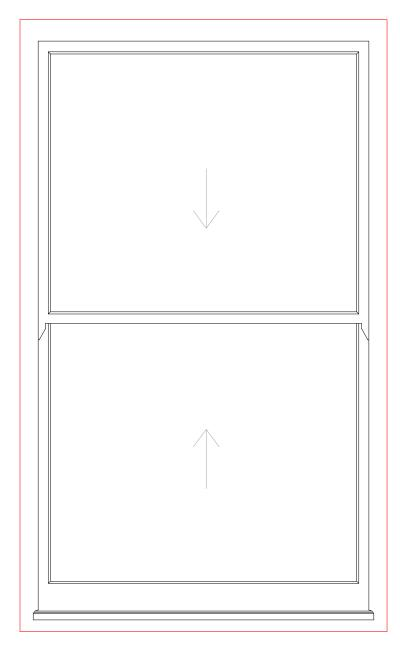
PAINT: White

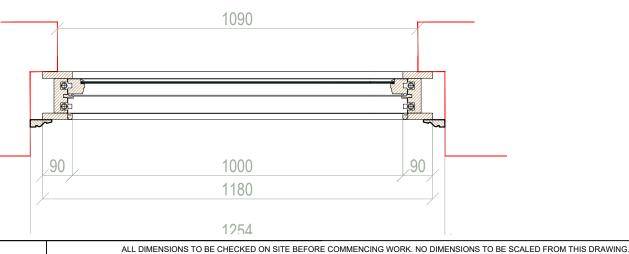
400mm 1200mm 1600mm 2000mm 400mm 800mm

VIEW FROM THE INSIDE

VIEW FROM THE OUTSIDE

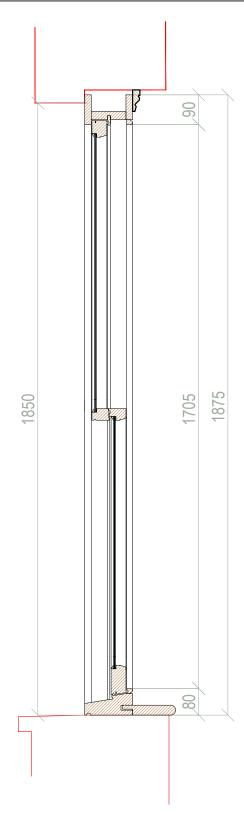






	If this drawing or any part thereof is used for any purpose other than assessing the design and/or specification of Ayrton Bespoke Ltd without the express written permission of Ayrton Bespoke Ltd, a fee will be charged being the actual cost of production of the drawing or its value to the user, whichever is the greater.			
roject	10050	lin Wana	Drawn By	Scale

a local mass statistics to the action of the		
	Drawn By Mindaugas Kazeva	Scale 1:10 @ A3
lement		Chkd By
Sash window	15/10/2019	



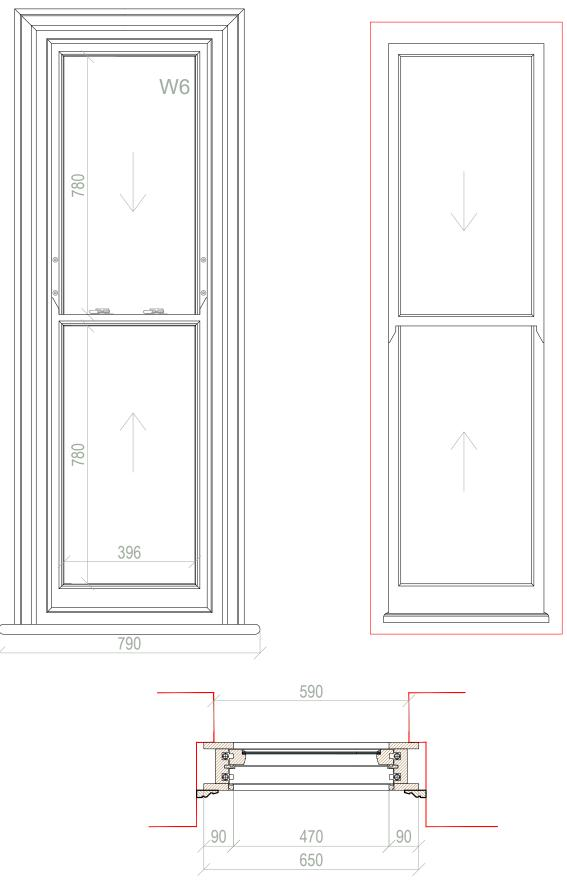
SPRING ASSISTED SASH WINDOW - Lounge (rear)

GLAZING: Single glazed.

PAINT: White

VIEW FROM THE INSIDE

VIEW FROM THE OUTSIDE





If this drawing or any part thereof is used for any purpose other than asse	DRE COMMENCING WORK. NO DIMENSIONS TO BE SCALED F ssing the design and/or specification of Ayrton Bespoke Ltd without the express written pall cost of production of the drawing or its value to the user, whichever is the greater.	
Project 10058 — Jin Wang	Drawn By Mindaugas Kazeva	Scale 1:10 @ A3
Element Sash window	Date 15/10/2019	Chkd By

SPRING ASSISTED SASH WINDOW - M. Bedroom (front)

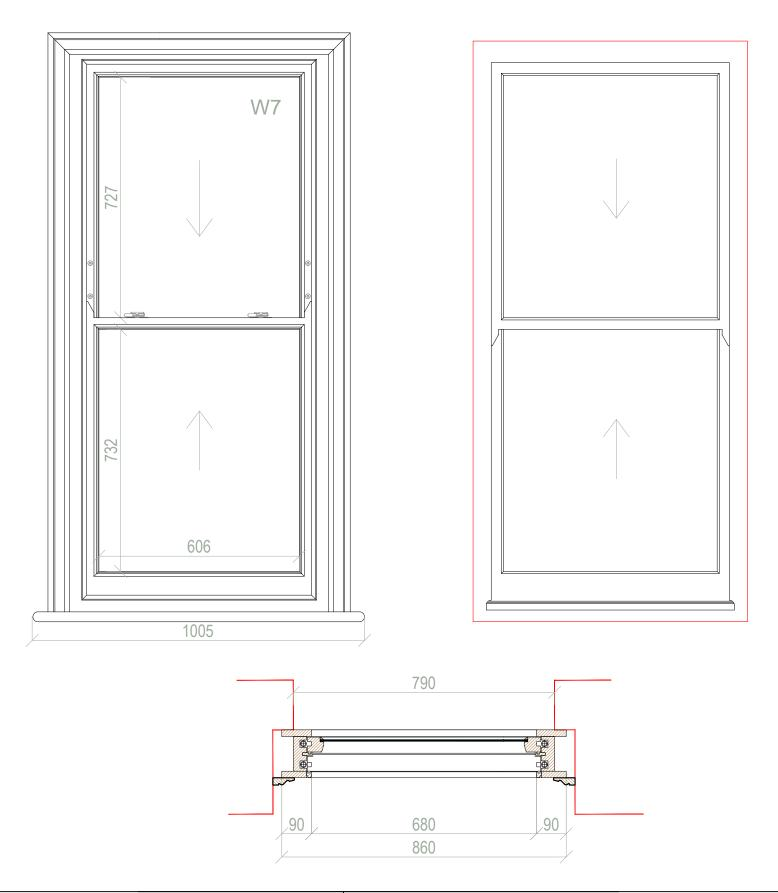
GLAZING: Single glazed.

PAINT: White

1:20 400mm 0 400mm 800mm 1200mm 1600mm 2000mm

VIEW FROM THE INSIDE

VIEW FROM THE OUTSIDE



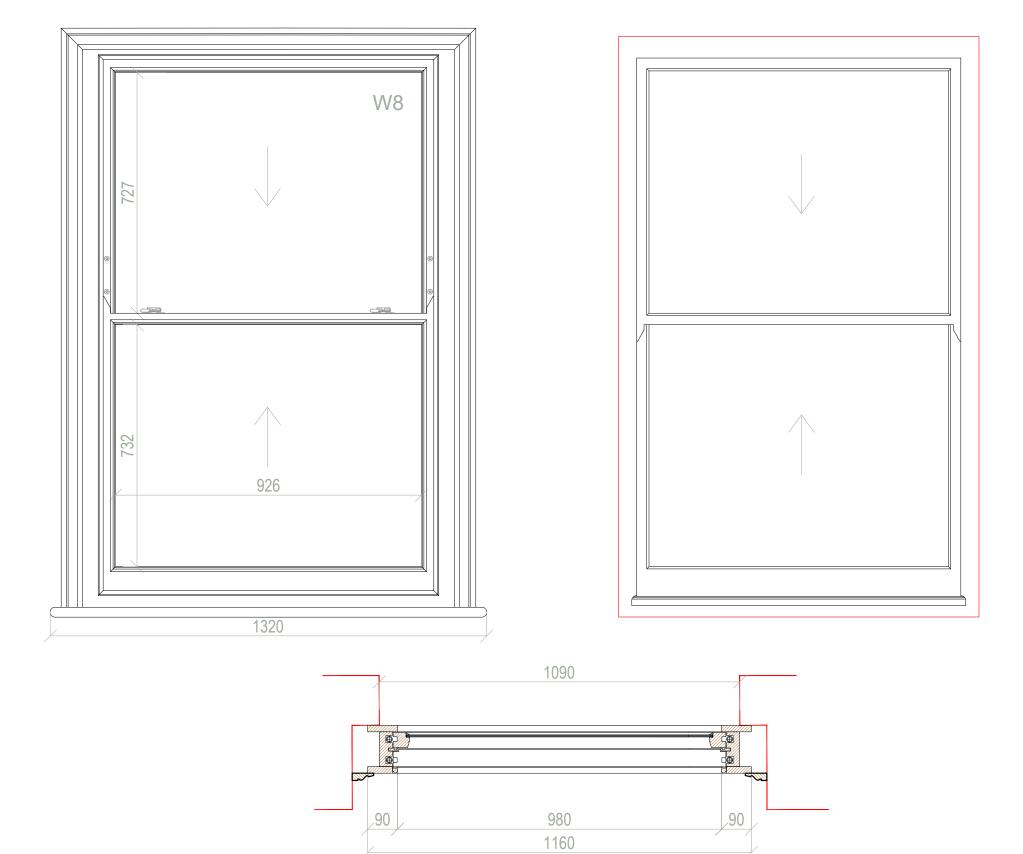


ALL DIMENSIONS TO BE CHECKED ON SITE BEFORE COMMENCING WORK. NO DIMENSIONS TO BE SCALED FROM THIS DRAWING.
If this drawing or any part thereof is used for any purpose other than assessing the design and/or specification of Ayrton Bespoke Ltd without the express written permission of Ayrton Bespoke Ltd,
a fee will be charged being the actual cost of production of the drawing or its value to the user, whichever is the greater.

a fee will be charged being the actual cost of production of the drawing or its value to the user, whichever is the greater.		
Project 10058 — Jin Wang	Drawn By Mindaugas Kazeva	Scale 1:10 @ A3
Element Sash window	Date 15/10/2019	Chkd By

VIEW FROM THE INSIDE

VIEW FROM THE OUTSIDE



SPRING ASSISTED SASH WINDOW - M. Bedroom (front)

GLAZING: Single glazed.

PAINT: White

1:20 400mm 0 400mm 800mm 1200mm 1600mm 2000mm

AYRTON WINDOWS & DOORS

ALL DIMENSIONS TO BE CHECKED ON SITE BEFORE COMMENCING WORK. NO DIMENSIONS TO BE SCALED FROM THIS DRAWING. If this drawing or any part thereof is used for any purpose other than assessing the design and/or specification of Ayrton Bespoke Ltd without the express written permission of Ayrton Bespoke Ltd, a fee will be charged being the actual cost of production of the drawing or its value to the user, whichever is the greater.		
Project 10058 — Jin Wang	Drawn By Mindaugas Kazeva	Scale 1:10 @ A3
Element Sash window	Date 15/10/2019	Chkd By

SPRING ASSISTED SASH WINDOW - M. Bedroom (front)

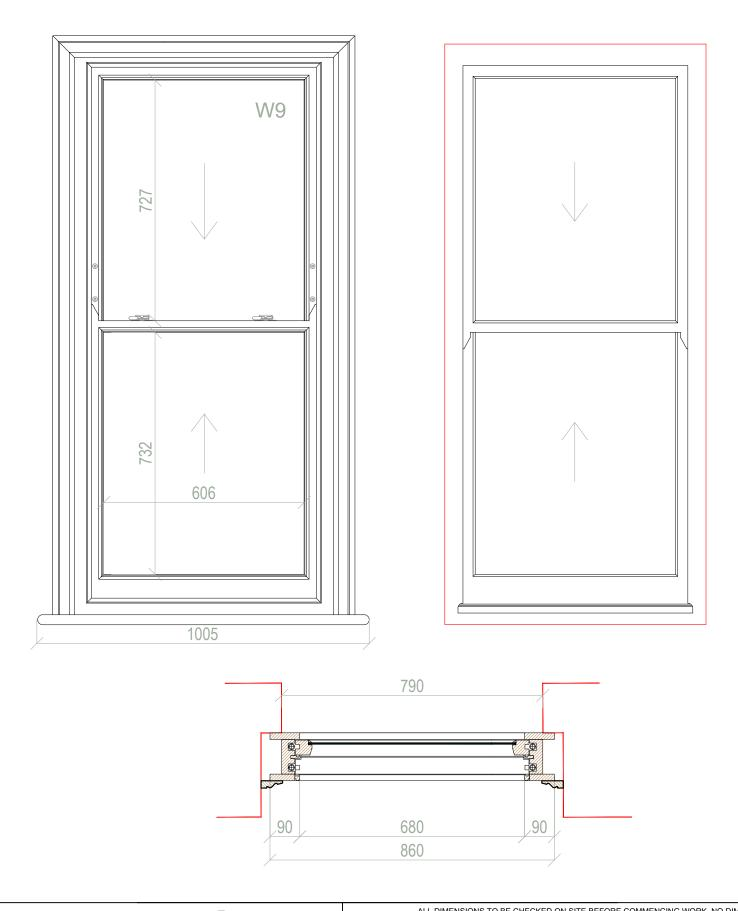
Single glazed. White GLAZING:

PAINT:

800mm 400mm 1200mm 1600mm 2000mm 400mm

VIEW FROM THE INSIDE

VIEW FROM THE OUTSIDE



AY	RTON
	WINDOWS & DOORS

	ALL DIMENSIONS TO BE CHECKED ON STE BEFORE COMMENCING WORK. NO DIMENSIONS TO BE SCALED FROM THIS DRAWING. If this drawing or any part thereof is used for any purpose other than assessing the design and/or specification of Ayroton Bespoke Ltd without the express written permission of Ayroton Bespoke Ltd, a fee will be charged being the actual cost of production of the drawing or its value to the user, whichever is the greater.				
iect		Drawn By	Scale		

	Drawn By Mindaugas Kazeva	Scale 1:10 @ A3
		Chkd By
Sash window	15/10/2019	

SPRING ASSISTED SASH WINDOW - Snug (front)

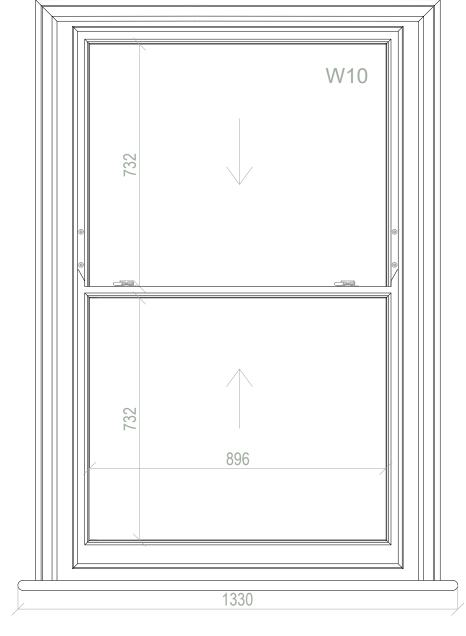
GLAZING: Single glazed.

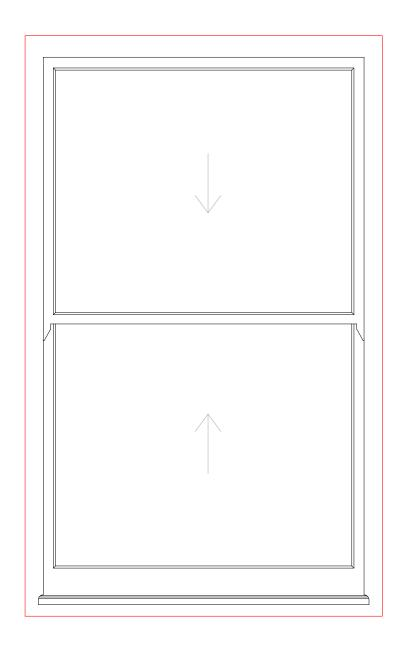
PAINT: White

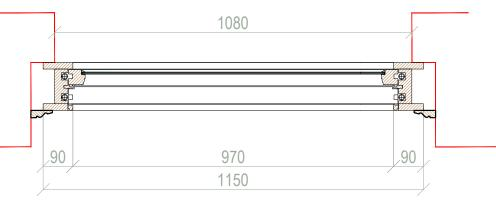
1:20 400mm 800mm 1200mm 1600mm 2000mm 400mm

VIEW FROM THE INSIDE

VIEW FROM THE OUTSIDE







Sash window



ALL DIMENSIONS TO BE CHECKED ON SITE BEFORE COMMENCING WORK. NO DIMENSIONS TO BE SCALED FROM THIS DRAWING. If this drawing or any part thereof is used for any purpose other than assessing the design and/or specification of Ayrton Bespoke Ltd without the express written permission of Ayrton Bespoke Ltd, a fee will be charged being the actual cost of production of the drawing or its value to the user, whichever is the greater.			
Project 10058 — Jin Wang	Drawn By Mindaugas Kazeva	Scale 1:10 @ A3	
Element Sash window	Date 15/10/2019	Chkd By	

SPRING ASSISTED SASH WINDOW - Spare bedroom (front)

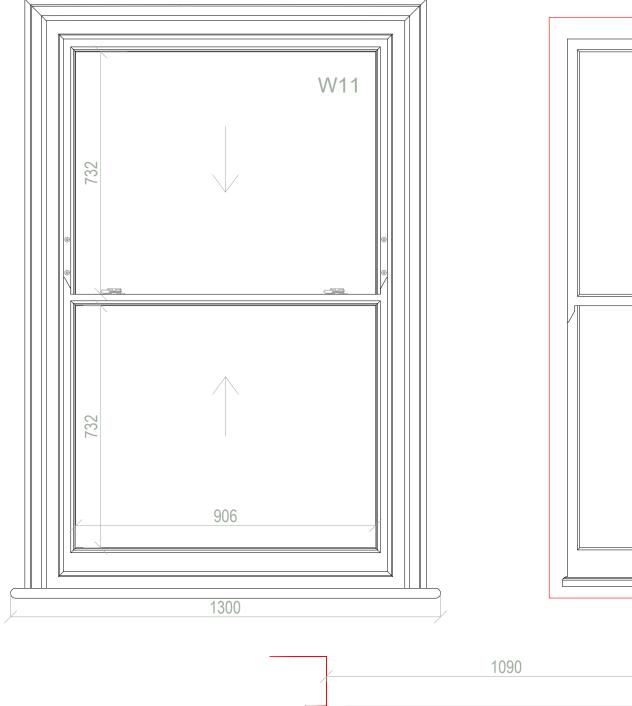
GLAZING: Single glazed.

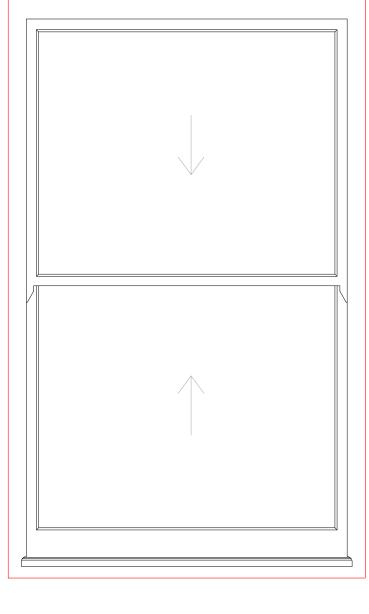
PAINT: White

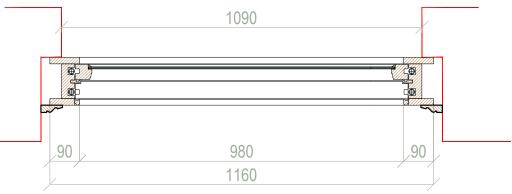
1:20 400mm 0 400mm 800mm 1200mm 1600mm 2000mm

VIEW FROM THE INSIDE

VIEW FROM THE OUTSIDE







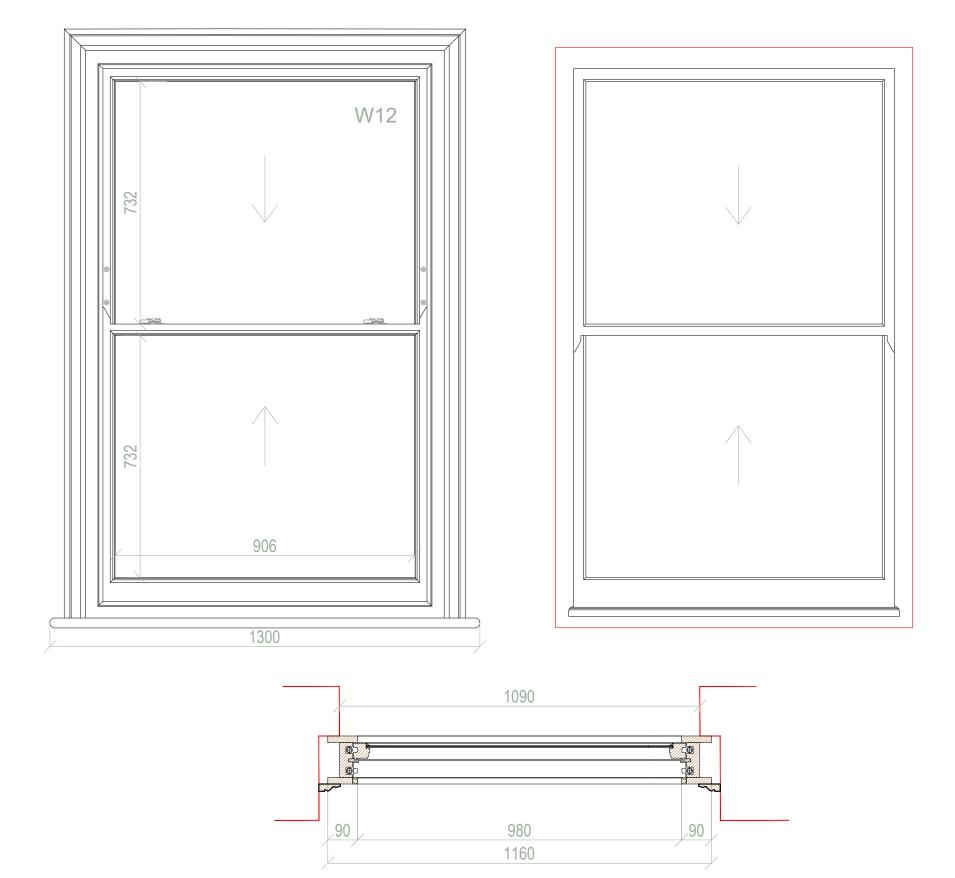
AYRTON WINDOWS & DOORS

ALL DIMENSIONS TO BE CHECKED ON SITE BEFORE COMMENCING WORK. NO DIMENSIONS TO BE SCALED FROM THIS DRAWING. If this drawing or any part thereof is used for any purpose other than assessing the design and/or specification of Ayrton Bespoke Ltd without the express written permission of Ayrton Bespoke Ltd, a fee will be charged being the actual cost of production of the drawing or its value to the user, whichever is the greater.			
Project	lin Wana	Drawn By	Scale

1 100E0 1'- W	Drawn By Mindaugas Kazeva	Scale 1:10 @ A
Element		Chkd By
Sash window	15/10/2019	

VIEW FROM THE INSIDE

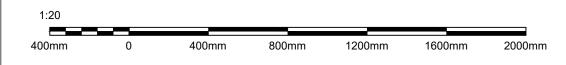
VIEW FROM THE OUTSIDE



SPRING ASSISTED SASH WINDOW - Spare bedroom (front)

GLAZING: Single glazed.

PAINT: White



AYRTON WINDOWS & DOORS

ALL DIMENSIONS TO BE CHECKED ON SITE BEFORE COMMENCING WORK. NO DIMENSIONS TO BE SCALED FROM THIS DRAWING. If this drawing or any part thereof is used for any purpose other than assessing the design and/or specification of Ayrton Bespoke Ltd without the express written permission of Ayrton Bespoke Ltd, a fee will be charged being the actual cost of production of the drawing or its value to the user, whichever is the greater.			
Project 10058 — Jin Wang	Drawn By Mindaugas Kazeva	Scale 1:10 @ A3	
Element Sash window	Date 15/10/2019	Chkd By	

