

15




New cable to be installed alongside the path of the existing cable along the roof as indicated above.



New cable to be installed alongside the path of the existing cable along the roof as indicated above.



New cable to be installed alongside the path of the existing cable along the roof as indicated above.



New cable to be installed alongside the path of the existing cable along the roof as indicated above, before turning at the wall and running past the communications room.

Notes

14

EXTERNAL CIVILS
Existing duct route

Existing Chamber
Existing Duct entry
New Duct entry
New duct route
New chamber
Existing Street Cabinet
New Street Cabinet

New Street Cabinet

EXTERNAL CABLING

New cable route in existing duct

1 No Fibre opticable to be Installed in existing duct

Key:

red box filled red circle filled red circle half filled dotted red line red box half filled red triangle filled red triangle half filled

Solid red line for duct

route and labelled to show new fibre length

blue square + cross

blue square (empty)

blue box half filled

blue box filled

INTERNAL - Floor Plan/photographic schedule
Existing rack or equipment housing
(aerial view)
New rack or equipment housing

(aerial view) New Building Flexibility Point

New Building Flexibility Poin

Existing Building Flexibility Point

New Customer termination point

New cable route (labelled as required)

NORTH ARROW

16

blue box hatched

- dotted blue line

A

UNMAINTAINED COPY FOR INFORMATION ONLY LATEST REVISION HELD BY DRAWING OFFICE

THIS DRAWING IS NOT TO SCALE

Issue	Date	Dept	Order No	DRN	CHKD
1	25/02/2020	FS	Q6369632-1-1		



Vodafone Limited (No 01471587) registered office is at Vodafone House, The Connection, Newbury, Berkshire, RG14 2FN

Job Titl

Willing House, 356-364 Grays Inn Road, London, WC1X 8BH

Drawing Title

Cable Proposals

Drawn	Date	Checked		Date	
Ben Hargreaves	25/02/2020				
Drawing No	Sheet No				
Q636963	4	of	5		