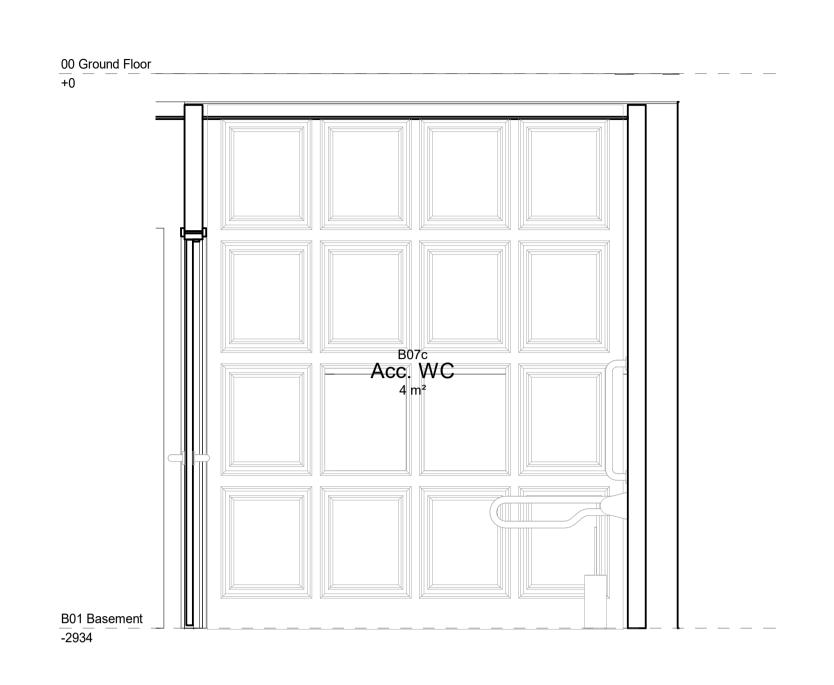
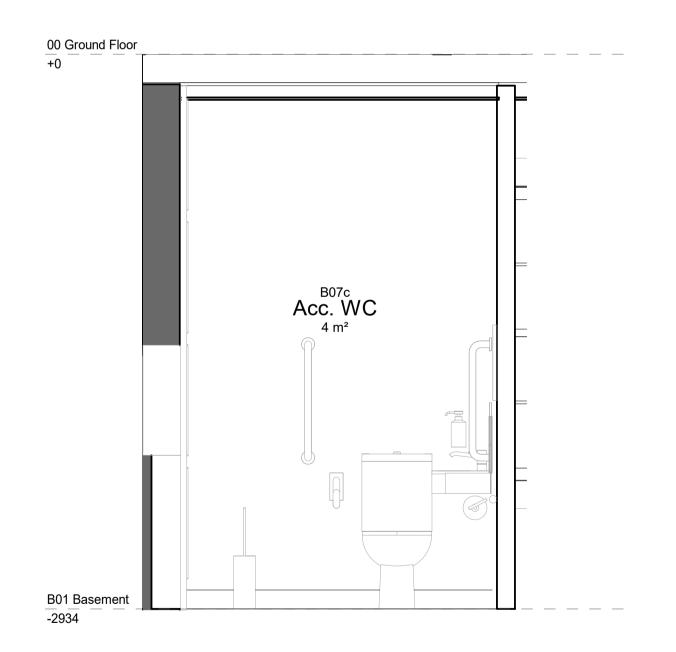


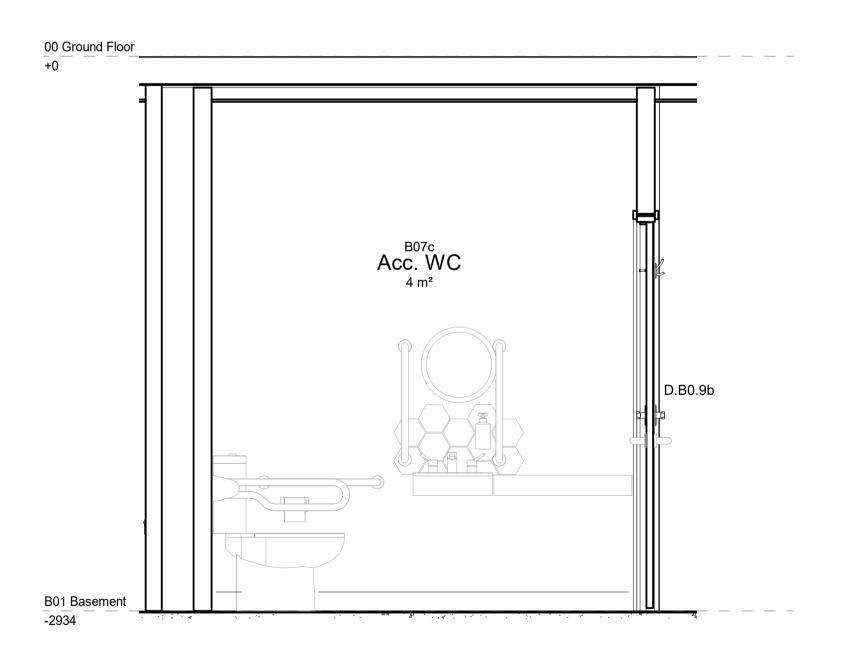
1 B07c Acc. WC - Proposed Room Elev. A Scale 1:20



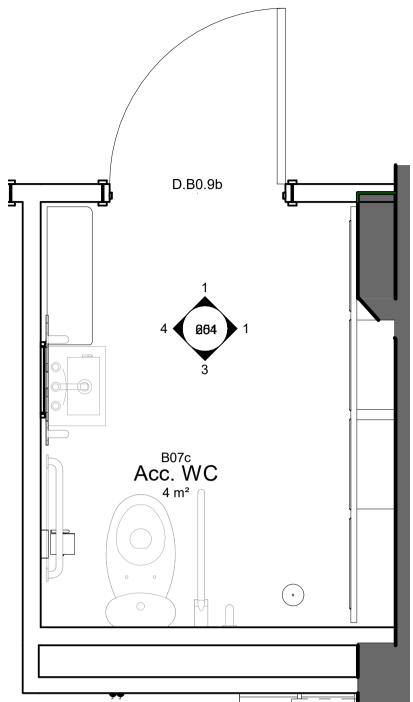
2 B07c Acc. WC - Proposed Room Elev. B Scale 1:20



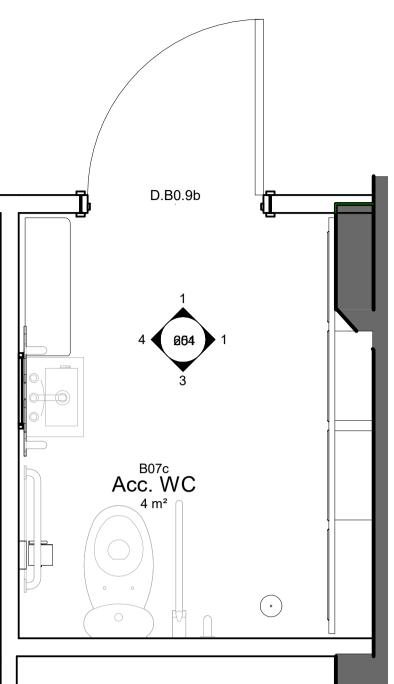
3 B07c Acc. WC - Proposed Room Elev. C Scale 1:20



4 B07c Acc. WC - Proposed Room Elev. D Scale 1:20



**B07c Accessible WC - Proposed Room Plan** Scale 1:20



				P4	Updated Planning Issue	03/09/20	SBA	RJB
1:20 2 0.4 0.6	6 1m			P3 P2 P1 No.	Planning Issue Stage 4 Stage 2 Issue	27/08/20 27/08/20 21/08/20 27/07/20 Date	SBA SBA SBA	RJB RJB AA RJB Auth
Saunders Boston Architects				University College London				
			14 Endsleigh Street					
			B07c Accessible WC					
n Gate House, 119 Nev idge CB5 8HA 3 367733 saundersboston.co.uk	vmarket Road,	The Quay, I T:01392 34	ntor, The Gallery, King's Wharf Exeter EX2 4AN 8627 ersboston.co.uk					
	STAGE	Ξ4		Scale 1:	20 @A1	Revision	P4	ļ
Code <b>802</b>	Drawn SBA Checked JRB		Date 07/10/20 Suitability Code	project			mber 254	

All dimensions to be verified on site by GENERAL CONTRACTOR prior to any work, setting out or shop drawings being prepared.

© copyright SAUNDERS BOSTON LIMITED. All rights reserved.
This drawing remains the property of SAUNDERS BOSTON LIMITED at all times and may not be reproduced or copied in whole or in part without their prior written consent.

The contractor not to scale the drawings. Work to figured dimensions only.

This drawing and related specifications are for use only in the stated location.

where appropriate, to an approved method statement.

Refer to finishes dwgs 1802-XX-ZZ-DR-A-030, 1802-XX-ZZ-DR-A-031, 1802-XX-ZZ-DR-A-035, 1802-XX-ZZ-DR-A-036

Refer to Joinery dwgs 1802-XX-ZZ-DR-A-600 to 616

Notes

This drawing is to be read in conjunction with all other Consultants drawings and specifications.

6 Drainage has not been surveyed and any/all pipe locations and below ground drainage runs are indicative.

It is assumed that all works will be carried out by a competent contractor who will be working,