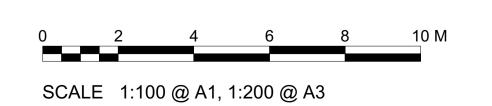
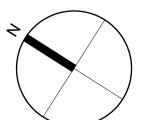



CORE AND PLANT ROOM PLAN SCALE 1:200 @ A3







Do not scale from this drawing.

Internal layouts are indicative only.

Check drawing on receipt and immediately report any discrepancies to the Architect.

Verify all dimensions and levels on site prior to construction. The contents of this drawing are Stiff + Trevillion Architects LLP copyright and shall not be re-used without their written permission.

Stiff + Trevillion

Stiff + Trevillion Architects Ltd 16 Woodfield Road London W9 2BE

T +44(0)20 8960 5550 mail@stiffandtrevillion.com www.stiffandtrevillion.com

Prudential UK Real Estate Nominee 1 Ltd & Prudential Real Estate Nominee 2 Ltd

247 Tottenham Court Road, W1T 7QZ

Drawing Title

Proposed Core and Plant Room Roof Plan

Drawing Status

PLANNING

Date		Scale @ A1	Scale @ A3
13.07.20		1:100	-
Project No.	Drawing No. PR-02-107		Revision
4400			-