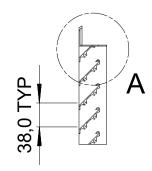
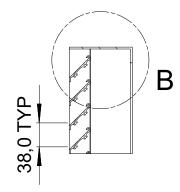
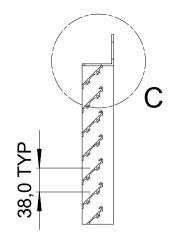
STANDARD FLANGE



REVERSE ANGLE INTERNAL

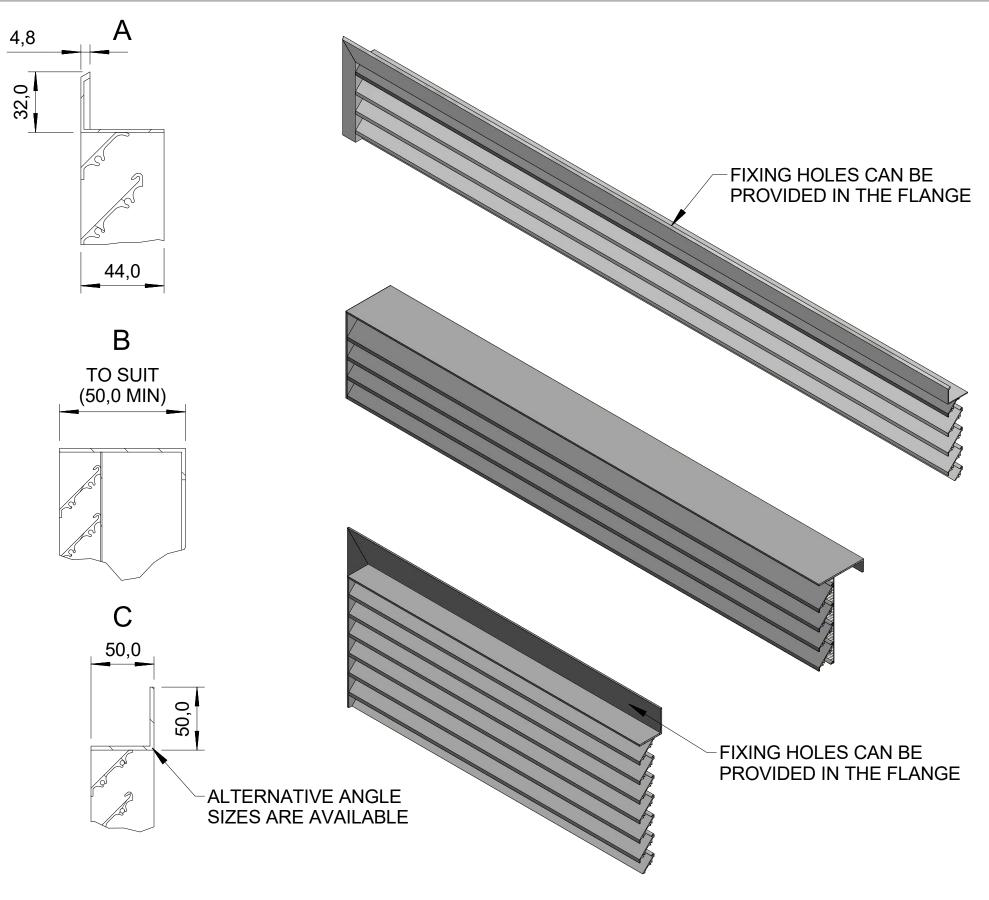


REVERSE ANGLE EXTERNAL



NOTES:-

- 1). LOUVRES ARE ALUMINIUM CONSTRUCTION WITH FULLY WELDED FRAMES.
- 2). OTHER FLANGE SIZES AND FRAME ARRANGEMENTS ARE AVAILABLE BY REQUEST.
- 3). BIRD MESH (AS STANDARD) OR INSECT MESH CAN BE FITTED TO THE REAR OF THE LOUVRES
- 4). LOUVRES CAN BE SUPPLIED IN MILL FINISH OR POLYESTER POWDERCOATED TO A CLIENT SPECIFIED COLOUR.



				DRAWN: JK	PROJECT NAME: G.A DRAWING		TOLERANCES UNLESS OTHERWISE STATED: 1 DEC PLACE ±1.0	PRIMARY SCALE: VARIES	DO NOT SCALE PRINT ALL DIMENSIONS IN mm	
	REVISON HISTORY	DATE:	ECN No.	CHK'D.	FINISH: N/A		2 DEC PLACES ±0,5	@SHT. SIZE A3	SHEET No. 1 C	OF 1
	1	28/2/18	DRAWN	APP'D.			ANGLES ±1,0°	SHT. SIZE / CATEGO	ORY / PART NUMBER	CURRENT
					issued on the strict understanding that it is not rieval system, or disclosed to a third party without	TITLE:	rle: FBL NB FLANGE ARRANGEMENTS		DRAWING NUMBER:	
R					ces Ltd., Weltech Business Centre, Ridgeway, AA,				LV10292	