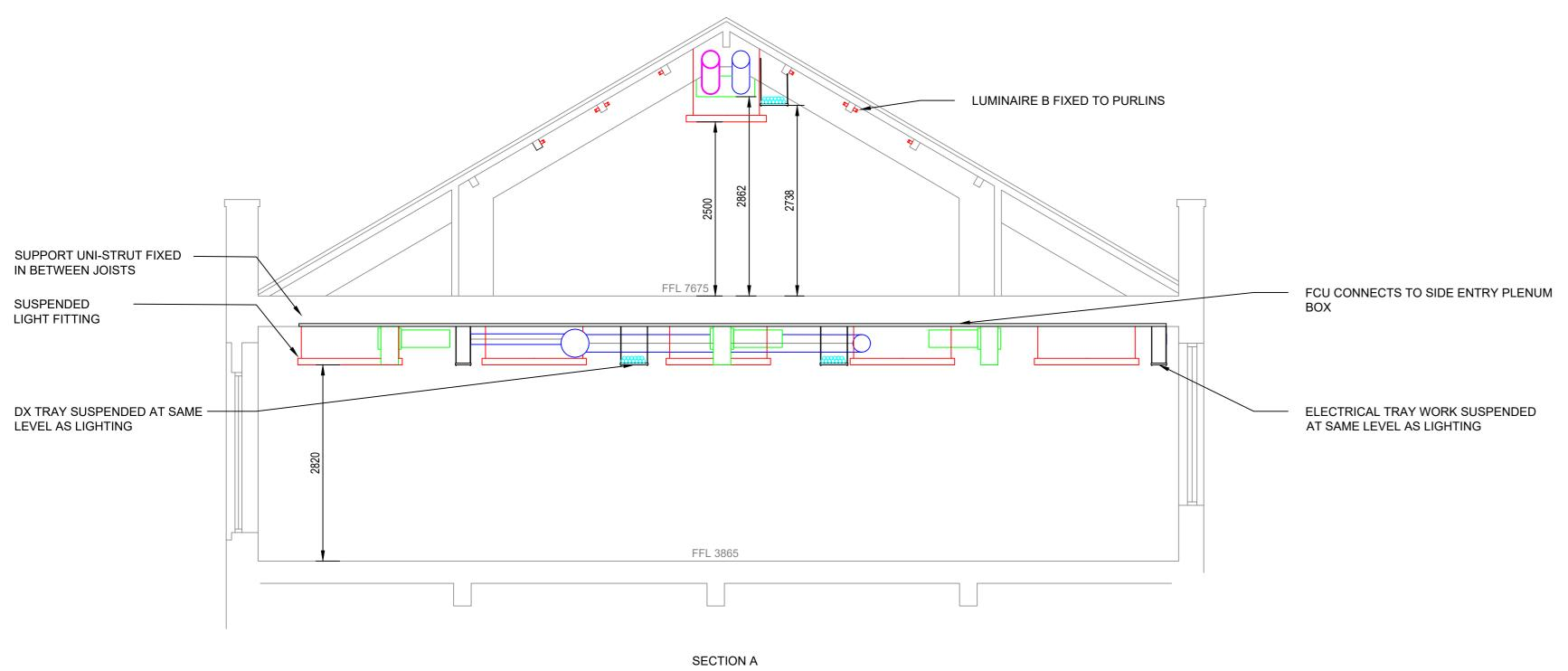
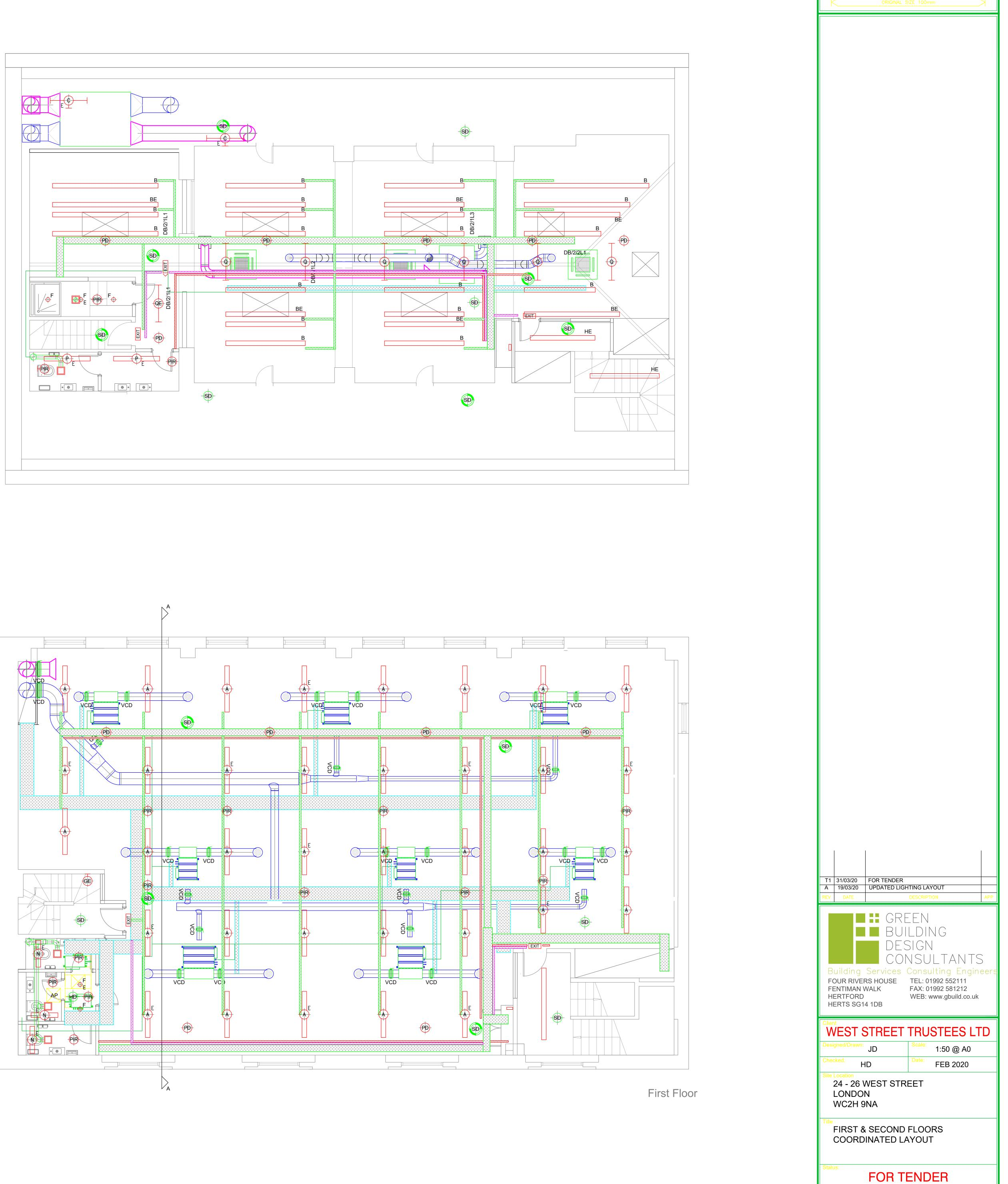
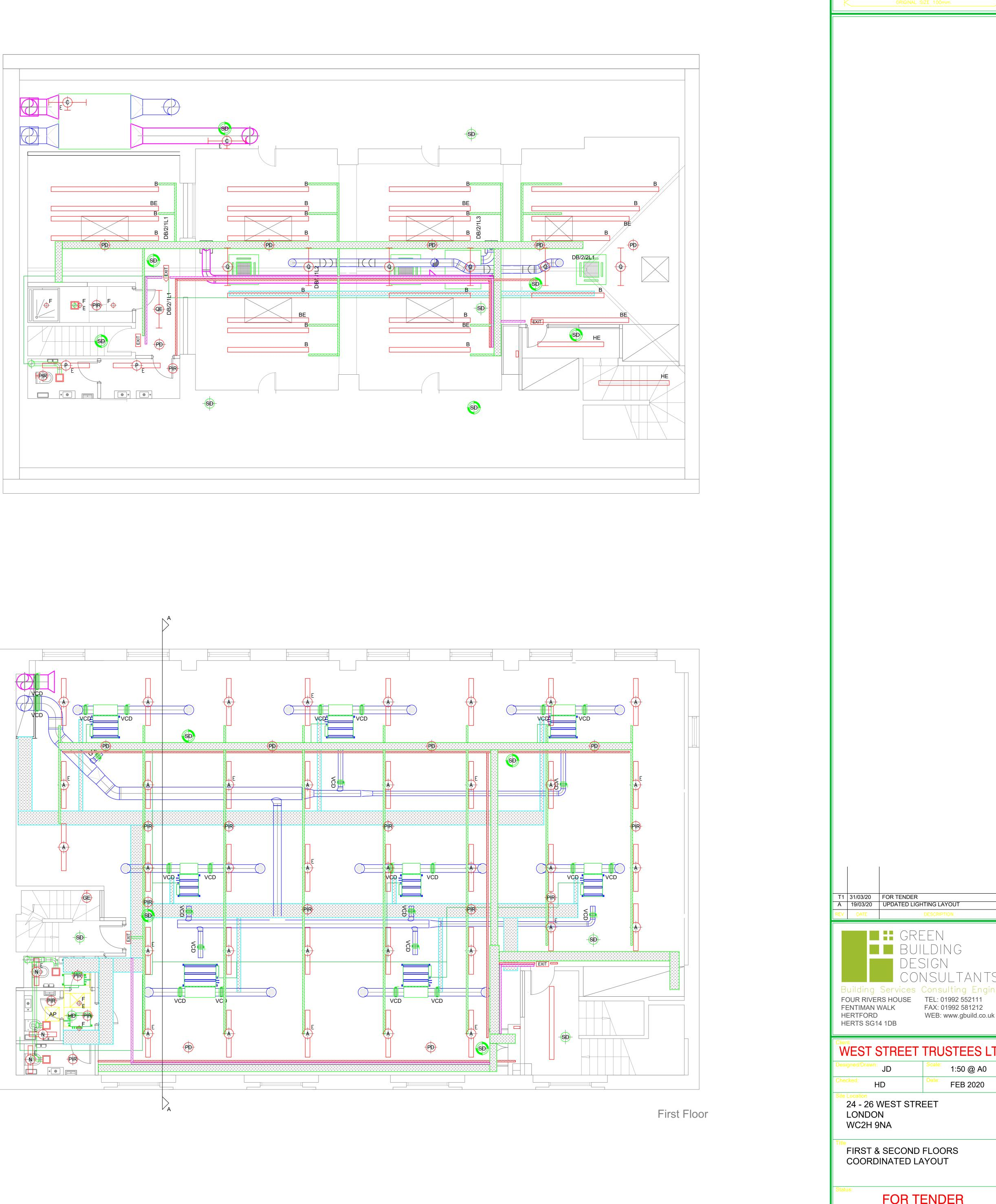
LEGEND			
	CEILING MOUNTED AC CASSETTE UNIT	├	SURFACE-MOUNTED 1482mm LONG 3000K 3878Im LINEAR LUMINAIRE WITH DOWNLIGHT COMPONENT ONLY, FINISHED IN BLACK WITH DALI DRIVER AND MICROPRISMATIC & OPAL DIFFUSER - REF: KB LIGHTING
	GRILLE	_	SWAN 23844331-S-MPO/3K/DALI
С	WALL MOUNTED CONTROLLER	+E	LUMINAIRE WITH 3 HOURS EMERGENCY BATTERY BALLAST
	CEILING MOUNTED DUCTED FCU	φ ^F	75mm DIAMETER RECESSED CIRCULAR IP44 RATED 559lm 3000K LED DOWNLIGHT WITH BLACK BEZEL AND BAFFLE - REF: KB LIGHTING BUBO 96834110/BLK/DALI
VCD	VOLUME CONTROL DAMPER	H	SUSPENDED CONTINUOUS 3000KBLACK LINEAR LUMINAIRE WITH OPAL DIFFUSER, APPROX 1800lm/m - REF: KB LIGHTING SWAN 4062/3K/DALI/SK
AP	ACCESS PANEL		872mm 2470lm 3000K SUSPENDED LINEAR UP/DOWNLIGHT LUMINAIRE FINISHED IN BLACK AND FITTED WITH DALI DRIVER - MICROPRISMATIC + OPAL DIFFUSER - REF:
	CEILING MOUNTED EXTRACT FAN C/W NON RETURN DAMPER		KB LIGHTING SWAN 23844320-MPO/3K/DALI/SK
		-	CEILING-MOUNTED LUMINAIRE, ARCHITECT'S CHOICE.
	FLOOR MOUNTED CONCEALED FCU WIN BOXING	ME	285mm DIAMETER 990lm 4000K WALL-MOUNTED CIRCULAR BULKHEAD LUMINAIRE WITH 3 HOURS EMERGENCY BATTERY BACK-UP AND INTEGRAL MOTION SENSOR - REF: THORN LIGHTING EYEKON LED CR MWS E3 S ANT 9666 5877
	HIGH LEVEL REFRIGERANT (DX) TRAY WORK		SUSPENDED 872mm 1600lm 3000K BLACK LINEAR DOWNLIGHT LUMINAIRE WITH OPAL DIFFUSER - REF: KB LIGHTING SWAN 23844319-4062/3K/DALI/SK
	LOW LEVEL REFRIGERANT (DX) TRAY WORK CONDENSATE PIPEWORK		SUSPENDED 1482mm 2684lm 3000K BLACK LINEAR LUMINAIRE WITH OPAL DIFFUSER - REF: KB LIGHTING SWAN 23844330-4062/3K/DALI/SK
000	ELECTRIC PANEL HEATER		SUSPENDED 1150mm 3000lm 3000K
	CABLE TRAY - SIZE AS NOTED SUSPENDED 2980mm AFFL UNLESS SHOWN OTHERWISE	· • • ·	BLACK LINEAR DOWNLIGHT LUMINAIRE WITH MICROPRISMATIC + OPAL DIFFUSER - REF: KB LIGHTING SWAN 23844325-MPO/3K/DALI/SK
(*************************************	25mm STEEL CONDUIT FIXED TO CEILING SLAB WITH PROPRIETARY SADDLES MAX 1 METRE INTERVALS 50mm CABLE TRAY FOR FUTURE	EXIT	NON-MAINTAINED ESCAPE SIGN WITH 3 HOURS EMERGENCY BATTERY BACK-UP - REF: THORN VOYAGER ONE MS AND E3D WH IP65 96631598 + 115 MS SM-S 96631604
[<u></u>]	DOOR ENTRY SYSTEM		+ ANT HC LENS 96631631
	50mm FIRE ALARM CABLE TRAY SUSPENDED 1482 LONG 4000lm 3000K	SD	SMOKE DETECTOR
	LINEAR UP/DOWNLIGHT LUMINAIRE FINISHED IN BLACK AND FITTED WITH DALI DRIVER - MICROPRISMATIC +	SD	SMOKE DETECTOR WITH INTEGRAL SOUNDER AND VISUAL ALERT DEVICE
	OPAL DIFFUSER - REF : KB LIGHTING SWAN 23844331-UD/MPO/3K/DALI/SK	PR	SURFACE-MOUNTED PASSIVE INFRA-RED MOTION SENSOR FIXED TO UNDERSIDE OF
B	SURFACE-MOUNTED LINEAR LUMINAIRE FIXED TO BEAM, BRACKETS TO ALLOW SIDEWAYS FIXING OF LUMINAIRE. LUMINAIRE TO BE 3000K COLOUR TEMPERATURE, APPROX 1000lm/m OUTPUT, FINISHED IN BLACK AND BE FITTED WITH MPO DIFFUSER - REF: KB LIGHTING SWAN 4062/-S-MPO/3K/DALI		TRAY OR SLAB SURFACE-MOUNTED PASSIVE INFRA-RED MOTION SENSOR WITH DAYLIGHT-SENSING OVERRIDE FIXED TO UNDERSIDE OF TRAY OR SLAB
	IMPACT-RESISTANT IP65 RATED 1100mm LINEAR LUMINAIRE WITH INTEGRAL SENSOR, 4000K COLOUR TEMPERATURE 2900Im LED LIGHT SOURCE MOUNTED ON WALL AT BASE OF CURVED VAULT ROOF - REF: THORN AQUAFORCE PRO LED 2900 - 840PC MB MWCF 96630986		







5582-M-302

T1