NOTES

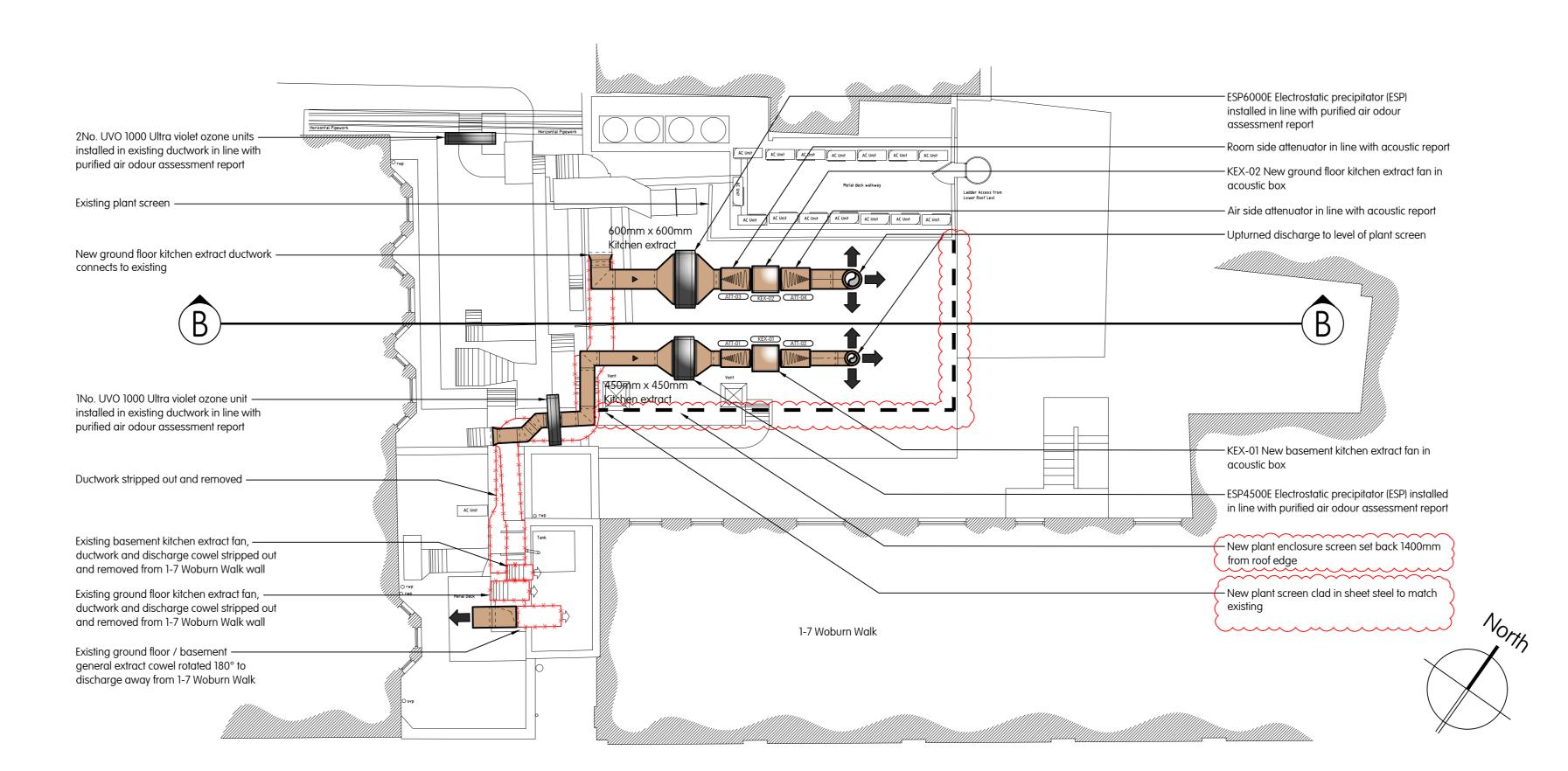
- This drawing is for engineering services only and is to be read in conjunction with all relevant architectural, structural, MTT drawings and the Contract specification.
- 2. THIS IS NOT AN INSTALLATION DRAWING.
- 3. All services routes and equipment locations are indicative, actual location and configuration to be
- determined by contractor following completion of contractor design and coordination. 4. This drawing will only be issued in PDF format.

Legend

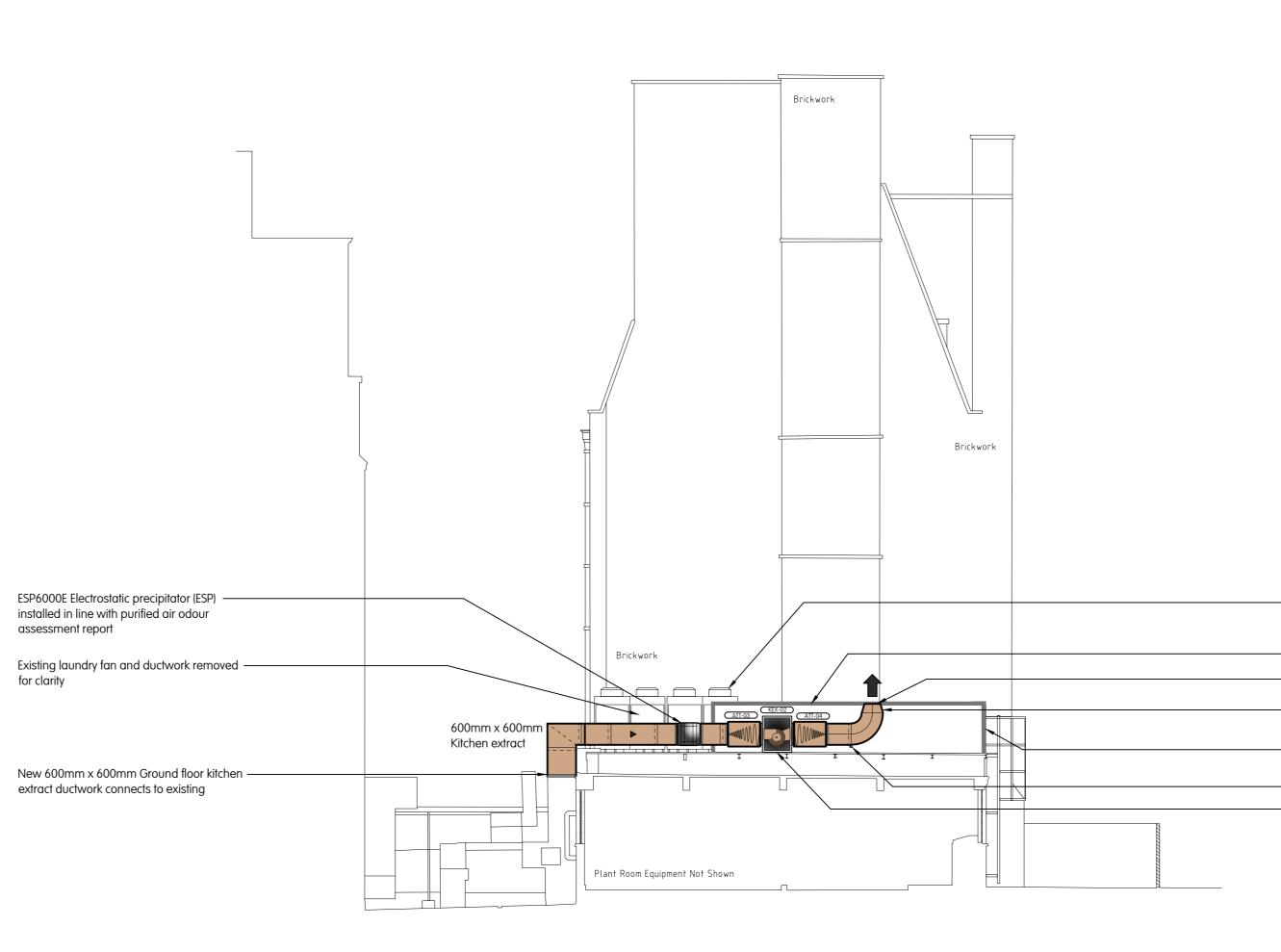
Item/plant to be stripped out

Existing item/plant

Copyright by mTT. No copy(ies) of this drawing, however produced and/or transmitted, may be made or undertaken without the express permission of mTT. This drawing should not be scaled. All dimensions to be checked on site and					
any discrepancies to be notified to mTT.	T3	16.03.2020	Drawing updated to reflect planers comments	IL	TW
Based on architectural drawing/s:	T2	26.11.2019	Stage 4 Issue	IL	TW
GA 3482.01 00	TI	21.11.2019	Stage 4 Issue	IL	TW
	Rev	Date	Description	Drawn	Checked



Roof plan (scale 1:100) 0 2.0 4.0 6.0 8.0



Section B-B (scale 1:100)

MTT/DRAWING

Proposed and base	l location of ground floor ement kitchen extract fans
Constant of the	
View on pro	pposed plant l



Existing plant screen


— Existing roof top condenser plant

— Existing plant enclosure screen — Discharge height level with top of screen — Kitchen extract discharge cone in line with DW 172 New plant enclosure screen height to match existing — Drain — KEX-02 New ground floor kitchen extract fan in acoustic box

	A9 KINGSWAY LONDON WC2B 6XFPMP GibsonT+44 (0)20 7836 1133 FDateNovember 201 ScaleF+44 (0)20 7836 1153 FDateNovember 201 ScaleFinfo@mtt-limited.comScale1:100@A0Wwww.mtt-limited.comStatusTENDER	LONDON WC2B 6XF	PM	P Gibson	Ambassador Hotel
			Cad	V Popovic	MEP Services
			Date	November 2019	Proposed Layout
		1:100@A0			
		www.mtt-limited.com	Status	TENDER	Drg No. 7194-MEP501



l plant location



Revision T3