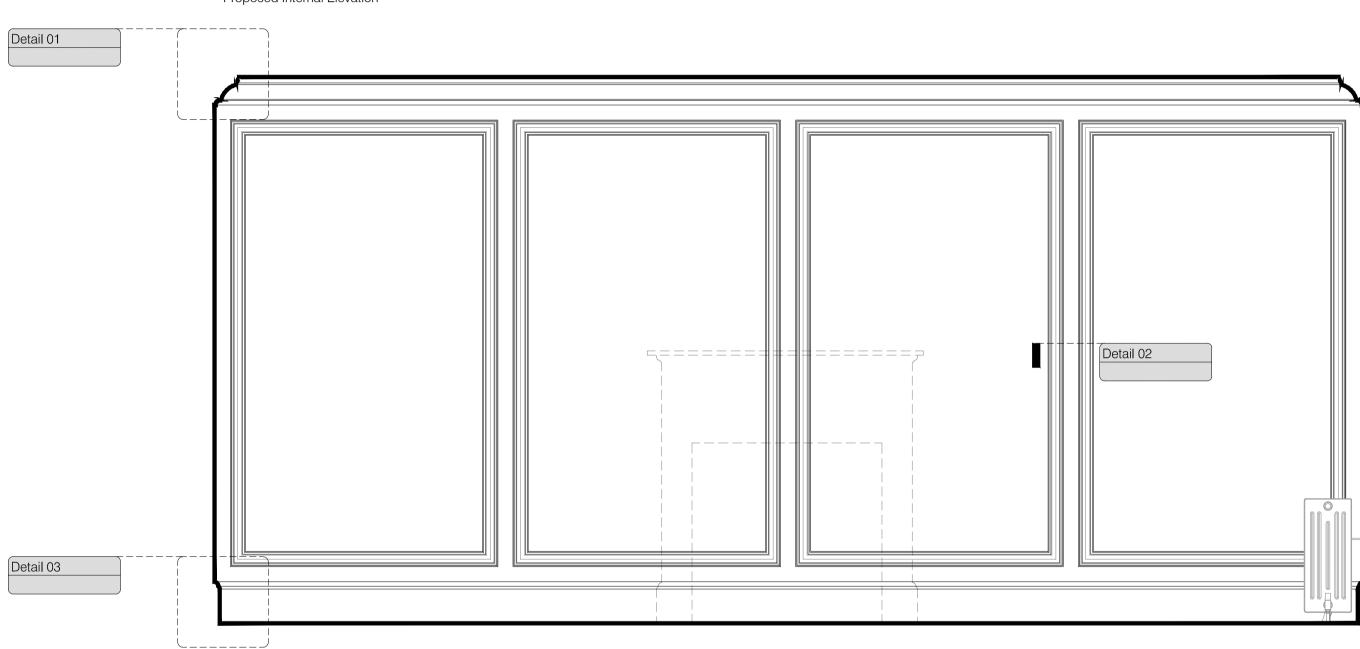


Existing Internal Elevation

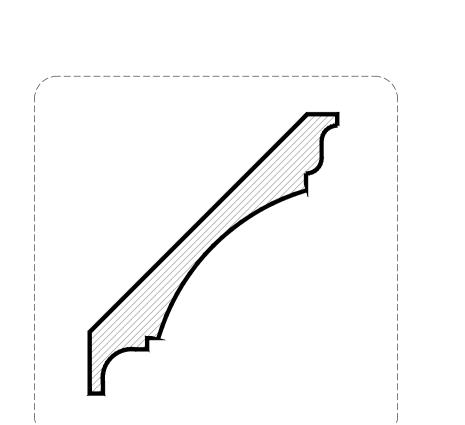






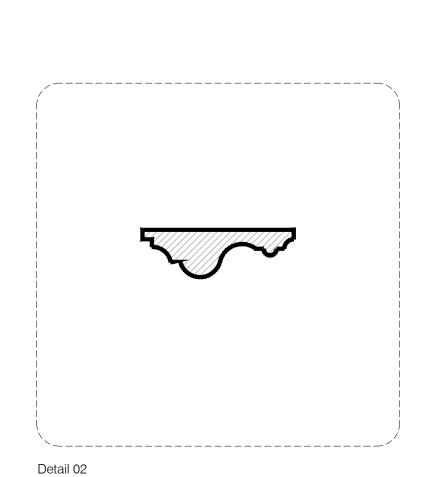
Summary of changes:

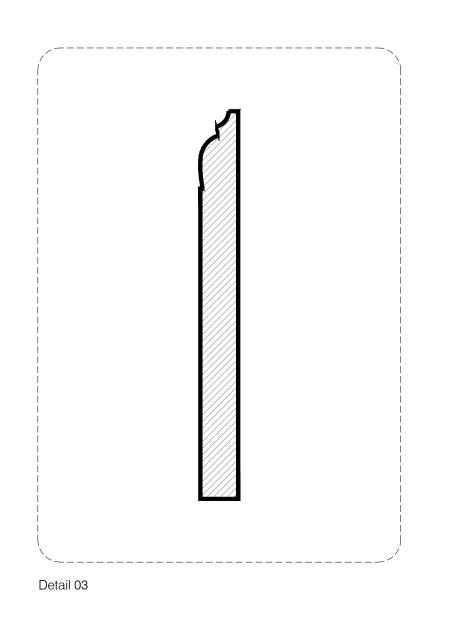
- New panel moulds to be installed to be in keeping with profiles inground floor
- principle front rooms
- New skirting to be in keeping with profiles inground floor principle front rooms
 New cornice profile to be installed to be in keeping with profiles inground floor
- principle front rooms Existing Fireplace to be retained, boxing out included to protect fireplace and create rectilinear dressing room

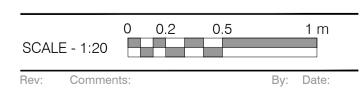


-----/

Detail 01







Do not scale this drawing All dimensions must be checked on site All rights reserved. No reproduction in any material form is permitted without consent.

Client: Project Title: 24 Heath Drive. London. NW3 7SB Drawing Title: Internal Elevations First Floor - Master Dressing Room

1:20@A1 MAR 20 MStL

London UK EC2A 4RP
T: +44(0) 20 72 E: enquiries@k W: www.kyson.o
Project No.: 508-16

Studio 28 Scrutton Street 7247 2462 @kyson.co.uk on.co.uk Drawing No.: Revision:

3118