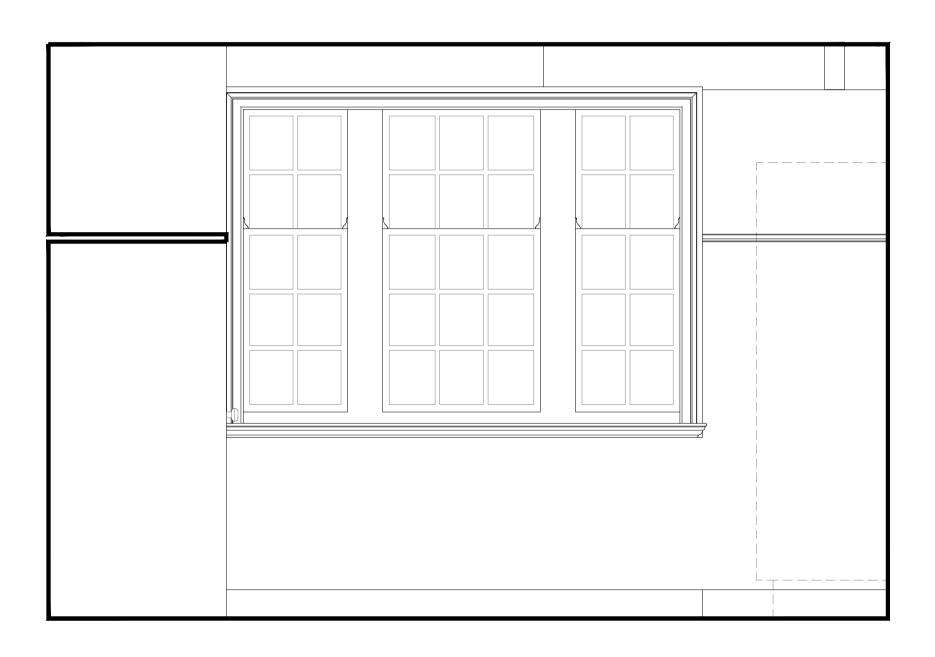
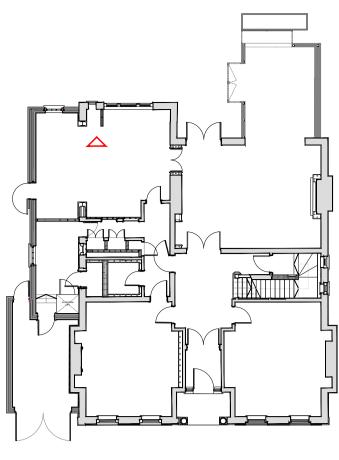
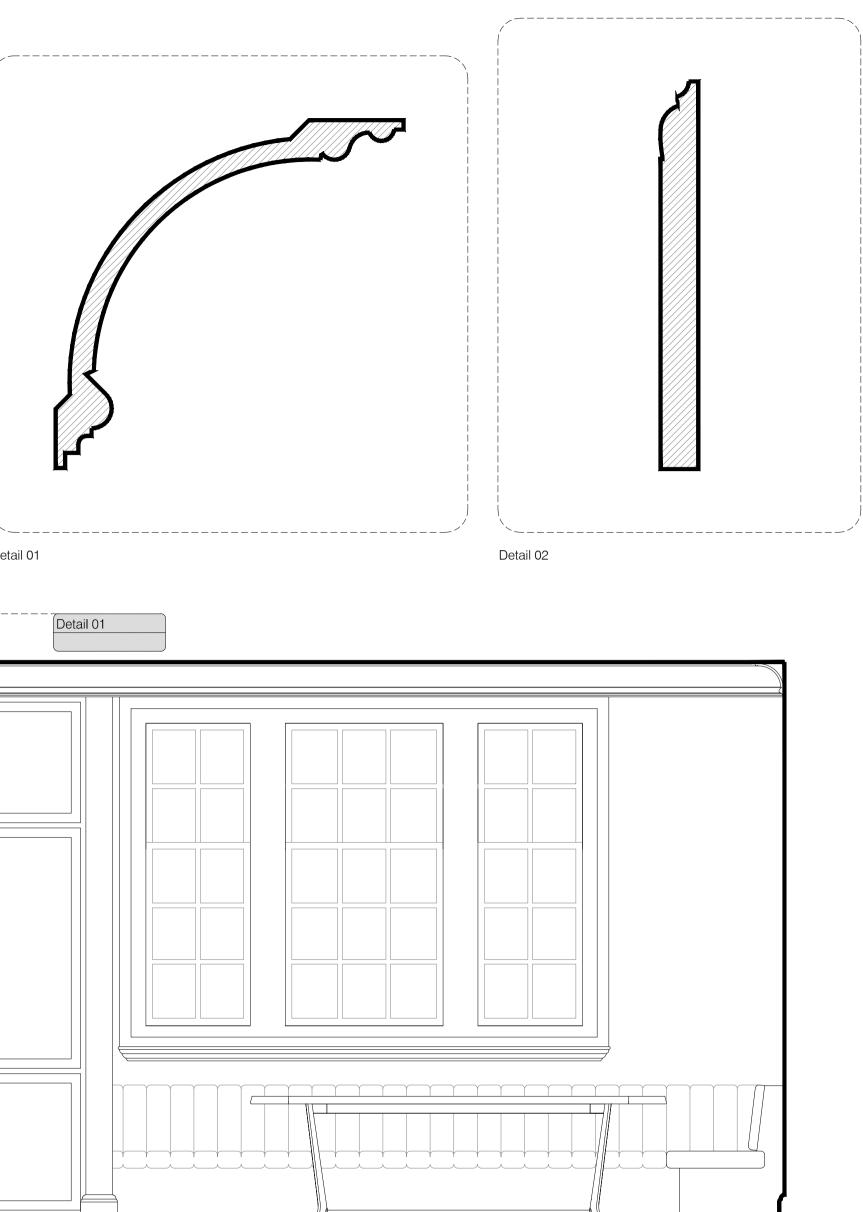
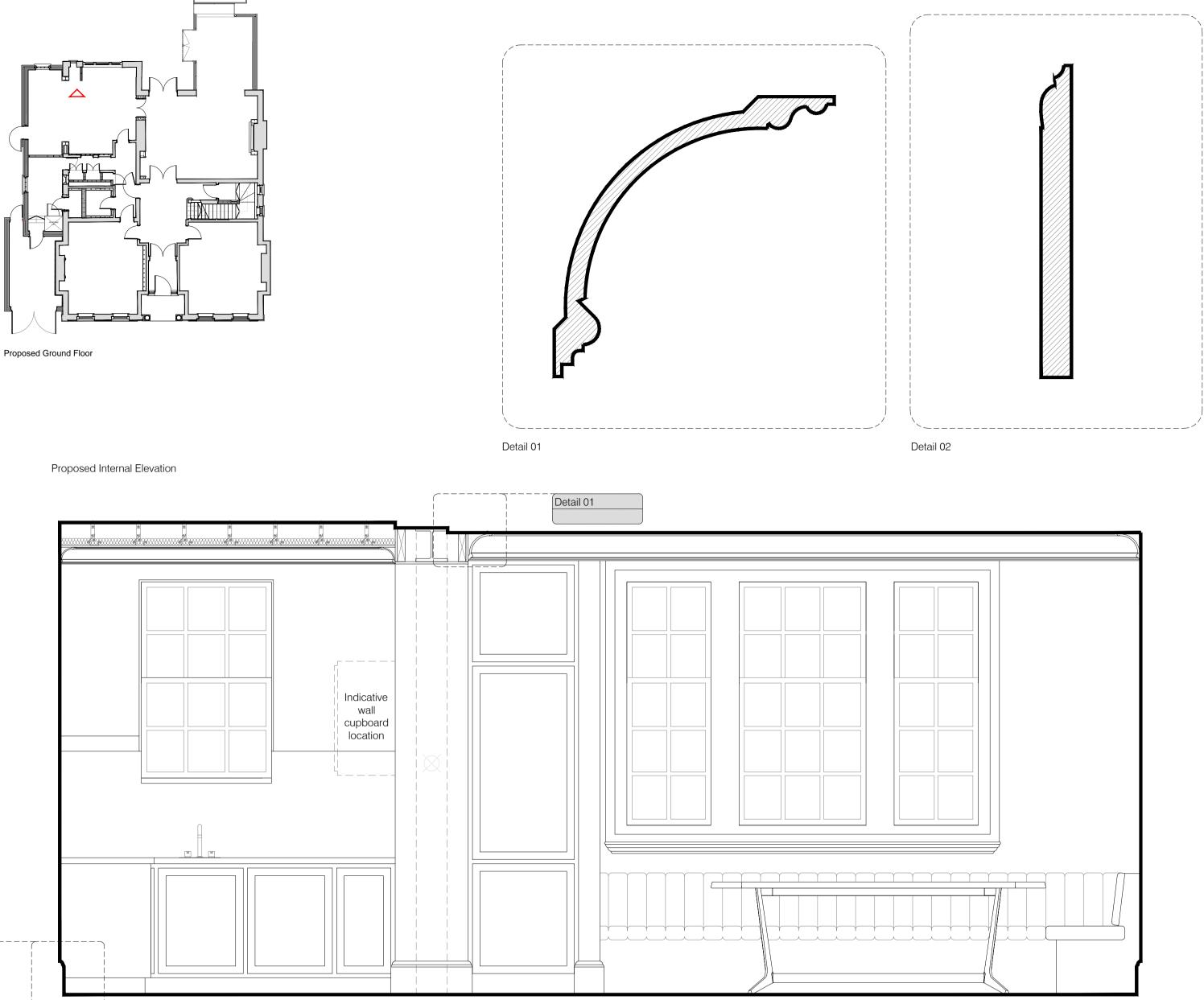


Existing Internal Elevation









·---/ Summary of changes:

Detail 02

- New opening within existing masonry to extend kitchen into new extension
- Brickwork to be carefully cut and toothed in to form opening
  Localised penetrations through existing ceiling required to allow for installation of services. Existing ceiling to be kept in situ and repaired as required to match existing
- Grey dashed line indicates structural goal post, refer to Structural Engineer's proposals for details
- New skirting to be in keeping with profiles inground floor principle front rooms • New cornice profile to be installed to be in keeping with profiles inground floor principle front
- rooms
- Kitchen Splashback to form internal window cill and window reveal as required

SCALE		0	0.2	0	.5		1 m
Rev:	Commen	its:				By:	Date:
-	-					-	-

## PLANNING

Client:			
-			
Project Title:			
04 Llooth Drive	London, NW3 7	SB	
24 neath Drive.	LUNGUN, NVVO /		
24 Health Drive.	. London. NWO 7	00	
24 Health Drive.			
Drawing Title:			
Drawing Title:			
Drawing Title: Internal Elevatic	ons		
Drawing Title:	ons		
Drawing Title: Internal Elevatic	ons	Drawn:	Checked:
Drawing Title: Internal Elevatic Ground Floor -	ons Kitchen		Checked: PH

## Studio

28 Scrutton Street London UK EC2A 4RP

T: +44(0) 20 7247 2462 E: enquiries@kyson.co.uk W: www.kyson.co.uk

Project No.: Drawing No.: 508-16 3113

Revision: -

Kyson