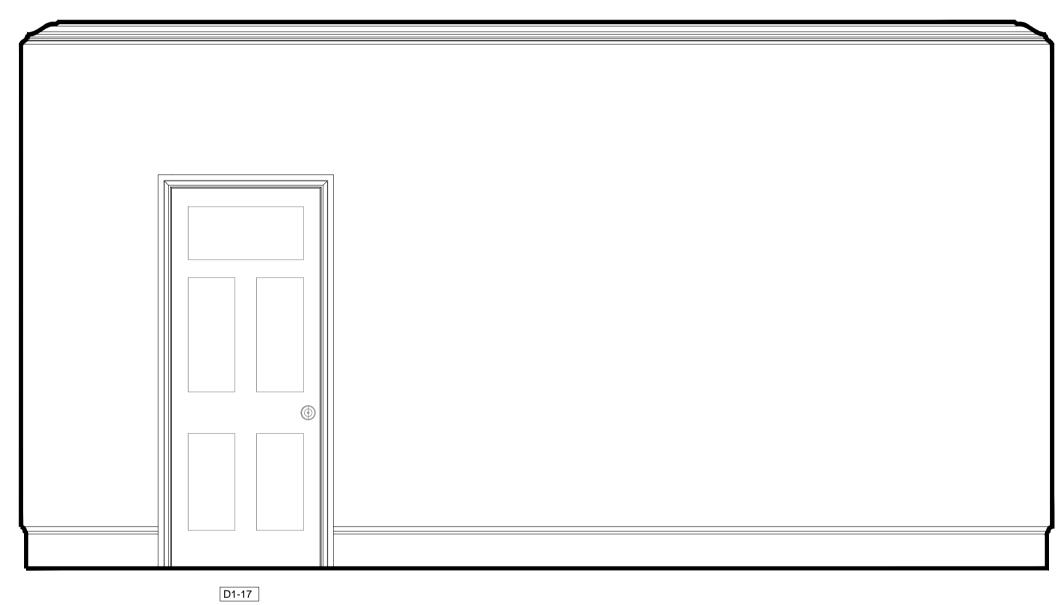


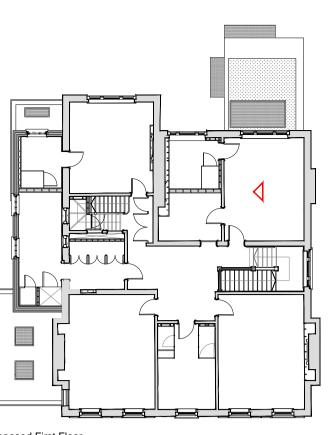
Approved First Floor





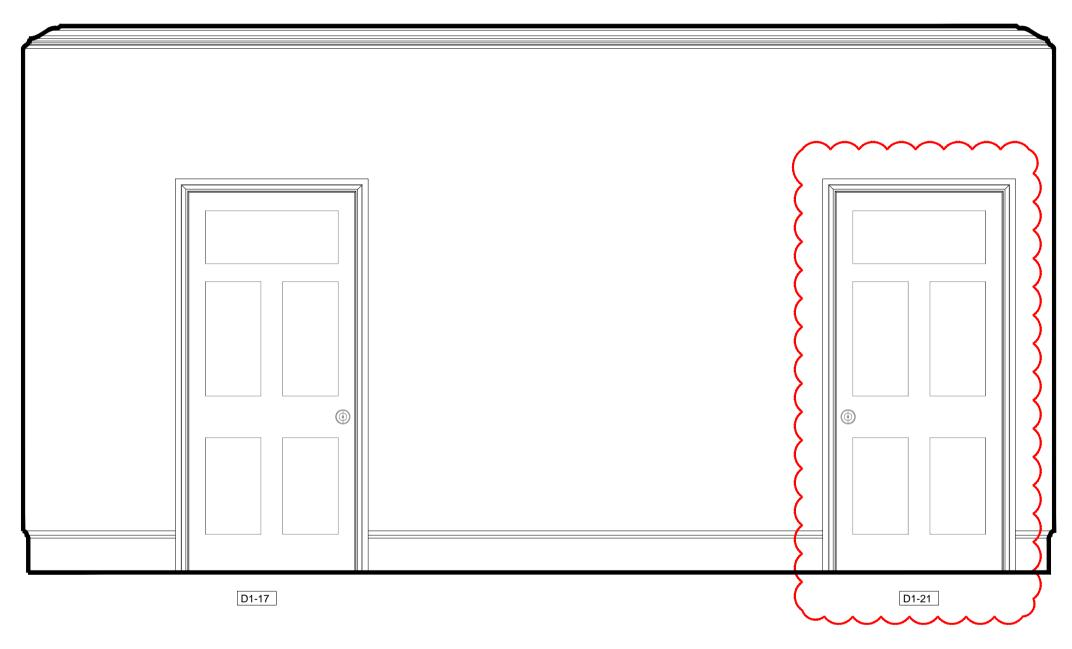
## Summary of changes:

- Door direction to be flipped
  New door inserted in original partition; refer to detail
  New architrave to match existing



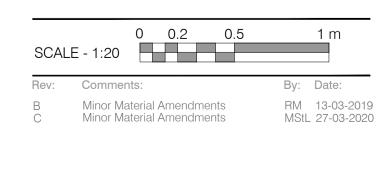
Proposed First Floor

## Proposed Internal Elevation



## Summary of changes:

- New doors inserted in original partition; refer to detailNew architrave to match existing



Do not scale this drawing All dimensions must be checked on site All rights reserved. No reproduction in any material form is permitted without consent.

PLAN	NING				
Client:				Studio	
-				28 Scrutton S London	
Project Title:  24 Heath Drive. London. NW3 7SB  Drawing Title: Internal Elevations First Floor - Bedroom 1				UK EC2A 4RP	
				T: +44(0) 2 E: enquiries W: www.kys	
Scale:	Date:	Drawn:	Checked:	Project No.:	
1:20@A1	JAN 18	KS	RM	508-16	

