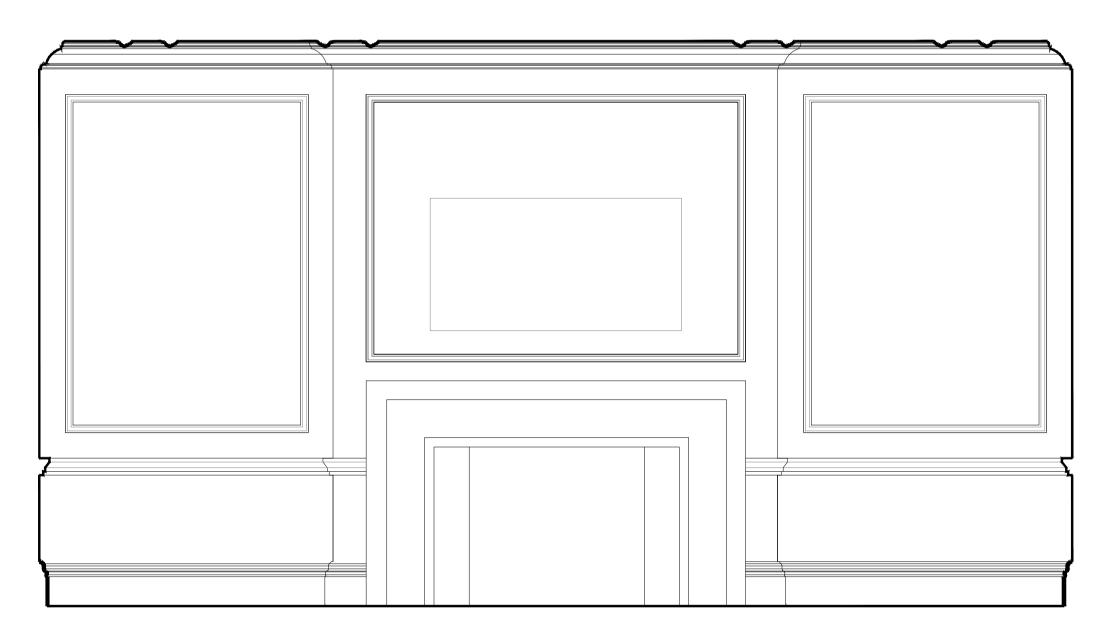
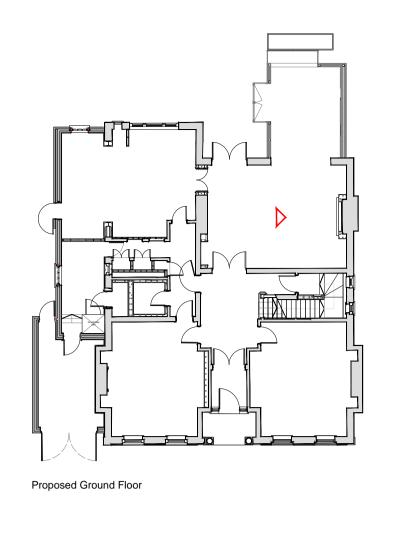


## Approved Internal Elevation

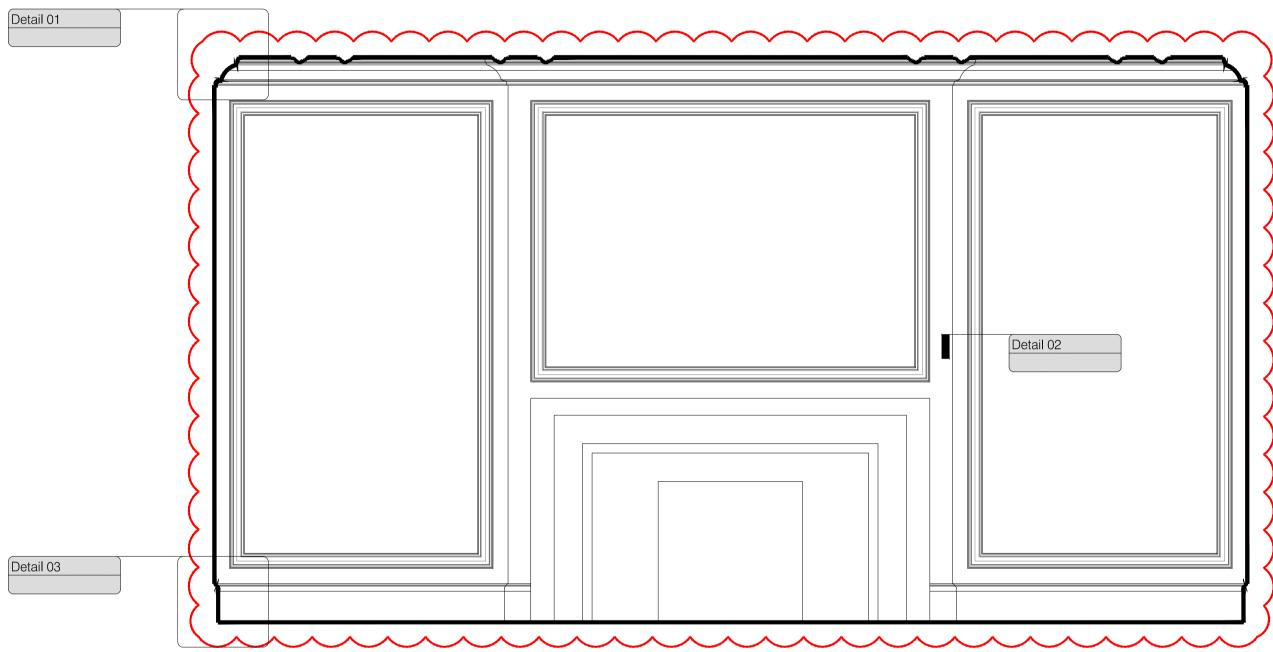


## Summary of changes:

- New boxing to chimney breasts to suit proposals for wider fire place surround
- New panel moulds to be installed New skirting and dado to match existing
- Ceiling to be replaced to allow installation of new services and lights including
- new ceiling moulds
- New cornice profile to be installed
  Floor to be replaced to match existing floors in front room
- The depth of new boxing to chimney breasts increased to allow for a niche
- Fireplace to be lowered

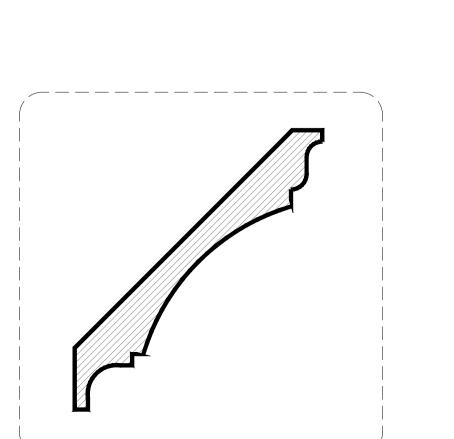


## Proposed Internal Elevation

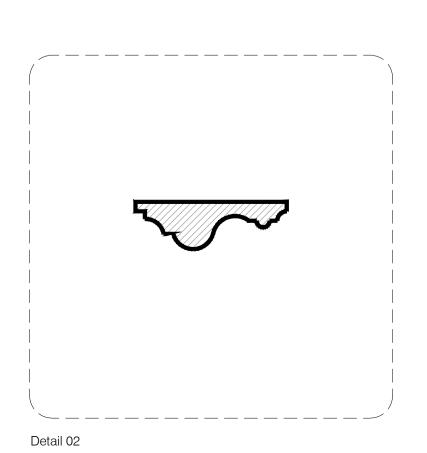


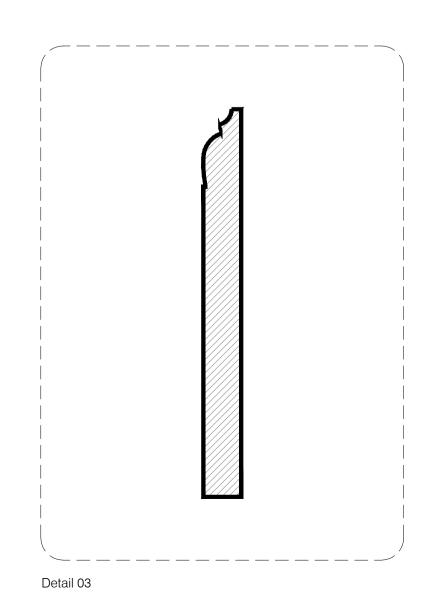
## Summary of changes:

- New boxing to chimney breasts to suit proposals for wider fire place surround New panel moulds to be installed to be in keeping with profiles inground floor principle
- front rooms New skirting to be in keeping with profiles inground floor principle front rooms
- Localised penetrations through existing ceiling required to allow for installation of
- services. Existing ceiling to be kept in situ and repaired as required to match existing. New cornice profile to be installed to be in keeping with profiles inground floor principle
- Floor to be replaced to match existing floors in front room
- The depth of new boxing to chimney breasts increased to allow for a niche
  Fireplace to be lowered



Detail 01







| Rev:  | Comments:  | Ву:        | Date:   | Client:                          |         |          |  |
|---|--|------------|---|----------------------------------|---------|----------|--|
| A<br>B  | Minor Material Amendments<br>Minor Material Amendments | RM<br>MStI | 13-03-2019<br>L 27-03-2020                        | -                                |         |          |  |
|   |  |            |   | Project Title:                   |         |          |  |
|   |  |            |   | 24 Heath Drive. London. NW3 7SB  |         |          |  |
|   |  |            |   |                                  |         |          |  |
|   |  |            |   | Drawing Title:                   |         |          |  |
|   |  |            | Internal Elevations<br>Ground Floor - Living Room |                                  |         |          |  |
| Do not scale this drawing All dimensions must be checked on site                        |  |            | Scale:  | Date:                            | Drawn:  | Checked: |  |
| All rights reserved. No reproduction in any material form is permitted without consent. |  | 1:20@A1    | JAN 18  | KS                               | RM      |          |  |
| without consent.  |  |            |   | $\Gamma \geq U(\alpha) A \Gamma$ | JAIN IS | NO       |  |

Studio 28 Scrutton Street London EC2A 4RP T: +44(0) 20 7247 2462 E: enquiries@kyson.co.uk W: www.kyson.co.uk Drawing No.:

3103

508-16