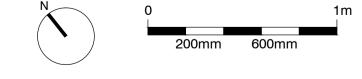


01 Floor Plan 102 1:20



### standard notes

Do not scale this drawing.
 All dimensions must be checked on site and any discrepancies verified with the architect.
 Unless shown otherwise, all dimensions are to structural surfaces.

THIS IS NOT A CONSTRUCTION DRAWING, IT IS UNSUITABLE FOR THE PURPOSE OF CONSTRUCTION AND MUST ON NO ACCOUNT BE USED AS SUCH.

### drawing note:

Note that these drawings show typical dimensions whereas dwellings will vary - in particular, to suit the curvature of the railway line adjacent.
 Services routes cannot be confirmed until full, invasive surveys are undertaken. Services are therefore shown indicatively.

revisions

P1 27.11.2015 Draft issue for HPA application P2 15.12.2015 HPA Submission

# Dwelling Type A2 ALEXANDRA RD. ESTATE

Dec 2015 LB CAMDEN

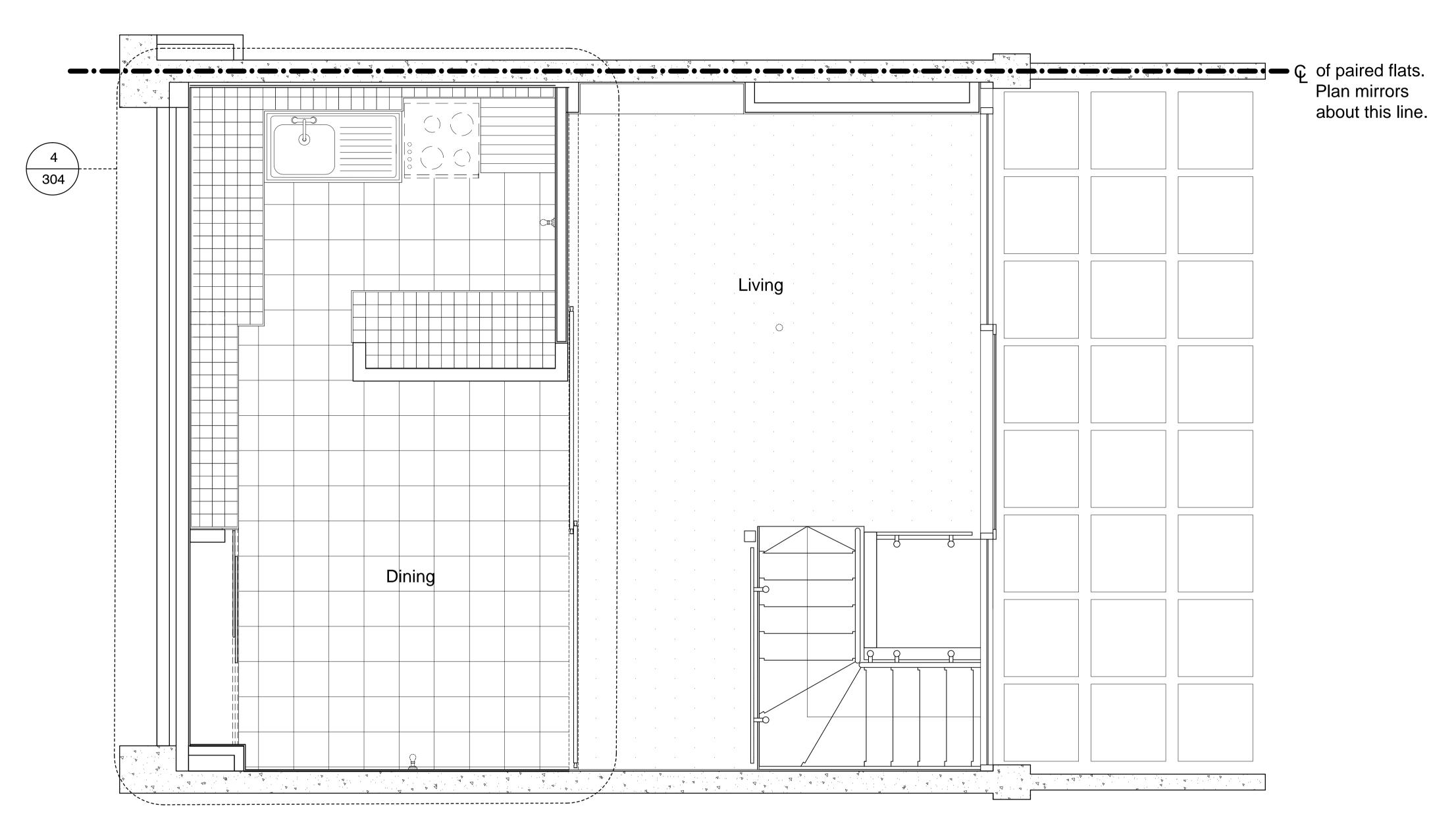
LB CAMDEN

drawing

Original plan: Flat type A2 (lower) t: 020 7275 7676
f: 020 7275 9348

drawn checked drawing number
JA JM 2504\_L\_102

rev P2 w: levittbernstein.co.uk e: post@levittbernstein.co.uk



Upper Floor Plan 103



### standard notes

1. Do not scale this drawing. 2. All dimensions must be checked on site and any discrepancies verified with the architect. 3. Unless shown otherwise, all dimensions are to structural surfaces.

THIS IS NOT A CONSTRUCTION DRAWING, IT IS UNSUITABLE FOR THE PURPOSE OF CONSTRUCTION AND MUST ON NO ACCOUNT BE USED AS SUCH.

1. Note that these drawings show typical dimensions whereas dwellings will vary - in particular, to suit the curvature of the railway

2. Services routes cannot be confirmed until full, invasive surveys are undertaken. Services are therefore shown indicatively.

P1 27.11.2015 Draft issue for HPA application P2 15.12.2015 HPA Submission

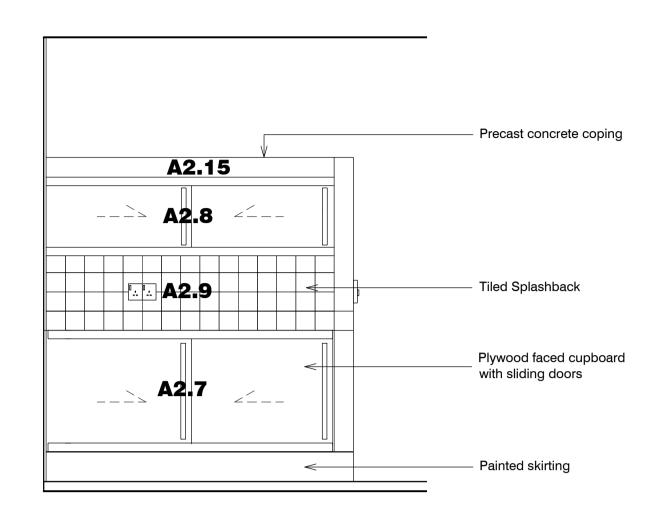
# Dwelling Type A2 ALEXANDRA RD. ESTATE

client LB CAMDEN

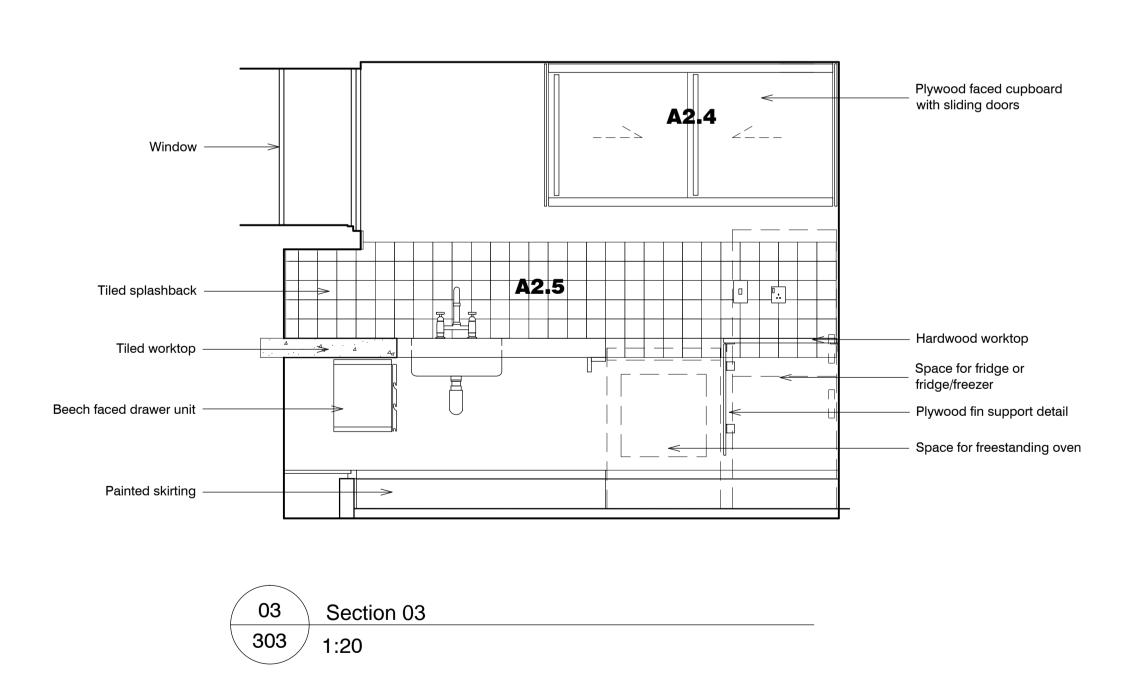
1 Kingsland Passage E8 2BB

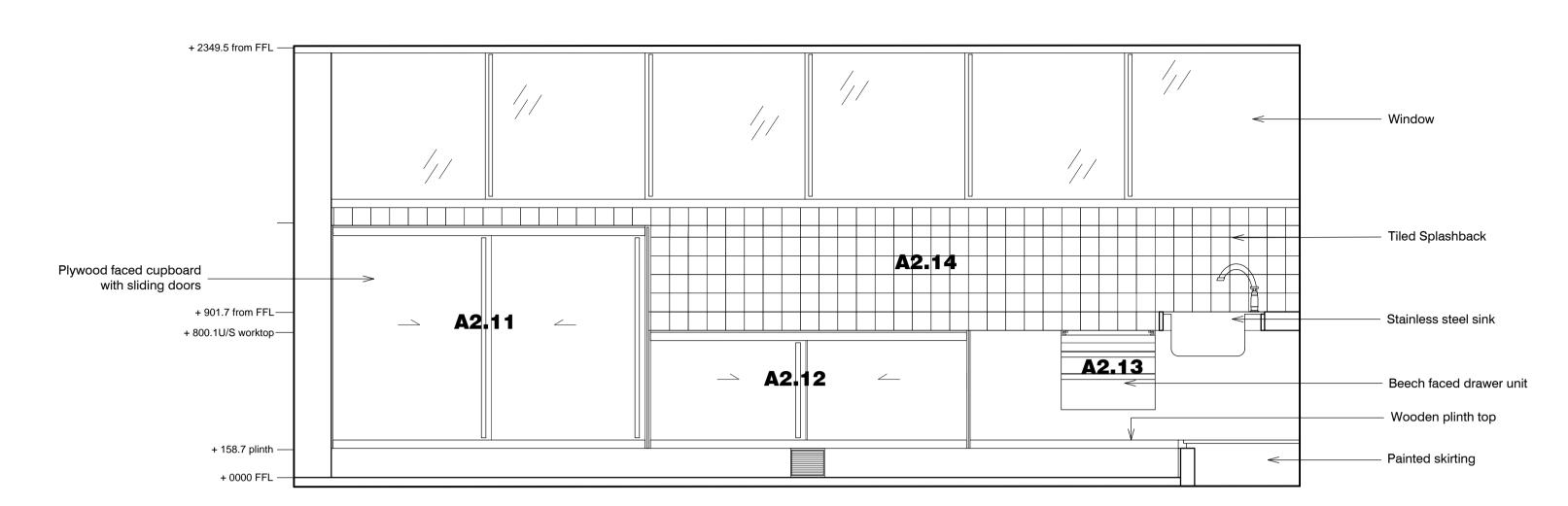
Original plan:Flat Type A2 (upper)t: 020 7275 7676 w: levittbernstein.co.uk 2504\_L\_103 e: post@levittbernstein.co.uk

J:\2504 Alexandra Road Estate Management Guidelines\CAD\AutoCAD\1 Architecture\6 Drawings Layouts

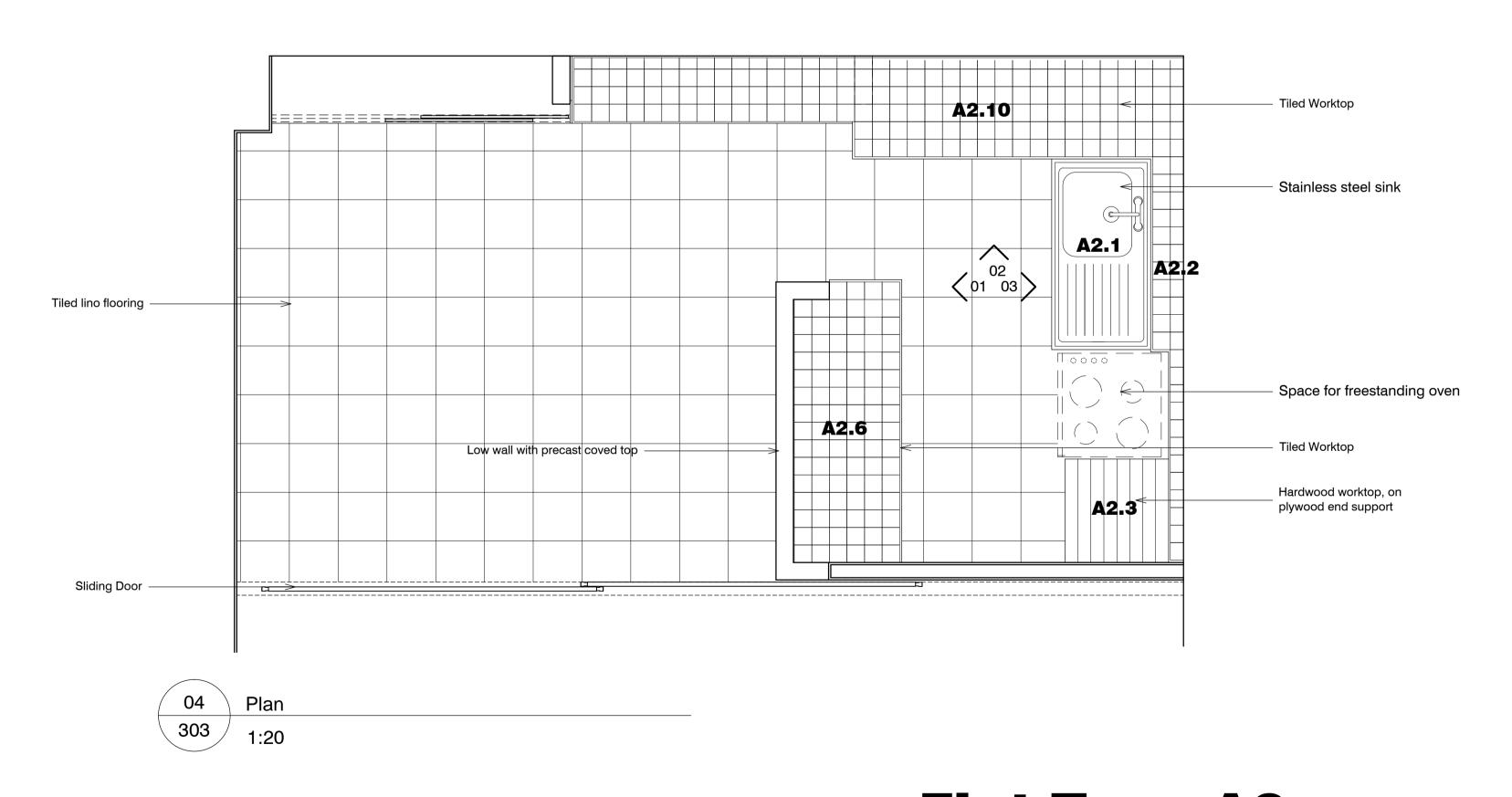


Section 01 303 1:20





Section 02



### 200mm 600mm

### standard notes

1. Do not scale this drawing. 2. All dimensions must be checked on site and any discrepancies verified with the architect. 3. Unless shown otherwise, all dimensions are to structural surfaces.

THIS IS NOT A CONSTRUCTION DRAWING, IT IS UNSUITABLE FOR THE PURPOSE OF CONSTRUCTION AND MITCH ON NO ACCOUNT BE LIGED AS STICH

### drawing notes

1. Note that these drawings show typical dimensions whereas dwelling will vary in particular, to suit the curvature of the railway line adjacent.

2. Services routes cannot be confirmed until full, invasive surveys are undertaken. Services are therefore shown indicatively.

P1 27.11.2015 Draft issue for HPA application P2 15.12.2015 HPA Submission

## Flat Type A2 ALEXANDRA RD. ESTATE

date Dec 2015 client LB CAMDEN

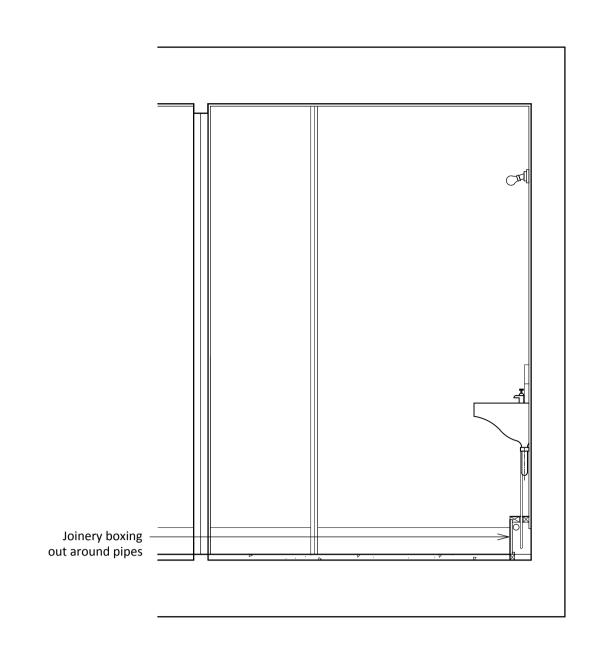
E8 2BB Original Kitchen: Flat Type A2

drawn checked drawing number 2504\_RL\_303

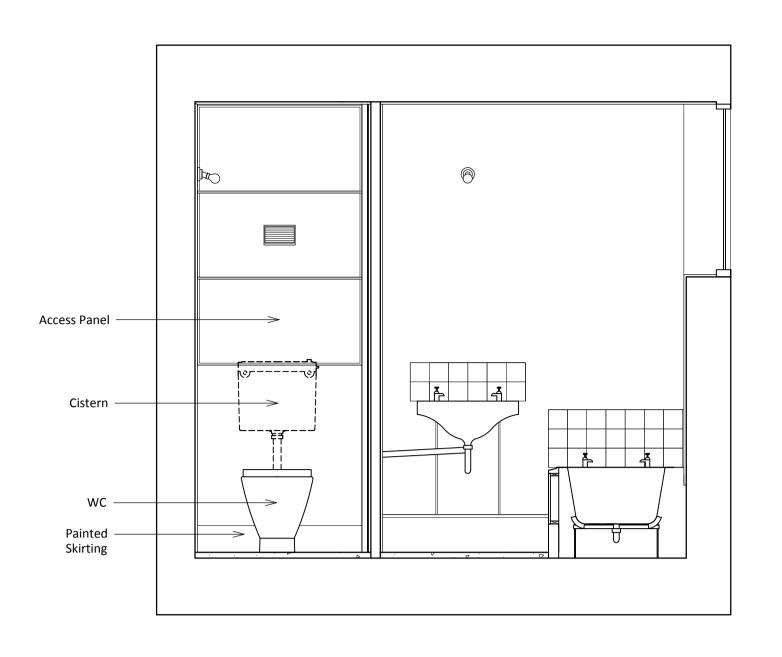
t: 020 7275 7676 f: 020 7275 9348

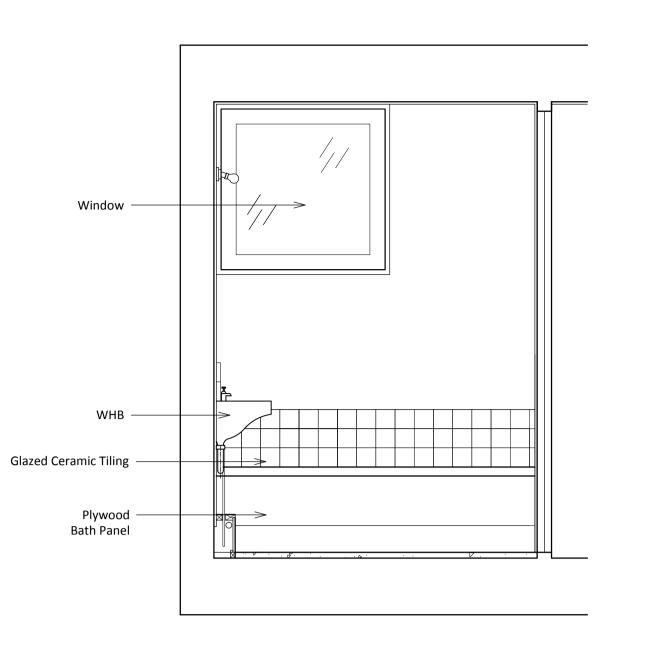
w: levittbernstein.co.uk e: post@levittbernstein.co.uk 1-1/250// Alevandra Road Estate Management Guidelines/CAD/AutoCAD/1 Architecture/ADENITTa/Bernstein

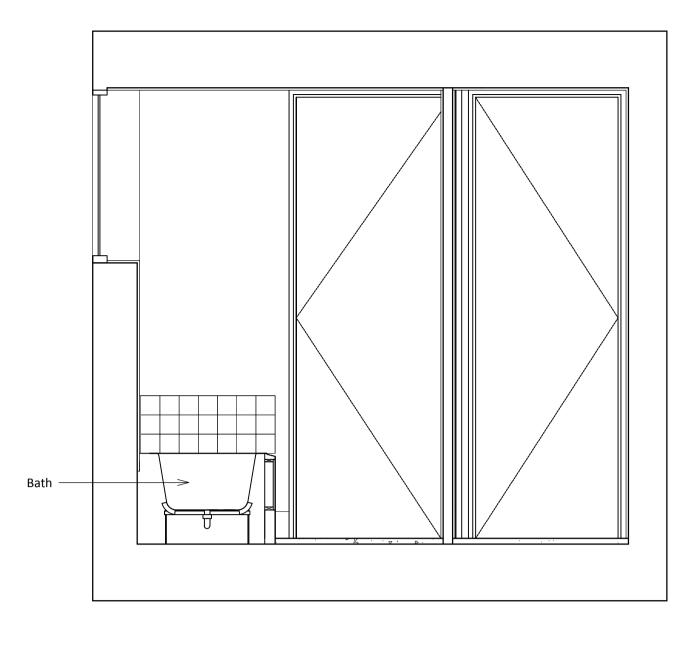
1 Kingsland Passage



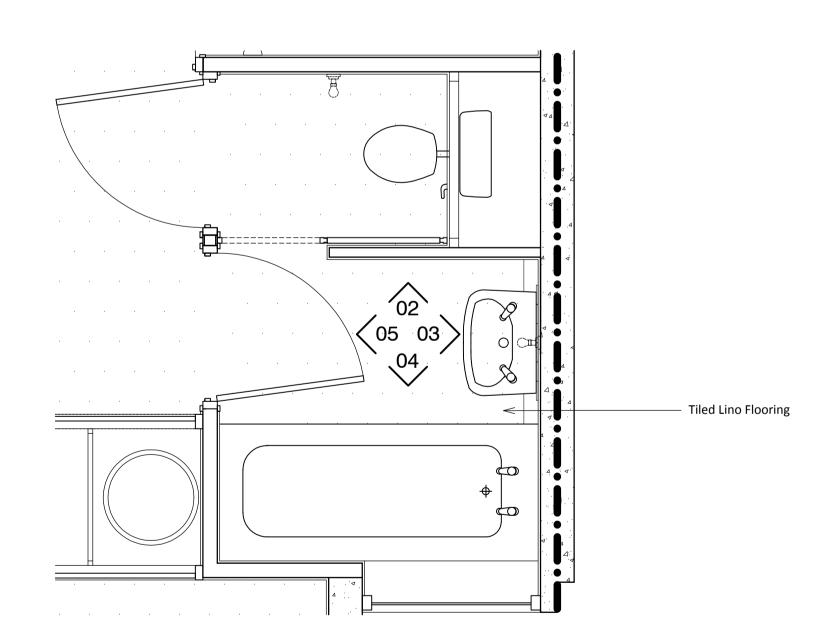
Section 02



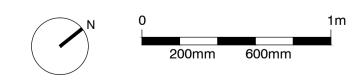




03 Section 03 203 1:20 04 Section 04 203 1:20 05 Section 05 203 1:20



01 Bathroom Plan 203 1:20



### standard notes

Do not scale this drawing.
 All dimensions must be checked on site and any discrepancies verified with the architect.
 Unless shown otherwise, all dimensions are to structural surfaces.

THIS IS NOT A CONSTRUCTION DRAWING, IT IS UNSUITABLE FOR THE PURPOSE OF CONSTRUCTION AND MUST ON NO ACCOUNT BE USED AS SUCH.

### drawing notes 1. Note that these

Note that these drawings show typical dimensions whereas dwellings will vary - in particular, to suit the curvature of the railway line adjacent.
 Services routes cannot be confirmed until full, invasive surveys are undertaken. Services are therefore shown indicatively.

revisions

P1 27.11.2015 Draft issue for HPA application P2 15.12.2015 HPA Submission

# Dwelling Type A2 ALEXANDRA RD. ESTATE

te client ec 2015 LB CAMDEN

drawn checked drawing number

2504\_RL\_203

drawing Original Bathroom: Flat type A2

t: 020 7275 7676 f: 020 7275 9348 w: levittbernstein.co.uk e: post@levittbernstein.co.uk

1 Kingsland Passage

J:\2504 Alexandra Road Estate Management Guidelines\CAD\AutoCAD\1 Architecture\6 Drawings Layouts