

UCL REFURBISHMENT @ IOE BEDFORD WAY - PHASE 2



PLANNING APPLICATION No. 1 – SCHEDULE OF WORKS

Prepared by



Architon LLP

Regency House ~ 17 West Street ~ Epsom ~ Surrey ~ KT18 7RL Tel: 01372 745 600, Fax: 01372 745 016 Email: info@architon.com

3147 / Schedules / Plan 1 - SoW

1.0 INTRODUCTION

The purpose of this document is to assist all parties in understanding the Scope of Works and RIBA Stage 3 Contractor's Proposals for the for the Core A, B and C areas only within the Phase 2 Areas of the Work within the Institute of Education, 20 Bedford Way.

The location of the Works is defined by the Location and Site Plans as follows:

```
3147 – P1 – 2001 A Location Plan
3147 – P1 – 2002 A Site Plan
```

The Area of Works for Planning Application No. 1 are defined by the 'As Existing' Plans for all floors of the building as follows:

```
3147 – P1 – 2101 A
                            Plan as Existing - Level 1
3147 - P1 - 2201 A
                            Plan as Existing - Level 2
                            Plan as Existing - Level 3
3147 – P1 – 2301 A
                            Plan as Existing - Level 4
3147 – P1 – 2401 A
3147 – P1 – 2501 A
                            Plan as Existing – Level 5
                            Plan as Existing - Level 6
3147 - P1 - 2601 A
3147 - P1 - 2701 A
                            Plan as Existing - Level 7
3147 – P1 – 2801 A
                            Plan as Existing - Level 8
                            Plan as Existing – Level 9
3147 – P1 – 2901 A
3147 – P1 – 2R01 A
                            Plan as Existing – Level 10 and Main Roofs
3147 – P1 – 2X01 A
                            Plan as Existing - Levels, 10.5, 11, 12 and Core Roofs
```

The revised internal layouts within the Area of Works for Planning Application No. 1 are indicated on the 'As Proposed' Plans for all floors of the building as follows:

```
3147 - P1 - 2103 A
                           Plan as Proposed - Level 1
3147 - P1 - 2203 A
                           Plan as Proposed - Level 2
3147 – P1 – 2303 A
                           Plan as Proposed - Level 3
3147 – P1 – 2403 A
                           Plan as Proposed - Level 4
                           Plan as Proposed - Level 5
3147 – P1 – 2503 A
                           Plan as Proposed - Level 6
3147 – P1 – 2603 A
                           Plan as Proposed - Level 7
3147 – P1 – 2703 A
3147 – P1 – 2803 A
                           Plan as Proposed - Level 8
3147 - P1 - 2903 A
                           Plan as Proposed - Level 9
3147 - P1 - 2X03 A
                           Plan as Proposed - Levels, 10.5, 11, 12 and Core Roofs
```

All works to be in accordance with Building Regulations, relevant British and International Standards and Codes, project requirements for BREEAM and good building practice.

For details of all structural works associated with the proposed Phase 2 Works for Planning Application No. 1 – please refer to Train and Kemp Heritage Structural Assessment Document (reference 14392) revision 02 dated 4th December 2019.

For details of all building services and infrastructure upgrade works associated with the proposed Phase 2 Works for Planning Application No. 1 – please refer to Long and Partners Building Services Description of Systems Document (reference 171106 R01) dated 13th December 2019.

The following sections detail the architectural scope of works associated with this proposed Phase 2 Works for Planning Application No. 1.

2.0 DEMOLITION AND STRIP OUT WORKS

2.1 PROPOSALS

This document should be read in conjunction with the following architectural drawings:

| 3147 – P1 – 2102 A | Demolition Plan - Level 1 |
|--------------------|---|
| 3147 – P1 – 2202 A | Demolition Plan - Level 2 |
| 3147 – P1 – 2302 A | Demolition Plan - Level 3 |
| 3147 – P1 – 2402 A | Demolition Plan - Level 4 |
| 3147 – P1 – 2502 A | Demolition Plan - Level 5 |
| 3147 – P1 – 2602 A | Demolition Plan - Level 6 |
| 3147 – P1 – 2702 A | Demolition Plan - Level 7 |
| 3147 – P1 – 2802 A | Demolition Plan - Level 8 |
| 3147 – P1 – 2902 A | Demolition Plan - Level 9 |
| 3147 – P1 – 2X02 A | Demolition Plan - Levels, 10.5, 11, 12 and Core Roofs |
| 3147 – P1 – 2015 B | Core C - Lobby & Core Walls - Elevations |
| 3147 – P1 – 2016 A | Core A - Lobby & Core Walls - Elevations |
| 3147 – P1 – 2017 A | Core B – Lobby & Core Walls - Elevations |

Demolition and strip out proposals will be further developed throughout the Stage 4 design to reflect that latest project requirements but, in principle, are as detailed below.

Additional strip out / builders work may be required in connection with the strip out and isolation of M&E services above the suspended ceilings and through existing / retained walls. Refer to Long and Partner proposals for final details.

NOTE: Ensure no strip out / demolition works are undertaken without the required Listed Building Consent from the Local Authority as it is an offence to carry out any works requiring Listed Building Consent without such consent being obtained. UCL to provide copy of Listed Building Consent formal approval to the Main Contractor prior to commencement of demolition works detailed below.

2.2 SCOPE OF WORKS

Demolition Contractor to provide all appropriate RAMS for the required demotion and strip out works. Demotion and strip out works are to include the following:

2.2.1 ENABLING WORKS

- The Area of the Works is to be cleared of all staff / student work, materials and supplies in advance of handover to the Main Contractor.
- The Area of the Works is to be cleared of all loose furniture, e.g. desks, tables, chairs, coat racks, storage, etc. in advance of handover to the Main Contractor.
- Any items remaining in the area at time of handover are to be disposed of by Main Contractor.

2.2.2 ASBESTOS REMOVAL

- A Refurbishment and Demolition survey will be undertaken before any demolition work is carried out. This survey should locate and describe, as far as reasonably practicable, all ACMs in the Area of the Works and adjacent areas if additional access for building services connections is planned. The survey should be fully intrusive and involve destructive inspection, as necessary, to gain access to all areas, including those that may be difficult to reach.
- The Demolition Contractor should review the latest Asbestos R&D Survey Report and make sure they are aware of all potential locations for asbestos within the Area of the Works.
- Limited soft strip of items may be undertaken, and/or may be required, by the Demolition Contractor prior to the Asbestos Removal Specialists commencing works.
- HSE F10 Notification of Asbestos Removal is to be submitted prior to asbestos removal works and all works are to be undertaken by an approved Asbestos Removal Specialist in accordance with the agreed ACoP compliant plan.
- The Demolition Contractor should ensure that the required clean air testing and certification is in place prior to re-commencement of demotion and strip out works.

2.2.3 BUILDING SERVICES

- The Building Services Contractor should identify all live services and services routes within the Area of the Works and arrange isolations and terminations of all services that are to be stripped out / cut back / capped off prior to any demolition and strip out works being undertaken.

- The Building Services Contractor should identify any services and services routes within the Area of the Works that are to remain live throughout the works, i.e. if servicing floors above / below and/or required for life safety systems.
- The Building Services Contractor should confirm scope of works / provide strip out drawings identifying all building service elements that are to be stripped out within the Area of the Works. This should include, but not be limited to, the following:
 - All light fittings,
 - All power and data (in walls and in floor boxes),
 - Fire alarm systems (except where needed / modified to provide temporary construction site cover)
 - All radiators (note: Building Services Contractor to advise extent of associated pipework strip out works).
 - All sanitaryware, inclusive of associated supply and drainage pipework (note: UCL / Building Services Contractor to advise extent of pipework strip out works to avoid dead-legs).
 - All supply and extract grilles and associated ductwork
 - Any internal and external mechanical plant
- The Building Services Contractor should liaise with the Demolition Contractor and set out accurately on site all openings through existing concrete walls and slabs as detailed on the demolition drawings and in accordance with L&P strip out proposals and specifications. Structural Engineer is to approve any and all openings larger than 100mm diam. No openings are to be formed through structural members. Detailed method statement is to be provided for comment. Openings at high level, i.e. above ceiling, are indicated dashed on the drawings.

2.2.4 FLOORS

- Carefully remove existing carpet tiles throughout the Area of the Works.
- Carefully remove existing sheet vinyl flooring from kitchenette and toilet areas, inclusive of any plywood underlays.
- Carefully lift existing raised access floors where applicable.
- Remove any existing temporary / non-compliant steps, ramps and landings.

2.2.5 WALLS AND DOORS

- Make safe / disconnect and remove all M&E services that are wall-mounted / within partitions that are to be removed, e.g. dado trunking, electrical outlets, light switches, data outlets, ventilation controls, etc. in accordance with L&P strip out proposals and specifications.
- Remove all wall-mounted notice boards, white boards, etc...
- Remove any glazed partition system and associated doorsets to offices / meeting rooms.
- Remove existing metal stud and plasterboard partitions, together with associated doorsets.
- Remove existing blockwork partitions, together with associated doorsets.
- Subject to approval and Main Contractor's programme (i.e. with regard to retaining fire separation and security) carefully remove existing double doors leafs to main entrance doorsets onto each level to allow replacement with new. Retain and protect existing frames unless advised to the contrary.

2.2.6 WINDOWS

- Carefully remove existing secondary glazing system.
- Carefully remove all existing window blinds.
- Make safe / disconnect and cap off existing radiators and remove, in accordance with L&P strip out proposals and specifications, to facilitate removal of existing window cill boards and back-panels in order for Specialist Asbestos Contractor to remove the AIB panels below the windows.

2.2.7 CEILINGS

- Make safe / disconnect and remove all M&E services that are ceiling-mounted / within suspended ceiling grid / plasterboard margins that are to be removed, e.g. lights, PIR controls, fire / smoke detectors, speakers, etc. in accordance with L&P strip out proposals and specifications.
- Take down the existing 600x600mm ceiling tiles, any associated acoustic bags, suspended ceiling grid, trim and hanger systems throughout the Area of the Works.
- Carefully remove the existing perimeter plasterboard margins to ensure minimal remedial works to the structural soffit.

2.2.8 FIXTURES AND FITTINGS

- Carefully remove existing kitchenettes and toilets. Make safe / disconnect and cap off all M&E services that are within the units / IPS panelling / vanity units / etc. that are to be removed, e.g. sink, zip taps, fridges, etc. in accordance with L&P strip out proposals and specifications. Carefully strip out sanitaryware, plinths, sink units, worktops, IPS, vanity units, integral equipment, base units and wall units.
- Carefully remove any shelves and spur shelving brackets.
- Carefully remove existing reception counter and associated security / fire shutter.

3.0 WINDOW WORKS

3.1 PROPOSALS

The proposals covered by this document relate to the following elements of internal and external façade modification works:

- A. The provision of new secondary glazing generally throughout.
- B. The provision of opaque film internally to existing windows to conceal where plant areas and toilets / IPS is located.
- C. The provision of new blinds generally.

This document should be read in conjunction with the proposed plans and the following architectural typical detail drawings:

3147 - P1 - 2010 A Window Detail 1 - Secondary Glazing 3147 - P1 - 2011 A Window Detail 2 - Internal Wall Lining

3.2 SCOPE OF WORKS

Curtain Walling, Secondary Glazing, Window Film and Window Blind Contractors to provide all appropriate RAMS for the required curtain walling and window works. Curtain walling and window works are to include the following:

3.2.1 WORKS BY, AND COORDINATION WITH, OTHERS

- Asbestos removal will have been completed by Specialist Contractor prior to Curtain Walling / Window Contractors commencing on site. However the Curtain Walling / Window Contractors should ensure that the required clean air testing and certification is in place prior to commencement of any additional strip out works associated with the perimeter glazing systems.
- Existing window blinds and secondary glazing units are to be removed by the Demolition Contractor.
- New internal window cills and associated panelling and new insulation below windows are to be provided by others / the Joinery Contractor.
- Any making good and decoration works internally are to be completed by the Decorations Contractor in advance of final fix items.

3.2.2 BUILDING SERVICES

- The Building Services Contractor should identify any services and services routes associated with the perimeter glazing / windows that are to remain live throughout the works, i.e. if servicing floors below and/or required for life safety systems.

3.2.3 SECONDARY GLAZING

All as indicated on Window Treatment drawings and within the Specification. Secondary Glazing Subcontractor to:

- Survey, design, manufacture and install new vertical sliding sash secondary glazing modules, to match existing window module and colour / finish.
- Installation to be undertaken following completion of new perimeter low level boxings by Others.

3.2.4 INTERNAL WINDOW TREATMENTS

Subcontractors to:

- Clean, prepare and install opaque film to top and bottom windows of 'bays' within new Toilet Core areas behind new internal wall linings.

4.0 PARTITION & CEILING WORKS

4.1 PROPOSALS

The proposals covered by this document relate to the following elements of internal construction works:

- A. The construction of new metal stud and plasterboard partitions, inclusive of shaft-walls and wall lining systems with associated insulation in accordance with fire, acoustic and thermal requirements, together with timber skirtings where applicable.
- B. The installation of new solid doorsets throughout.
- C. The provision of suspended ceiling systems, inclusive of plasterboard soffits and acoustic rafts as indicated on RCPs.
- D. Decoration of all walls, ceilings, soffits and skirtings as appropriate.

This document should be read in conjunction with the proposed plans and the following architectural typical detail drawings:

3147 - P1 - 2012 A Ceiling Finishes - Typical Proposal 3147 - P1 - 2014 A Doorsets - Typical Proposal

4.2 SCOPE OF WORKS

Partition and Ceiling Contractors to provide all appropriate RAMS for the required fit out works. Partition and ceiling works are to include the following:

4.2.1 WORKS BY, AND COORDINATION WITH, OTHERS

- Asbestos removal will have been completed by Specialist Contractor prior to Partition and Ceiling Contractors commencing on site. However the Partition and Ceiling Contractors should ensure that the required clean air testing and certification is in place prior to commencement of any works associated with the perimeter glazing systems.
- New internal window cills and associated panelling are to be provided by the Joinery Contractor. Allowance may however need to be included for new insulation below windows.

4.2.2 BUILDING SERVICES

- The Building Services Contractor should identify any services and services routes that are to remain live throughout the works, i.e. if servicing floors below and/or required for life safety systems.
- The Building Services Consultant should identify all new services and containment routes and confirm extent of BWIC mechanical and electrical services.
- Partition and Ceiling Contractors to allow for full coordination with Building Services Contractors for integration of power, data, ductwork, etc...

4.2.3 SOLID PARTITIONS

- Construct new metal stud and plasterboard partitions, inclusive of plywood pattresses where required for fixings and insulation for acoustics in accordance with specifications.
- Construct new shaft wall risers / wall infills inclusive of plywood pattresses where required for fixings and insulation for acoustics in accordance with specifications.
- Form new door openings where indicated and to coordinated structural opening sizes.
- Allow for all builders work in connection with services, such as first fix conduits / cut outs for back boxes / openings for ductwork. All to be coordinated with Building Services Contractor and made good to maintain fire and acoustic ratings.
- All new partitions to be taped, filled and skimmed in preparation for decorations as detailed within specifications and similar to Phase 1.
- Supply and install new 100mm high timber skirtings. All fixings to be recessed and pelleted. Skirting be prepared for decorations as detailed within specifications and similar to Phase 1.

4.2.4 DOORS

- Design, manufacture, supply and install new internal door sets as indicated on proposed plans, door details drawings and Door Schedule. Particular care should be taken with installation of all doors where fire certification is required, and also acoustics i.e. drop seals should fully engage with floor.
- Provide sample of proposed door finish laminate, together with lippings and frame.
- Supply and install, in accordance with manufacturers recommendation and required fire certification works, all new door ironmongery as indicated for each doorset on Door and Ironmongery Schedules.
- Provide technical submissions for all ironmongery elements proposed together with sample board for UCL approval and retention on site.
- Where indicated doorsets are to be undercut by 10mm for ventilation as part of manufactured leaf.
- Where indicated some doorsets will need to incorporate access control systems. Allow for cable ways in / behind framing to suit the magnet locking devices and coordinate works with security Contractor.
- Liaise with Main Contractor to obtain UCL cylinders for all plant area doorsets prior to handover.

4.2.5 SOLID CEILINGS

- Design, manufacture, supply and install new plasterboard MF ceiling systems Toilets and Core Areas as indicated on the Proposed Reflected Ceiling Plans.
 - Tape, fill and skim and prepare ready for decorations within specifications and on Finishes Schedule.
 - Fully coordinate with lighting, smoke detection / sounders, emergency lighting and any other services in accordance with L&P design proposals.
 - Fully coordinated ceiling plans to be prepared and agreed by all parties prior to installation.
- Design, manufacture, supply and install new plasterboard down-stand bulkheads where required and as indicated on the Proposed Reflected Ceiling Plan.
 - Tape, fill and skim and prepare ready for decorations as within specifications and on Finishes Schedule.
 - Fully coordinate with recessed lighting and other services in accordance with L&P design proposals, i.e. include for installation of access panels where required.
- Design, manufacture, supply and install new 1200mm x 300mm metal plank ceilings tiles with support system and perimeter trims to central corridor areas for access as indicated on the Proposed Reflected Ceiling Plan.
- Design, manufacture, supply and install new 600mm x 600mm metal ceilings tiles with support system and perimeter trims to toilet lobby areas for access as indicated on the Proposed Reflected Ceiling Plan.

4.2.6 SUSPENDED ACOUSTIC CEILING SYSTEMS

- Design, manufacture, supply and install new acoustic integrated ceiling systems as indicated on the Proposed Reflected Ceiling Plans and to match similar systems installed in Phase 1. Fully coordinate within acoustic tiles the strip lighting, smoke detection / sounders, emergency lighting and any other services in accordance with L&P design proposals.

 Fully coordinated ceiling plans to be prepared and agreed by all parties prior to manufacture.
- Design, manufacture, supply and install new suspended acoustic rafts to as indicated on the Proposed Reflected Ceiling Plans and to match similar 40mm thick product installed in Phase 1. Fully coordinated ceiling plans to be prepared and agreed by all parties prior to manufacture.

4.2.7 DECORATIONS

- Decorations Contractor to satisfy themselves on condition of substrate prior to decoration works and undertake all preparation works to new plasterboard partitions and existing plastered walls, as appropriate. Complete full decorations works, to suit construction programme, as detailed in the following M60 specifications.
- Decorations Contractor to satisfy themselves on condition of substrate prior to decoration works and undertake all preparation works to new skirtings and/or other timber surfaces, as appropriate. Complete full decorations works, to suit construction programme, as detailed in the following M60 specifications.
- Decorations Contractor to satisfy themselves on condition of substrate prior to decoration works and undertake all preparation works to existing and new soffits, as appropriate. Complete full decorations works, to suit construction programme, as detailed in the following M60 specifications.
- Decorations Contractor to satisfy themselves on condition of substrate prior to decoration works and undertake all preparation works to new pipework, balustrading and/or other metal surfaces, as appropriate. Complete full decorations works, to suit construction programme, as detailed in the following M60 specifications.

5.0 TOILET CORE UPGRADE WORKS

5.1 PROPOSALS

The proposals covered by this document therefore relate to the upgrade and re-planning of toilet cores with unisex cubicles, ambulant unisex cubicle and accessible unisex toilet.

This document should be read in conjunction with the proposed plans and the following architectural typical detail drawings:

3147 – P1 – 2013 A Toilets – Typical Proposal

5.2 SCOPE OF WORKS

Subcontractors are to provide all appropriate RAMS for the required toilet construction and fit out works. Works are to include the following:

5.2.1 WORKS BY OTHERS

- New partitions and wall lining system to window wall are to be undertaken by Partition Contractor.
- New plasterboard suspended ceiling system to cubicles to be undertaken by Partition / Ceiling Contractor.
- Film and works to existing windows to be undertaken by Windows Contractor.
- New vinyl flooring to be installed by Flooring Contractor. Programming / coordination of IPS and flooring to be confirmed.
- All mechanical, electrical and public health plumbing works to be undertaken by Building Services Contractor.

5.2.2 CUBICLE PANEL SYSTEMS

- Toilet Works Contractor is to design, manufacture, supply and install new wood-effect laminated integrated wall panelling systems to the rear of the toilet cubicles, inclusive of cut outs for wc pans and flush control boxes. Panel at low level behind wc pan to be fixed. Mid panel with flush control boxes to be removable if required. Higher panel to be hinged and include finger recess within edge opening edge. Toilet Works Contractor to provide shop drawings, details of all fixings and samples of all materials for approval prior to manufacture.

 Provide extra over cost for providing a recessed shelf into the hinged panel. Recess box to be nom. 500mm wide x 500mm high.
- Toilet Works Contractor is to design, manufacture, supply and install new white laminated integrated wall panelling systems to the basin side of the toilet cubicles, inclusive of cut outs for services. Panel at low level to be removable if required. Mid panel with basin to be fixed, together with flush mirror section over. Panel at high level and to sides of basin to be removable if required. Toilet Works Contractor to provide shop drawings, details of all fixings and samples of all materials for approval prior to manufacture.
- Toilet Works Contractor is to design, manufacture, supply and install new white laminated wall lining to match IPS to all other walls to complete internal cubicle toilet wall finishes.
- Panelling to stop nom. 20mm above finished floor level with black / dark grey paint finish to WBP plywood at plinth level.
- Toilet Works Contractor is to design, manufacture, supply and install new veneer faced panelling fronts to cubicles inclusive of rebated doorsets, over-panels, hinges, locks, emergency release, etc.. Toilet Works Contractor to provide shop drawings, details of all fixings, ironmongery and samples of all materials for approval prior to manufacture.

5.2.3 SANITARYWARE / FIXTURES & FITTINGS

- Toilet Works Contractor is to supply and install new toilets and basins as detailed on the Sanitaryware Schedule. Fully coordinate with the Building Services plumbing contractors for installation of sanitaryware associated services.
- Toilet Works Contractor is to install new hand driers, supplied by UCL, as detailed on the Sanitaryware Schedule. Fully coordinate with the Building Services electrical contractors for installation of associated services.
- Toilet Works Contractor is to install new soap dispensers, toilet roll holders and grab rails as detailed on the Sanitaryware Schedule. Items to be provided 'free issue' by UCL.

6.0 FLOORING WORKS

6.1 PROPOSALS

The proposals covered by this document therefore relate to the new floor finishes throughout which will generally match the standard and specifications provided in Phase 1. This document should be read in conjunction with the proposed plans.

6.2 SCOPE OF WORKS


Flooring Contractors to provide all appropriate RAMS for the required flooring works. Flooring works are to include the following:

6.2.1 WORKS BY OTHERS


- Existing flooring materials (carpet and vinyl) and underlays are to be removed by the Demolition Contractor.
- Asbestos removal will have been completed by Specialist Contractor prior to Flooring Contractor commencing on site. However the Flooring Contractor should ensure that the required clean air testing and certification is in place prior to commencement of any additional strip out works associated with raised floors.

6.2.2 FLOOR FINISHES


- New floor finishes are to be supplied and installed throughout as detailed on the Proposed Floor Finish Plans and Finishes Schedule. Provide technical submission with samples of all finishes.
- Allow for matching 100mm high coved vinyl skirtings where indicated.
- Allow for stainless steel trims between carpet and vinyl floor finishes as detail.
- Allow for stair nosings where required.











Above, (left to right), example floor finishes installed during Phase 1: Vinyl Floor Finish to Toilets, Vinyl Floor Finish to Circulation, Carpet Floor Finish to Core Lobbies / Teaching Spaces / Corridors