

Pou







PIC. 02 - WASHING BAY




PIC. 05 - CUSTOMER / WAITING AREA



PIC. 03- DROPPED KERB



PIC. 04- SERVICING AREA



PIC. 06 - SERVICE AREA

Client	Site Address			Scale Unless Stated
SPEED MOTORCYCLES	16 CRICKLEWOOD BROADWAY NW2 3HD		18/12/19	
Title SITE IMAGES				Sheet size A2
This drawing remains the property of S-A ARCHILAB and cannot be copied or reproduced without prior written consent. Unless otherwise stated dimensions shown are in mm. All plans drawn at 1500mm above finish floor level Drawing SW0012/20			Sheet 5/5	

A B C D D E F G G