

2.00 THIS DRAWING IS TO READ IN CONJUNCTION WITH ALL OTHER SERVICES INSTALLATION DRAWINGS AND WITH CO-ORDINATED MECHANICAL AND ELECTRICAL DRAWINGS PREPARED BY IN2 ENGINEERING DESIGN PARTNERSHIP.

3.00 ALL CABLE CONTAINMENT SYSTEMS AT ROOF LEVEL SHALL BE OF GALVANISED STEEL CONSTRUCTION RAISED "OFF" THE ROOF LEVEL ON UNI-STRUT SUPPORT BRACKETS.

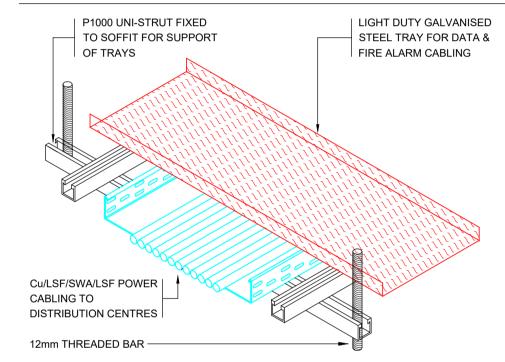
4.00 A SPACING OF 300mm WILL BE PROVIDED BETWEEN ALL L.V. POWER DISTRIBUTION CABLE TRAY / LADDER SYSTEMS AND FIRE DETECTION CONTAINMENT SYSTEMS

## CABLE CONTAINMENT SYSTEM REFERENCE KEY

225x50mm GALVANISED STEEL CABLE TRAY AT HIGH LEVEL FOR SUB-MAINS CABLE INSTALLATION.

100x50mm GALVANISED STEEL TRUNKING AT HIGH LEVEL FOR LIGHTING & GENERAL SERVICES.

150x50mm COMBINED ELV GALVANISED STEEL CABLE TRAY FOR I.T. STRUCTURED CABLING & FIRE ALARM.



DETAIL OF CABLE TRAY CROSS OVER

NOTE: ARCHITECTURAL DRAWING USED FOR COMPILATION OF IN2 DRAWING. ARCHITECTURAL DRAWING REVISION: DATE RECEIVED: 14.06.2019

JDT TH BF C2 CONSTRUCTION ISSUE S4 18.06.2019 S4 18.10.2018 CONSTRUCTION ISSUE KO TH BF C1 STATUS DATE DESCRIPTION DRN ENG APP REV



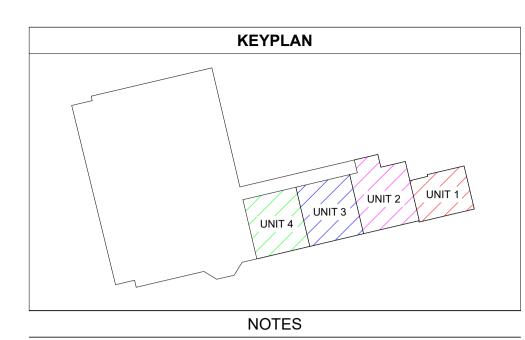
**ENGINEERING DESIGN PARTNERSHIP** DUBLIN . ATHLONE . BELFAST . LONDON

**BELSIZE PARK FIRESTATION** 

PLATINUM LAND

DRAWING TITLE ELECTRICAL SERVICES INSTALLATION GROUND FLOOR LEVEL CABLE CONTAINMENT SERVICES LAYOUT SCALE SIZE PROJECT REF: DRAWING No.





2.00 THIS DRAWING IS TO READ IN CONJUNCTION WITH ALL OTHER SERVICES INSTALLATION DRAWINGS AND WITH CO-ORDINATED MECHANICAL AND ELECTRICAL DRAWINGS PREPARED BY IN2 ENGINEERING DESIGN PARTNERSHIP.

3.00 ALL CABLE CONTAINMENT SYSTEMS AT ROOF LEVEL SHALL BE OF GALVANISED STEEL CONSTRUCTION RAISED "OFF" THE ROOF LEVEL ON UNI-STRUT SUPPORT BRACKETS.

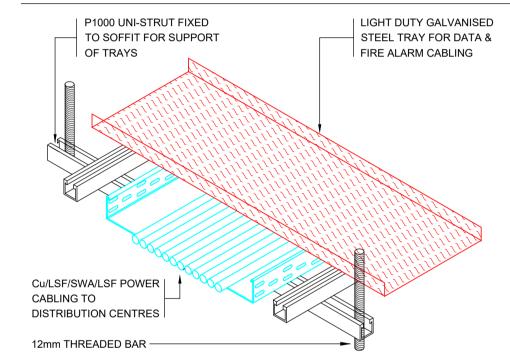
4.00 A SPACING OF 300mm WILL BE PROVIDED BETWEEN ALL L.V. POWER DISTRIBUTION CABLE TRAY / LADDER SYSTEMS AND FIRE DETECTION CONTAINMENT SYSTEMS

## CABLE CONTAINMENT SYSTEM REFERENCE KEY

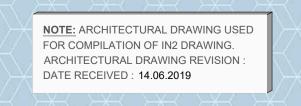
225x50mm GALVANISED STEEL CABLE TRAY AT HIGH LEVEL FOR SUB-MAINS CABLE INSTALLATION.

100x50mm GALVANISED STEEL TRUNKING AT HIGH LEVEL FOR LIGHTING & GENERAL SERVICES.

150x50mm COMBINED ELV GALVANISED STEEL CABLE TRAY FOR I.T. STRUCTURED CABLING & FIRE ALARM.



DETAIL OF CABLE TRAY CROSS OVER

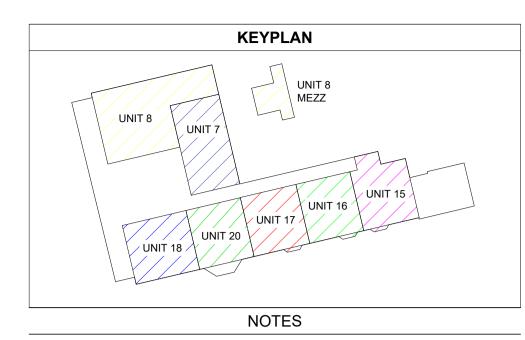












2.00 THIS DRAWING IS TO READ IN CONJUNCTION WITH ALL OTHER SERVICES INSTALLATION DRAWINGS AND WITH CO-ORDINATED MECHANICAL AND ELECTRICAL DRAWINGS PREPARED BY IN2 ENGINEERING DESIGN PARTNERSHIP.

3.00 ALL CABLE CONTAINMENT SYSTEMS AT ROOF LEVEL SHALL BE OF GALVANISED STEEL CONSTRUCTION RAISED "OFF" THE ROOF LEVEL ON UNI-STRUT SUPPORT BRACKETS.

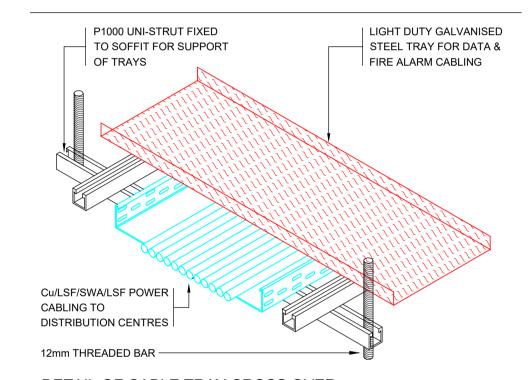
4.00 A SPACING OF 300mm WILL BE PROVIDED BETWEEN ALL L.V. POWER DISTRIBUTION CABLE TRAY / LADDER SYSTEMS AND FIRE DETECTION CONTAINMENT SYSTEMS

## CABLE CONTAINMENT SYSTEM REFERENCE KEY

225x50mm GALVANISED STEEL CABLE TRAY AT HIGH LEVEL FOR SUB-MAINS CABLE INSTALLATION.

100x50mm GALVANISED STEEL TRUNKING AT HIGH LEVEL FOR LIGHTING & GENERAL SERVICES.

150x50mm COMBINED ELV GALVANISED STEEL CABLE TRAY FOR I.T. STRUCTURED CABLING & FIRE ALARM.



DETAIL OF CABLE TRAY CROSS OVER

**NOTE:** ARCHITECTURAL DRAWING USED FOR COMPILATION OF IN2 DRAWING. ARCHITECTURAL DRAWING REVISION : DATE RECEIVED: 14.06.2019

JDT TH BF C2 CONSTRUCTION ISSUE S4 18.06.2019 KO TH BF C1 S4 18.10.2018 CONSTRUCTION ISSUE STATUS DATE DESCRIPTION DRN ENG APP REV



**ENGINEERING DESIGN PARTNERSHIP** DUBLIN . ATHLONE . BELFAST . LONDON

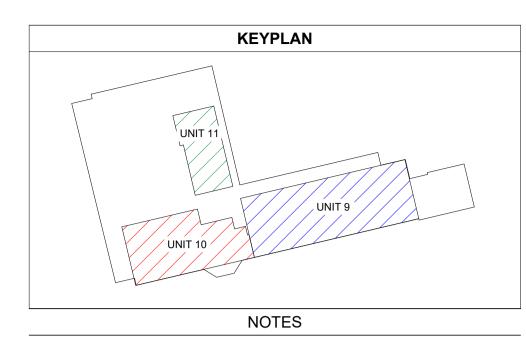
**BELSIZE PARK FIRESTATION** 

PLATINUM LAND

DRAWING TITLE ELECTRICAL SERVICES INSTALLATION FIRST FLOOR LEVEL CABLE CONTAINMENT SERVICES LAYOUT

SCALE SIZE PROJECT REF: DRAWING No. 





2.00 THIS DRAWING IS TO READ IN CONJUNCTION WITH ALL OTHER SERVICES INSTALLATION DRAWINGS AND WITH CO-ORDINATED MECHANICAL AND ELECTRICAL DRAWINGS PREPARED BY IN2 ENGINEERING DESIGN PARTNERSHIP.

3.00 ALL CABLE CONTAINMENT SYSTEMS AT ROOF LEVEL SHALL BE OF GALVANISED STEEL CONSTRUCTION RAISED "OFF" THE ROOF LEVEL ON UNI-STRUT SUPPORT

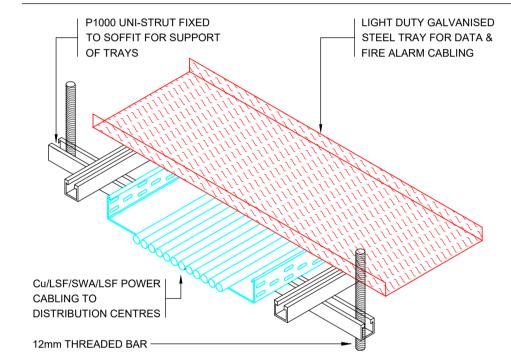
4.00 A SPACING OF 300mm WILL BE PROVIDED BETWEEN ALL L.V. POWER DISTRIBUTION CABLE TRAY / LADDER SYSTEMS AND FIRE DETECTION CONTAINMENT SYSTEMS

## CABLE CONTAINMENT SYSTEM REFERENCE KEY

225x50mm GALVANISED STEEL CABLE TRAY AT HIGH LEVEL FOR SUB-MAINS CABLE INSTALLATION.

100x50mm GALVANISED STEEL TRUNKING AT HIGH LEVEL FOR LIGHTING & GENERAL SERVICES.

150x50mm COMBINED ELV GALVANISED STEEL CABLE TRAY FOR I.T. STRUCTURED CABLING & FIRE ALARM.



DETAIL OF CABLE TRAY CROSS OVER

**NOTE:** ARCHITECTURAL DRAWING USED FOR COMPILATION OF IN2 DRAWING. ARCHITECTURAL DRAWING REVISION: DATE RECEIVED: 14.06.2019

JDT TH BF C2 CONSTRUCTION ISSUE S4 18.06.2019 S4 18.10.2018 CONSTRUCTION ISSUE KO TH BF C1 STATUS DATE DESCRIPTION DRN ENG APP REV



**ENGINEERING DESIGN PARTNERSHIP** DUBLIN . ATHLONE . BELFAST . LONDON

PLATINUM LAND

**BELSIZE PARK FIRESTATION** 

DRAWING TITLE ELECTRICAL SERVICES INSTALLATION SECOND FLOOR LEVEL CABLE CONTAINMENT SERVICES LAYOUT

SCALE SIZE PROJECT REF: DRAWING No.