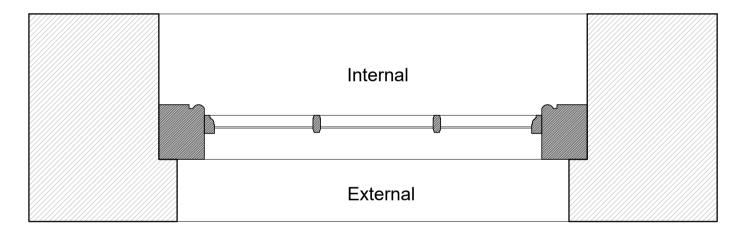
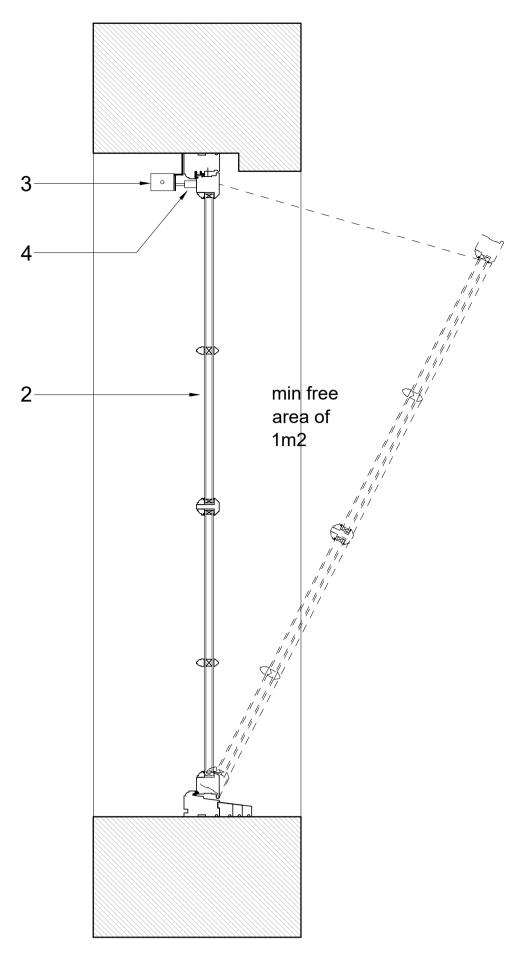


Scale 1:10@A1 1:20@A3

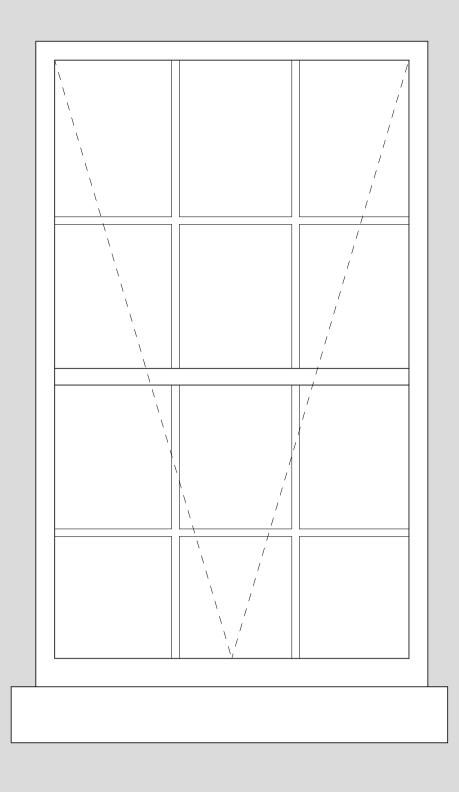
Scale 1:10@A1 1:20@A3



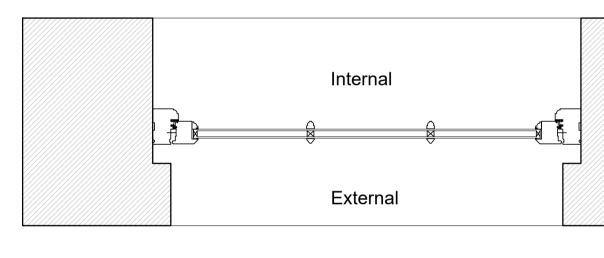
03 Window Plan - Existing Scale 1:10@A1 1:20@A3



01 Window Section-Proposed Scale 1:10@A1 1:20@A3



02 External Window Elevation-Proposed Scale 1:10@A1 1:20@A3



03 Window Plan - Proposed Scale 1:10@A1 1:20@A3



Notes

- Dimensions are in millimeters unless stated otherwise.
- Levels are in metres above AOD unless stated otherwise. - All drawings to be read in conjunction with relevant
- specifications, all relevant engineers and specialists' drawings and specifications + any other documents as specified by Thirdway Architecture.
- Report any discrepancies in writing to Thirdway Architecture.
- All dimensions are subject to site survey and are to be verified on site by the contractor before proceeding.

© Thirdway Architecture Ltd

Key

- 1. Existing timber sash window
- 2. New bespoke timber 'dummy sash window' to match existing window style and paint colour
- 3. Actuator, to sit discreetly behing window frame 4. Vent bracket

Note:

Existing window profile and opening size to be surveyed by window specialist prior to detail design and fabrication

0	0.5						1
Scale bar 1:10@A1 1:20@A3							

Description

Rev. Date


ISSUE FOR PLANNING 02/05/19 -

Project

Client

Scale @ A1

1:10



THIRDWAYARCHITECTURE

Morelands 5-23 Old Street EC1V9HL London

www.thirdwayarchitecture.com 020 7054 1145

Number 032-TWA-XX-XX-DR-AR-37000

12-22 Theobalds Road

Fernglen Properties Ltd.

Drawing Title AOV Windows - Typical Details



-

Scale @ A3

1:20