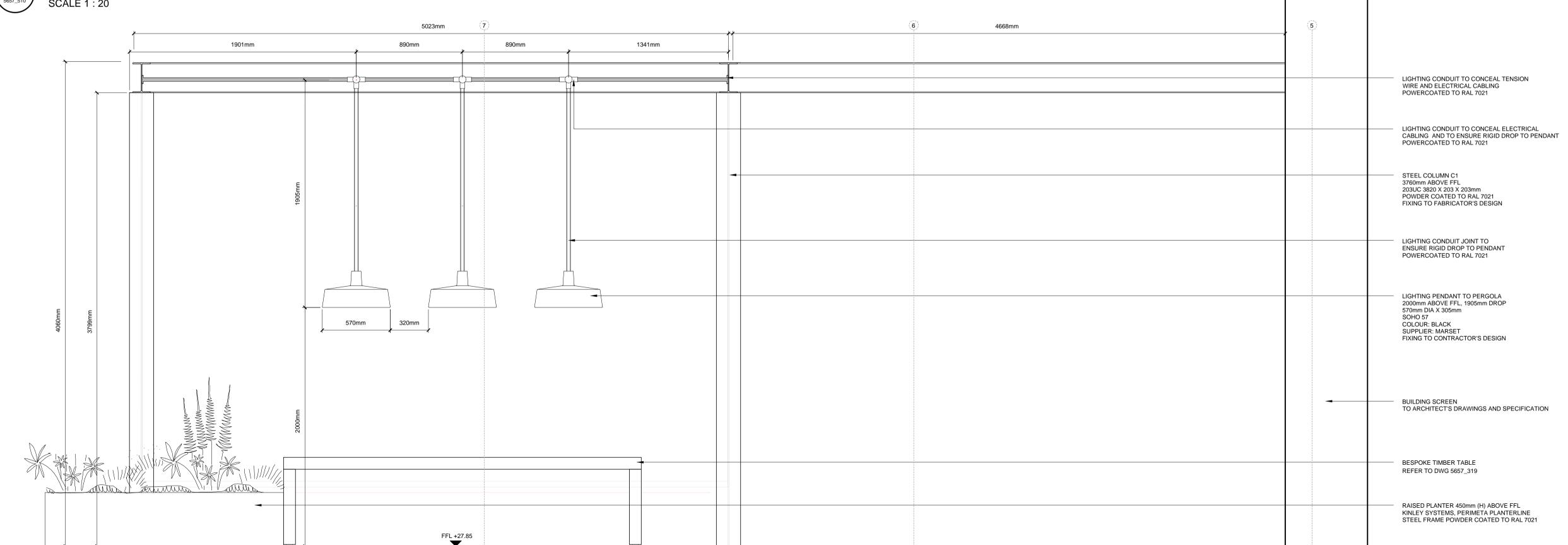
TYPICAL UPLIGNTING TO RAISED PLANTER



LIGHTING PENDANT TO PERGOLA

LEGEND

1. This drawing is to be read in conjunction with all other drawings and specifications. 2. Do not scale off this drawing. Written dimensions to be taken only. 3. Any discrepancies found between this drawing and other drawings and specifications in the construction documents must be referred to the

Landscape Architect prior to work commencing.

4. This drawing must not be copied in whole or in part without written consent of LDA design. 5. These drawings are for finishes only. All foundation, fixing, paving depths and drainage details to be provided by others. 6. All dimensions in mm unless otherwise stated.

7. Where dimension sizes of units are given they state length x width x

REFER TO GENERAL ARRANGEMENT LAYOUT AND REFERENCE

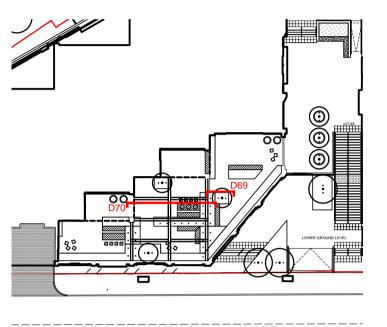
REFER TO HARDWORKS LAYOUT AND REFERENCE PLAN DWG

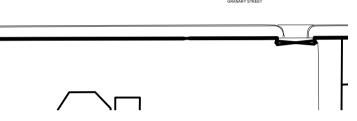
REFER TO FURNITURE LAYOUT AND REFERENCE PLAN DWG

REFER TO SOFTWORKS LAYOUT AND REFERENCE PLAN DWG

REFER TO LIGHTING LAYOUT AND REFERENCE PLAN DWG

TO BE READ IN-CONJUNCTION WITH LANDSCAPE ARCHITECT'S EXTERNAL WORKS SPECIFICATION.





## **READ THIS FIRST**

Note for Contractors
This drawing should be considered alo

This drawing should be considered along with the risk information contained in the CDM Pre Construction Information. This information will include details of the SIGNIFICANT risks which LDA Design has identified which may arise from constructing their designs shown on this drawing. A Competent Contractor should be aware of the typical risks associated with doing this work.

Note for Workers

DO NOT START YOUR WORK unless you know the Risks and Controls relating to the work on this drawing (including SAFE SEQUENCES OF WORK and EQUIPMENT).

Do not issue copies of parts of this drawing without the above Note for Workers (unless you are sure that the Workers can undertake the

A Construction issue REV. DESCRIPTION

AW 21/01/19 APP. DATE

T: 01392 260 430

DRAWN AW

LDĀDESIGN

101 Camley Street

DRAWING TITLE Stage 5: Construction **Lighting Details** 

Sheet 01 ISSUED BY Exeter DATE Jan 2019

SCALE@A1 1:20 CHECKED RAs STATUS Construction APPROVED RAs

DWG. NO 5657\_510

No dimensions are to be scaled from this drawing. All dimensions are to be checked on site. Area measurements for indicative purposes only. © LDA Design Consulting Ltd. Quality Assured to BS EN ISO 9001 : 2008