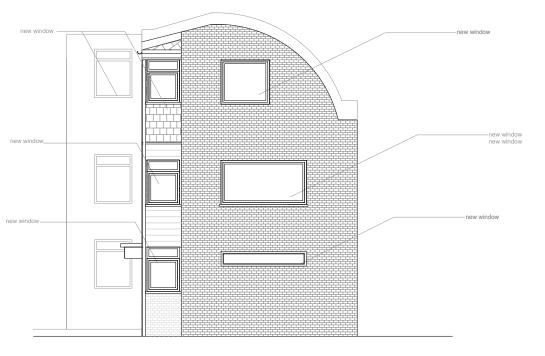


WEST ELEVATION (N5)



EAST ELEVATION (N6)


0 M 1 M 5 M 10 M 20 M NOTES:

- 1. DO NOT SCALE FROM THIS DRAWING
- 2. ALL DIMENSIONS ARE IN METERS UNLESS OTHERWISE SPECIFIED

- 4. ALL MEASUREMENTS

 ARE SUBJECT TO CONFIRMATION BY THE

 CONTRACTOR DURING THE WORKS ON SITE.
- 5 THIS DRAWING IS TO BE READ IN CONJUNCTION WITH ALL RELEVANT ARCHITECTURAL AND ENGINEER DRAWINGS AND SPECIFICATIONS
- 6 THIS DRAWING IS A CONCEPT LAYOUT NOT FOR CONSTRUCTION PURPOSES

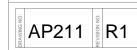


PROJECT:

5-6 ROSSLYN PARK MEWS NW3 5NJ

CLIENT:

ARCHITECTURAL DRAWINGS



DRAWING

PROPOSED SIDE ELEVATIONS

APPROVED BY

DRAWN BY

1/100@A3

11/06/2019

KOKORELIAARCHITECTS