


# EXTERIOR GRAPHIC DETAILS THE PULLMAN HOTEL, LONDON

FEB 2019

## CAFE ENTRANCE





### 1

### PROJECTING SIGN

Internally illuminated projecting sign. Fret cut blackened steel casing with off white semi-transparent acrylic behind.

All fixings to match, signage contractor to advise on fixing method.

Artwork: W572 mm x H572mm

Metal surround: W600 mm x H600mm x D150mm

Materials:

Casing: Blackened steel

Acrylic Panels: Warm white semi transparent acrylic.

All samples to be approved by Mystery.

600mm 150mm 28mm

For further details see DRG. 8217\_SF02



### 2

### BRICK WALL LOGO


Painted logo in solid white.

See detail drawing for positioning details.

Signage contractor to advise on method.

Artwork: W2690mm x H2690mm

Please note: The entrance door must partially crop the artwork provided.



For further details see DRG. 8217\_SF02



### 3

#### **DOOR SIGNAGE**

Corten steel panel with painted signage applied.

Door: W2290mm x H786mm

Sign: W530mm x H584mm

Contractor to advise on method.

Mystery to approve all samples.





530mm


# BELLE PRESS

COFFEE AND SANDWICHES

For further details see DRG. 8217\_SF02



### RESTAURANT ENTRANCE







ITEM OMITTED






### LEFT SIDE LOGO SIGN

Corten steel panel with fret cut signage and internal illumination attached to existing cladding.

Sign: W1100mm x H995mm

Warm white semi transparent acrylic panel to sit flush behind fret cut lettering with internal LED illumination behind.

Mystery to approve all samples.





For further details see DRG. 8217\_SF01



### 8 MENU BOARD SIGN

Corten steel menu case with lockable access.


To hold A3 menu poster printed in full colour (CMYK). Artwork provided to scale 1:1.

Painted logo to top in black. Contractor to advise on method.

Artwork: W297 mm x H420mm Frame: W400 mm x H600mm

Case to have internal LED edge illumination.

Mystery to approve all samples.





For further details see DRG. 8217\_SF01



### 8 RIGHT SIDE LOGO SIGN

New black anodized aluminium sigange panel to match existing with fret cut signage to be fixed to be pinned off.

Sign: Approx 900 x 900mm Material: Brushed Brass Effect Laminate

Mystery to approve all samples.



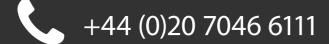


For further details see DRG. 8217\_SF01



### LONDON

Mystery Ltd.
33 Greenwood Place,
London NW5 1LB, UK.



design@mystery.co.uk

### LOS ANGELES

