St John's Wood Park PLANNING DRAWING ISSUE SHEET

77 Bastwick Street London EC1V 3PZ T +44(0)20 7336 7353 E uk@ml-architects.com

MaccreanorLavington

Project No: 673

DWG NO.

Doc No : MLUK-673.10.01-P

DESCRIPTION

Vijverhofstraat 47 3032 SB Rotterdam 730 3000 T +31(0)10 443 9060 E nl@maccreanorlavington.com

SCALE

SIZE

REV.

SITE AND CO	ONTEXT								
MLUK	673	Α	Р	XX	0100	Location Plan	1:1250	А3	R01
MLUK	673	Α	Р	XX	0110	Existing Site Plan	1:500	А3	
MLUK	673	Α	Р	XX	0120	Proposed Site Plan	1:500	А3	R01
MLUK	673	Α	Р	XX	0310	Existing East and West Street Sections	1:500	А3	
MLUK	673	Α	Р	XX	0320	Proposed East and West Street Sections	1:500	А3	R01
BUILDING G	SA PLANS	S							
MLUK	673	Α	Р	XX	1199	Basement GA Plan	1:100	А3	
MLUK	673	Α	Р	XX	1200	Ground Floor GA Plan	1:100	А3	R01
MLUK	673	Α	Р	XX	1201	1st Floor GA Plan	1:100	А3	R02
MLUK	673	Α	Р	XX	1202	2nd Floor GA Plan	1:100	А3	R01
MLUK	673	Α	Р	XX	1203	3rd Floor GA Plan	1:100	А3	R01
MLUK	673	Α	Р	XX	1204	4th Floor GA Plan	1:100	А3	R01
MLUK	673	Α	Р	XX	1205	5th Floor GA Plan	1:100	А3	R01
MLUK	673	Α	Р	XX	1206	Roof GA Plan	1:100	А3	R01
BUILDING S	ECTIONS	5							
MLUK	673	Α	Р	XX	2200	Cross Section	1:100	А3	R02
MLUK	673	Α	Р	XX	2201	Long Section	1:100	А3	R02
BUILDING E	LEVATIO	NS							
MLUK	673	Α	Р	XX	3200	North and East Elevations	1:100	А3	R02
MLUK	673	Α	Р	XX	3201	South and West Elevations	1:100	A3	R02
AXO BAY ST	TUDIES								
MLUK	673	Α	Р	XX	3800	Bay Study 01 - East Elevation - Top Floor Maisonettes	nts	A3	R02
MLUK	673	Α	Р	XX	3801	Bay Study 02 - East Elevation - Entrance	nts	A3	R01
MLUK	673	Α	Р	XX	3802	Bay Study 03 - East Elevation - Ground Floor Maisonette	nts	A3	
MLUK	673	Α	Р	XX	3803	Bay Study 04 - West Elevation - Top Floor Maisonettes	nts	A3	R02
LANDSCAPE	E				1				
MLUK	673	Α	Р	XX	4000	Landscape Strategy - Plan	1:100	A3	R01
MLUK	673	Α	Р	XX	4001	Landscape Strategy - Section	1:50	A3	
GENERAL ST	TRATEGI	ES		1					
MLUK	673	Α	Р	XX	4110	Waste Strategy - Ground Floor Plan	1:100	A3	R01
MLUK	673	Α	Р	XX	4120	Cycle Strategy - Ground Floor Plan	1:100	A3	R01
MLUK	673	Α	Р	XX	4129	Access Strategy Plans - Basement Plan	1:100	A3	R01
MLUK	673	Α	Р	XX	4130	Access Strategy Plans - Ground Floor Plan	1:100	A3	R01
MLUK	673	Α	Р	XX	4131	Access Strategy - 1st Floor Plan	1:100	A3	R02
MLUK	673	Α	Р	XX	4132	Access Strategy - 2nd Floor Plan	1:100	A3	R01
MLUK	673	Α	Р	XX	4135	Access Strategy - 5th Floor Plan	1:100	A3	R01
MLUK	673	Α	Р	XX	4136	Access Strategy - Roof Plan	1:100	A3	R01
UNIT PLANS	1								
MLUK	673	A	P	XX	5000	Typical 283P Apartment	1:50	A3	R01
MLUK	673	A	P	XX	5001	Typical 3B4P Apartment	1:50	A3	R01
MLUK	673	A	Р	XX	5002	Basement 4B7P Maisonette - Lower Floor	1:50	A3	204
		Α	Р	XX	5003	Ground Floor 4B7P Maisonette - Upper Floor	1:50	A3	R01
MLUK	673		_			4th Floor 4B6P Maisonette - Type 01 - Lower Floor	1:50	A3	R01
MLUK	673	Α	Р	XX	5004				
MLUK MLUK	673 673	A	Р	XX	5005	5th Floor 4B6P Maisonette - Type 01 - Upper Floor	1:50	А3	R01
MLUK MLUK MLUK	673 673	A A	P P	XX XX	5005 5006	5th Floor 4B6P Maisonette - Type 01 - Upper Floor 4th Floor 4B6P Maisonette - Type 02- Lower Floor	1:50 1:50	A3 A3	R01 R01
MLUK MLUK	673 673	A	Р	XX	5005	5th Floor 4B6P Maisonette - Type 01 - Upper Floor	1:50	А3	R01

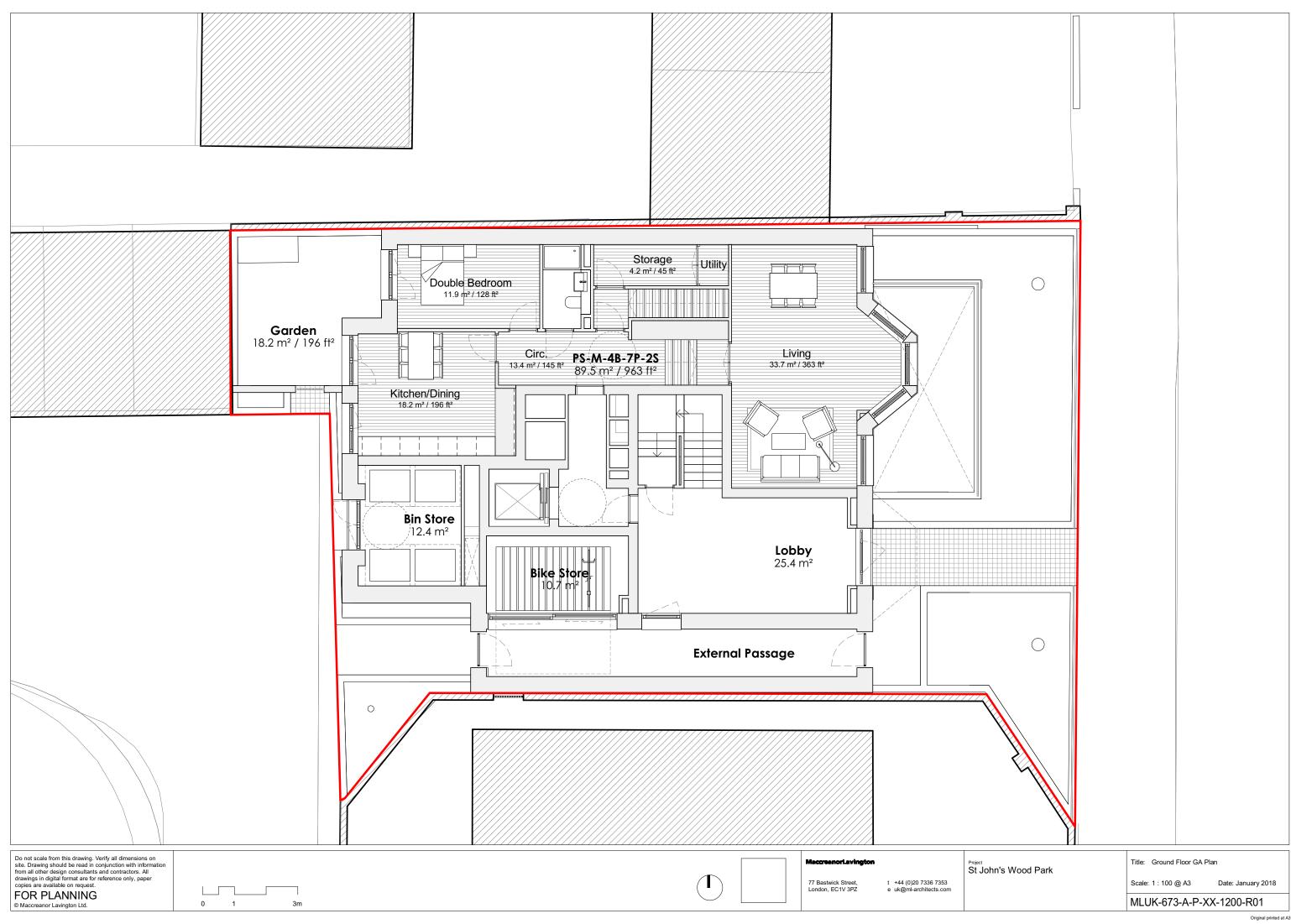


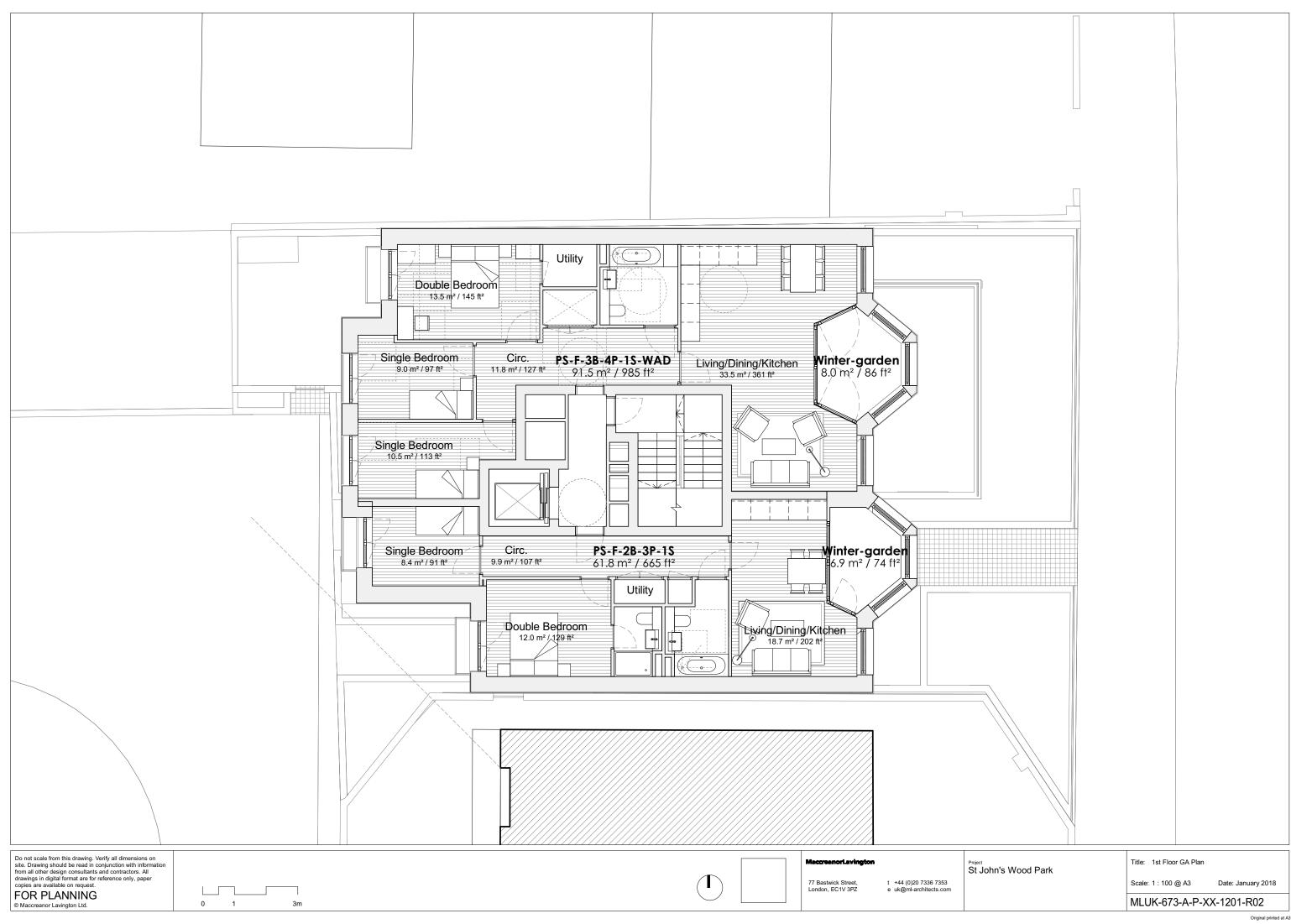
Project: Land adjacent to 1 St. John's Wood Park

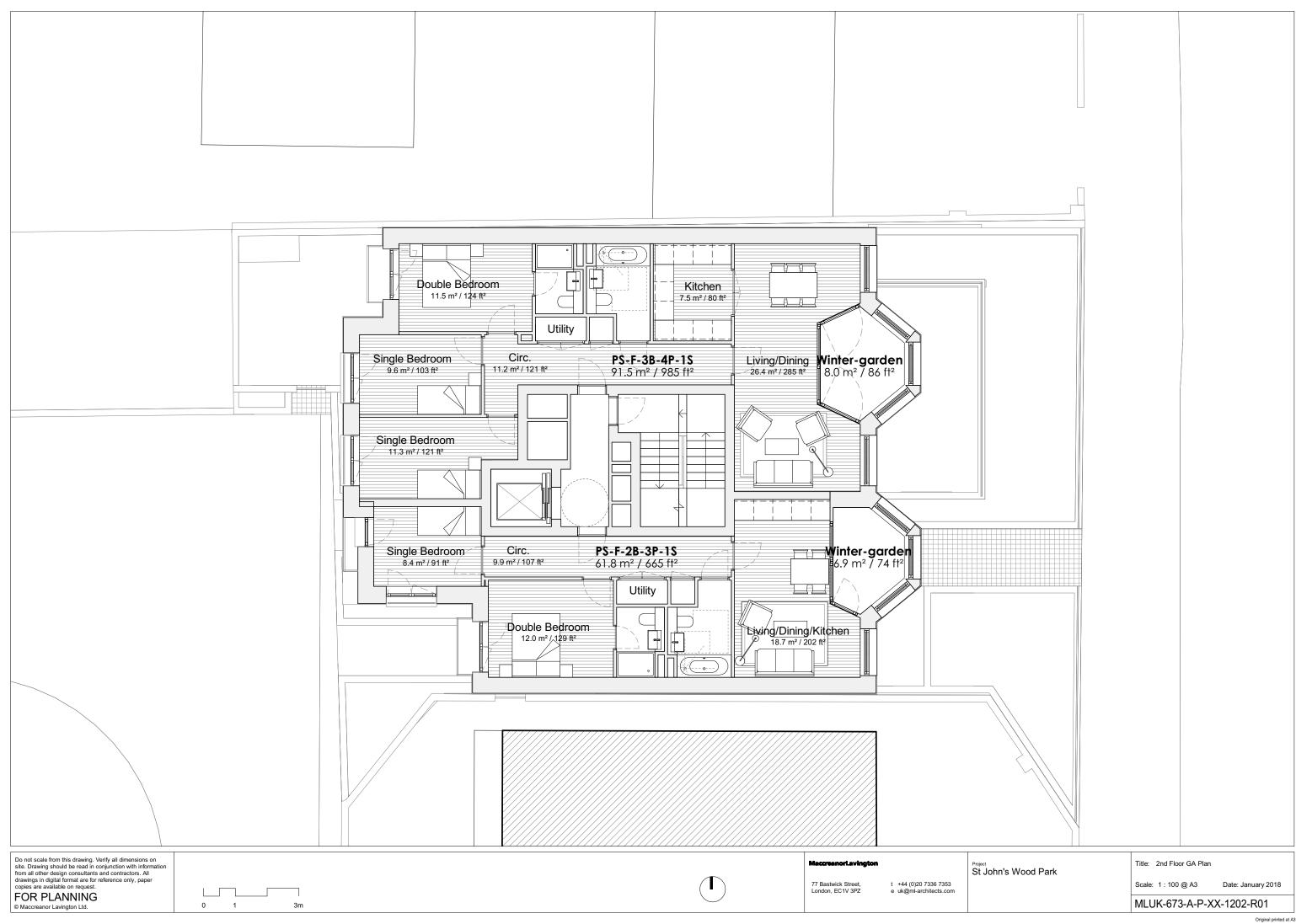
Date: 21.01.2019 Our ref. 2018/4763/P

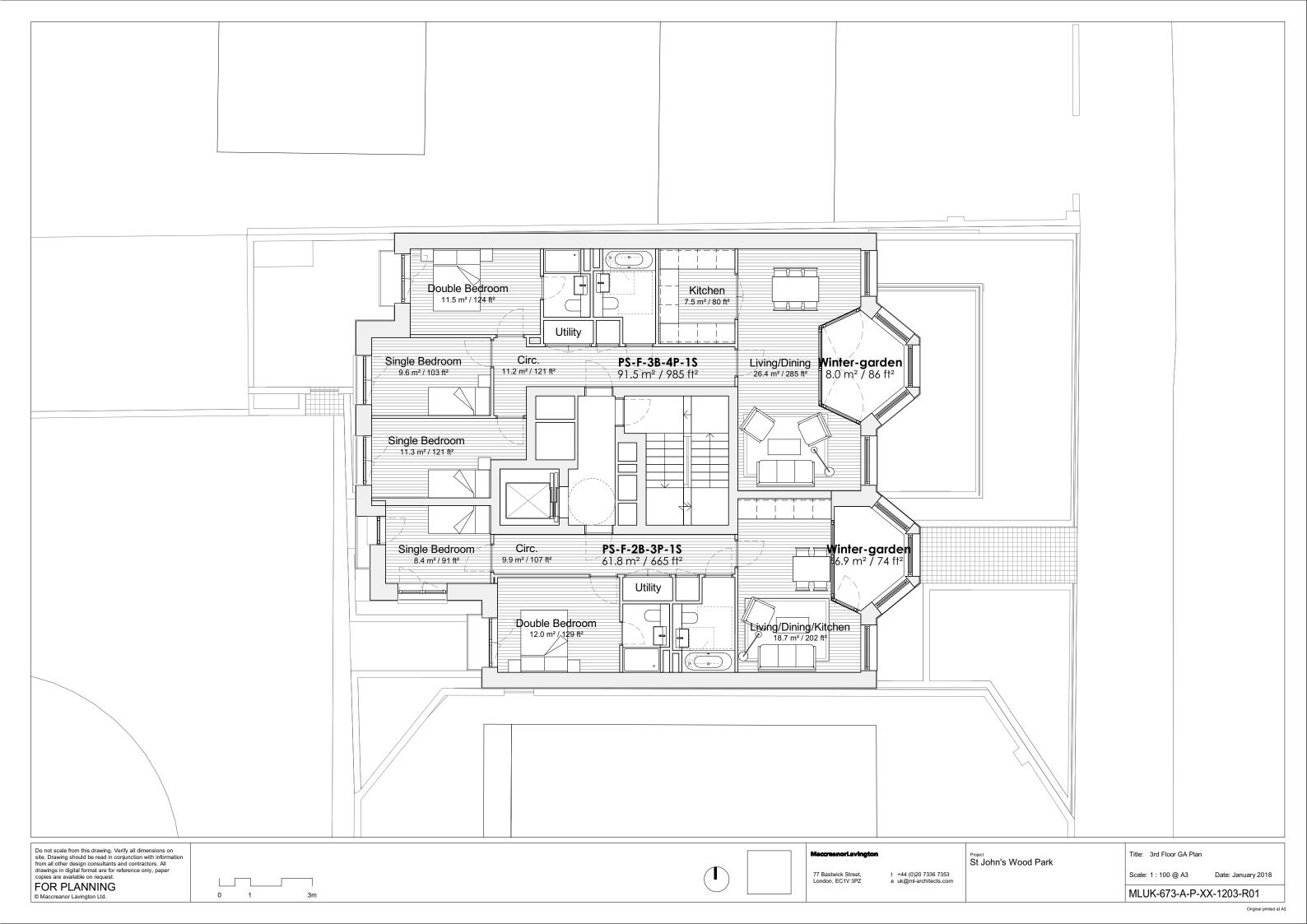
Substitute Drawings		
<u>Description</u>	Previously submitted	To be superseded by:
Location Plan	0100	0100 Rev. 01
Proposed Site Plan	0120	0120 Rev. 01
Proposed East and West Street Sections	0320	0320 Rev. 01
Ground Floor GA Plan	1200	1200 Rev. 01
1 st Floor GA Plan	1201 Rev. 01	1201 Rev. 02
2 nd Floor GA Plan	1202	1202 Rev. 01
3 rd Floor GA Plan	1203	1203 Rev. 01
4 th Floor GA Plan	1204	1204 Rev. 01
5 th Floor GA Plan	1205	1205 Rev. 01
Roof GA Plan	1206	1206 Rev. 01
Cross Section	2200 Rev. 01	2200 Rev. 02
Long Section	2201 Rev. 01	2201 Rev. 02
North and East Elevations	3200 Rev. 01	3200 Rev. 02
South and West Elevations	3201 Rev. 01	3201 Rev. 02
Bay Study 01 – East Elevation – Top Floor Maisonettes	3800 Rev. 01	3800 Rev. 02
Bay Study 04 – West Elevation – Top Floor Maisonettes	3803 Rev. 01	3803 Rev. 02
Landscape Strategy - Plan	4000	4000 Rev. 01
Waste Strategy – Ground Floor Plan	4110	4110 Rev. 01
Cycle Strategy – Ground Floor Plan	4120	4120 Rev. 01
Access Strategy Plans – Ground Floor Plan	4130	4130 Rev. 01
Access Strategy – 1st Floor Plan	4131 Rev. 01	4131 Rev. 02
Access Strategy – 2 nd Floor Plan	4132	4132 Rev. 01
Access Strategy – 5 th Floor Plan	4135	4135 Rev. 01
Access Strategy – Roof Plan	4136	4136 Rev. 01
<u> </u>		
Typical 2B3P Apartment	5000	5000 Rev. 01
Typical 3B4P Apartment	5001	5001 Rev. 01
Ground Floor 4B7P Maisonette – Upper Floor	5003	5003 Rev. 01
4 th Floor 4B6P Maisonette – Type 01 – Lower Floor	5004	5004 Rev. 01
5 th Floor 4B6P Maisonette – Type 01 – Upper Floor	5005	5005 Rev. 01
4 th Floor 4B6P Maisonette – Type 02 – Lower Floor	5006	5006 Rev. 01
5 th Floor 4B6P Maisonette – Type 02 – Upper Floor	5007	5007 Rev. 01
Wheelchair Adaptable 3B4P Apartment	5010	5010 Rev. 01

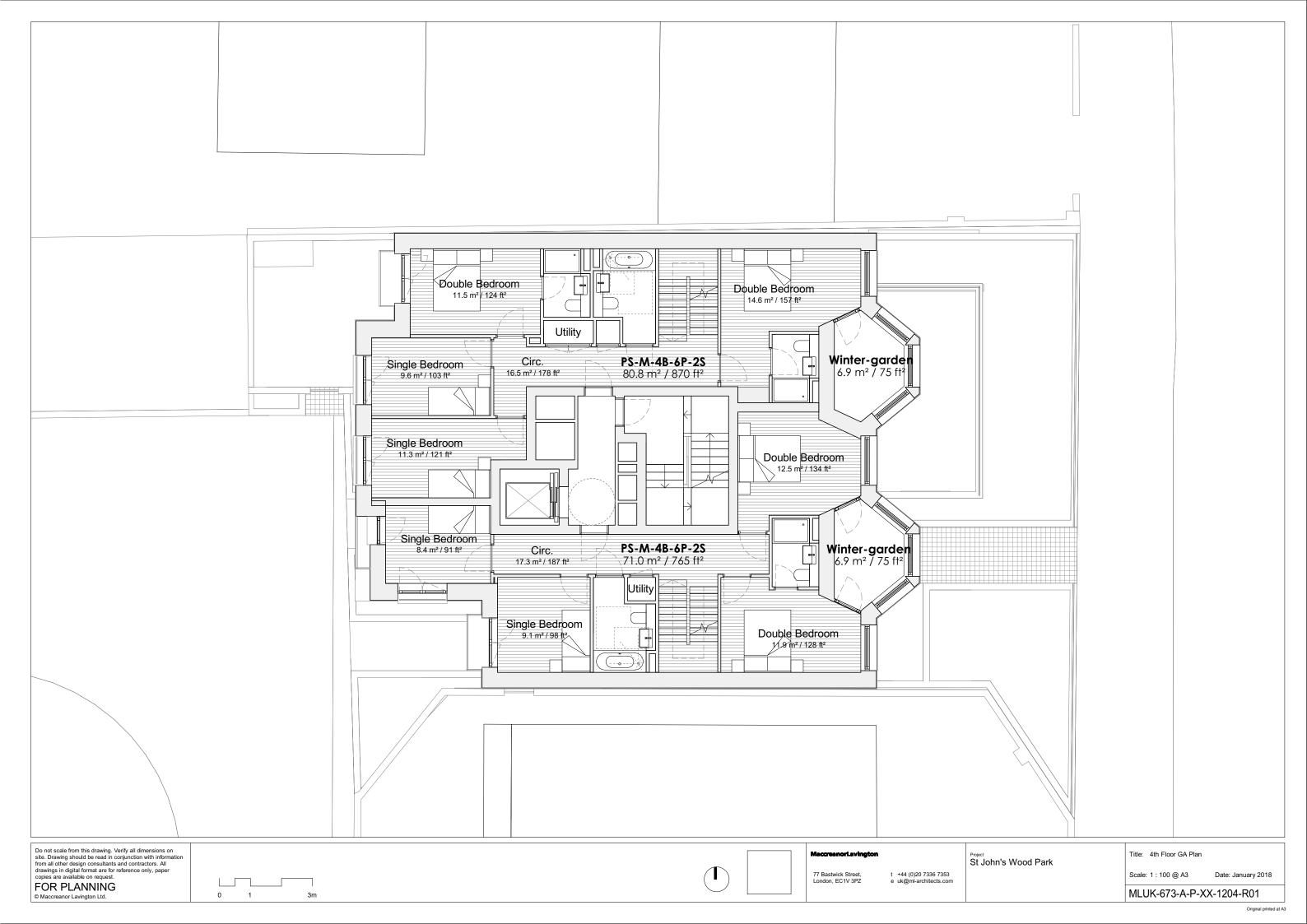




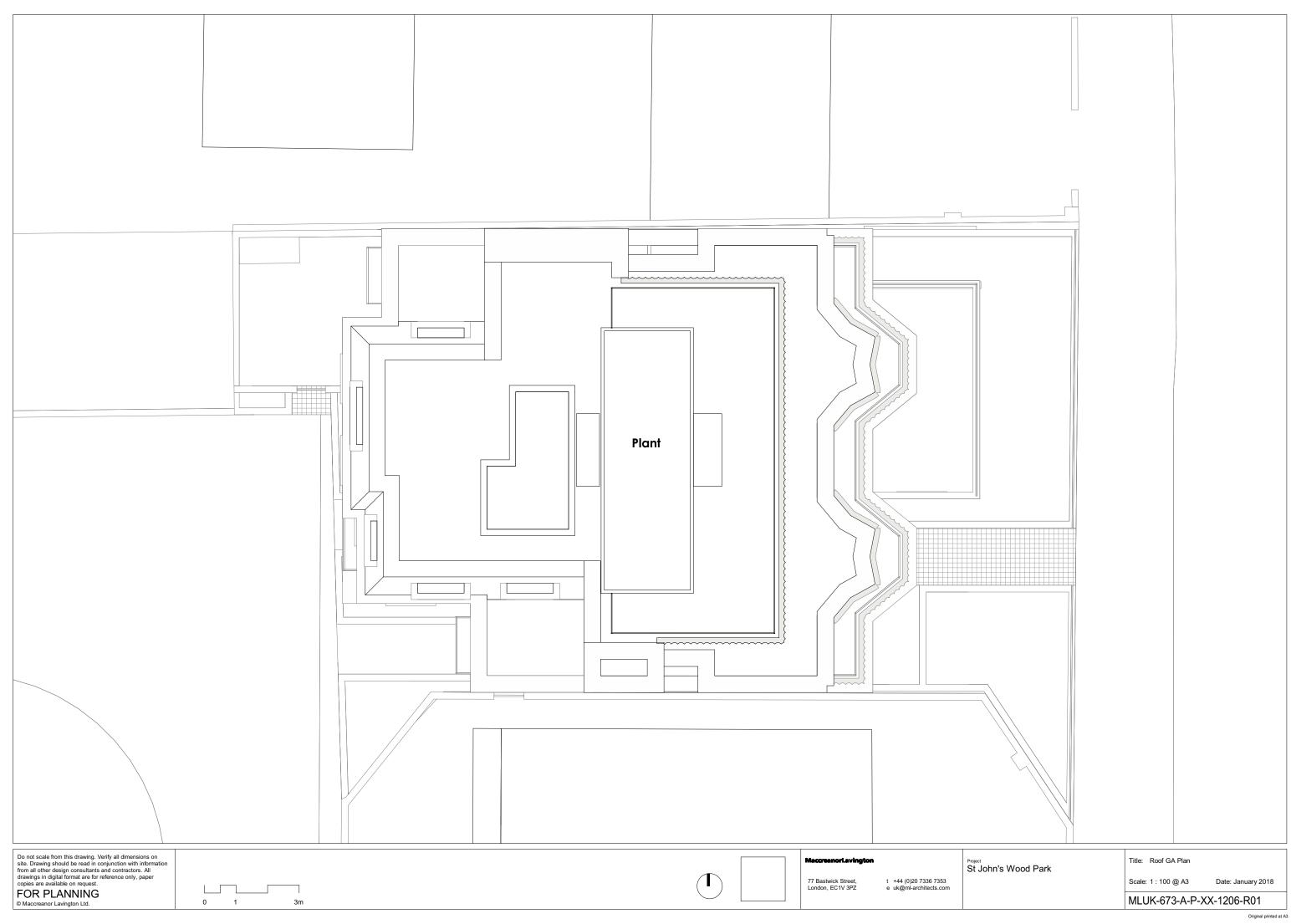






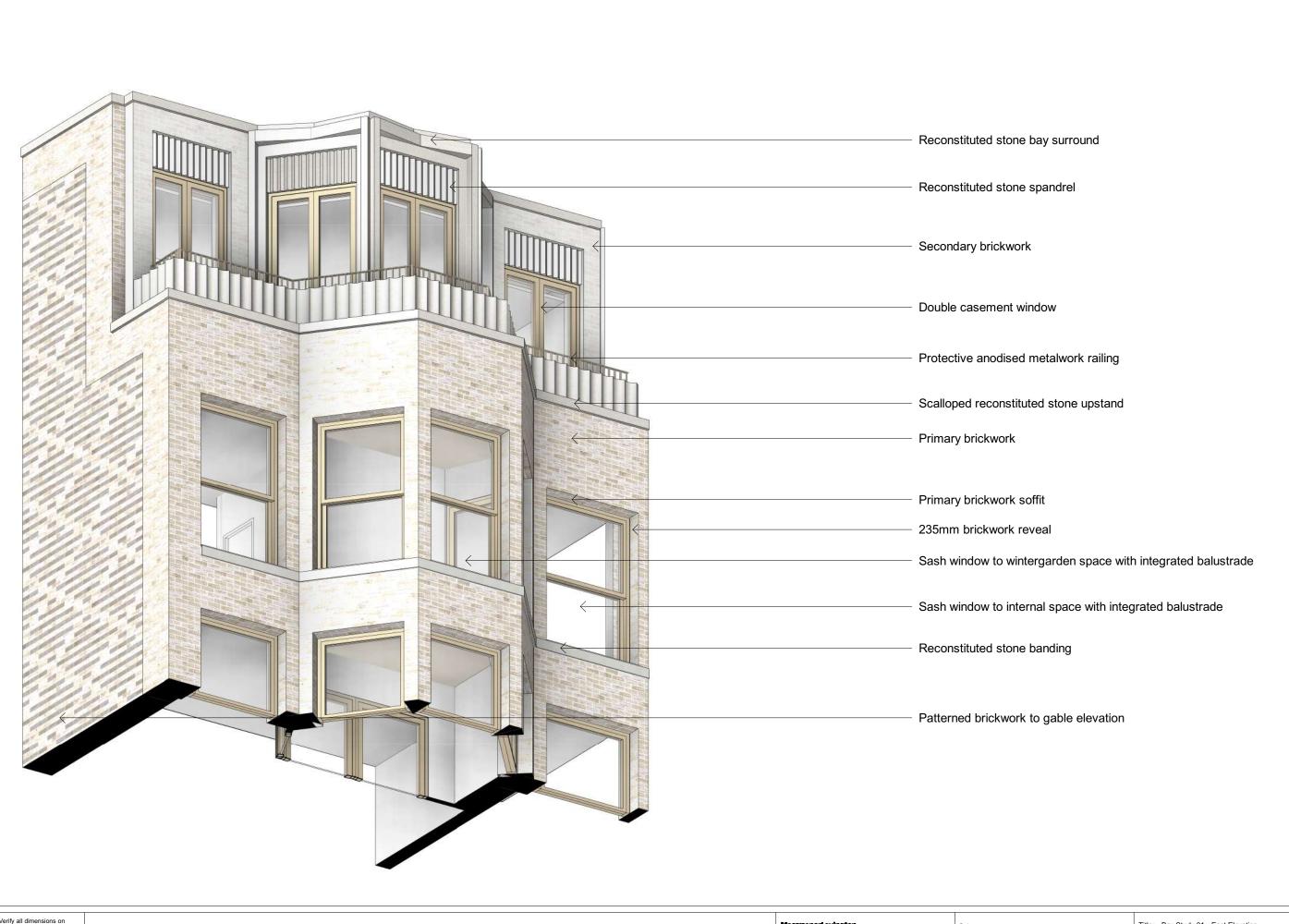












Do not scale from this drawing. Verify all dimensions on site. Drawing should be read in conjunction with information from all other design consultants and contractors. All drawings in digital format are for reference only, paper copies are available on request.

FOR PLANNING

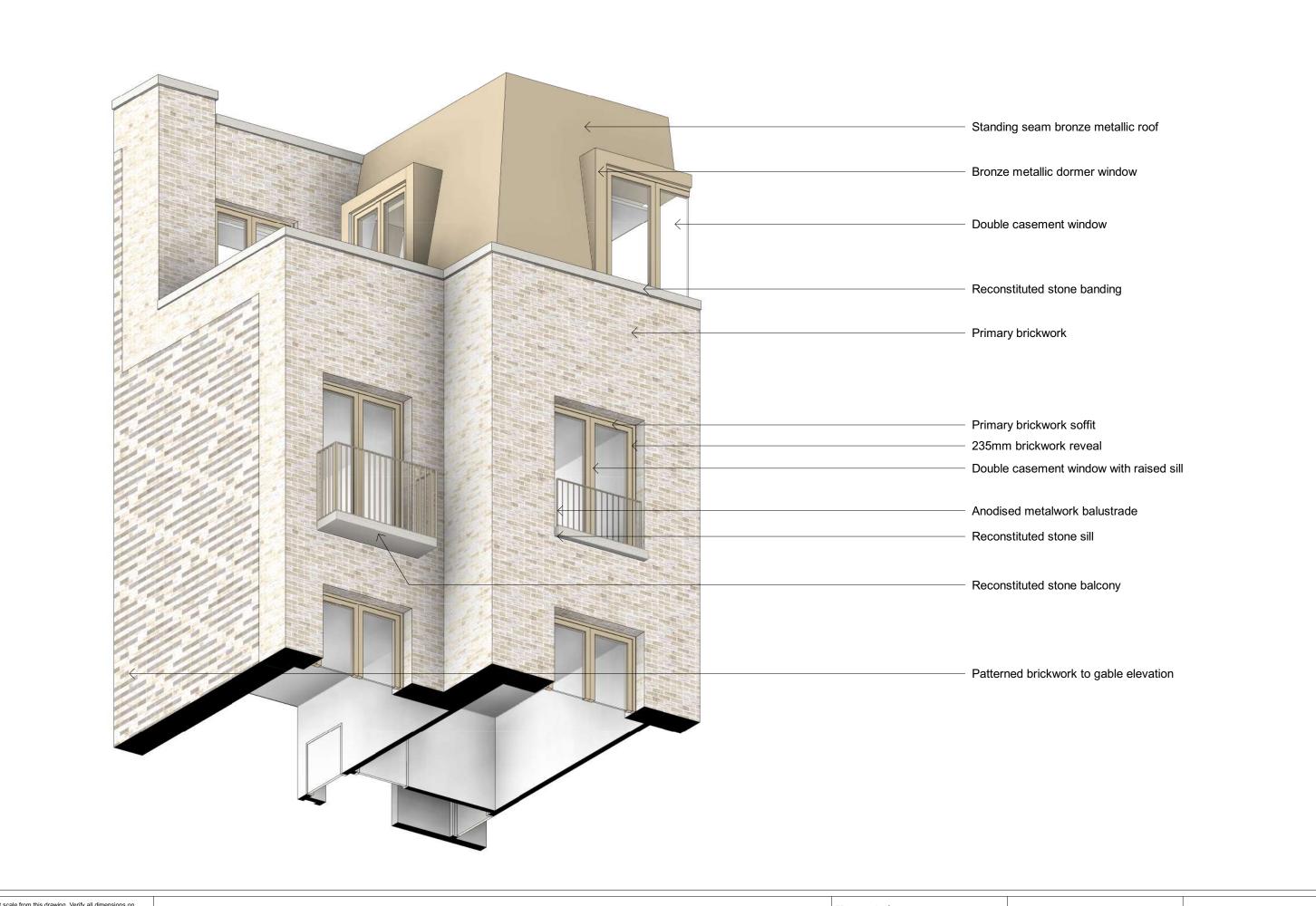
© Maccreanor Lavington Ltd.

t +44 (0)20 7336 7353 e uk@ml-architects.com

St John's Wood Park

Title: Bay Study 01 - East Elevation Top Floor Maisonettes

MLUK-673-A-P-XX-3800-R02



Do not scale from this drawing. Verify all dimensions on site. Drawing should be read in conjunction with information from all other design consultants and contractors. All drawings in digital format are for reference only, paper copies are available on request.

FOR PLANNING

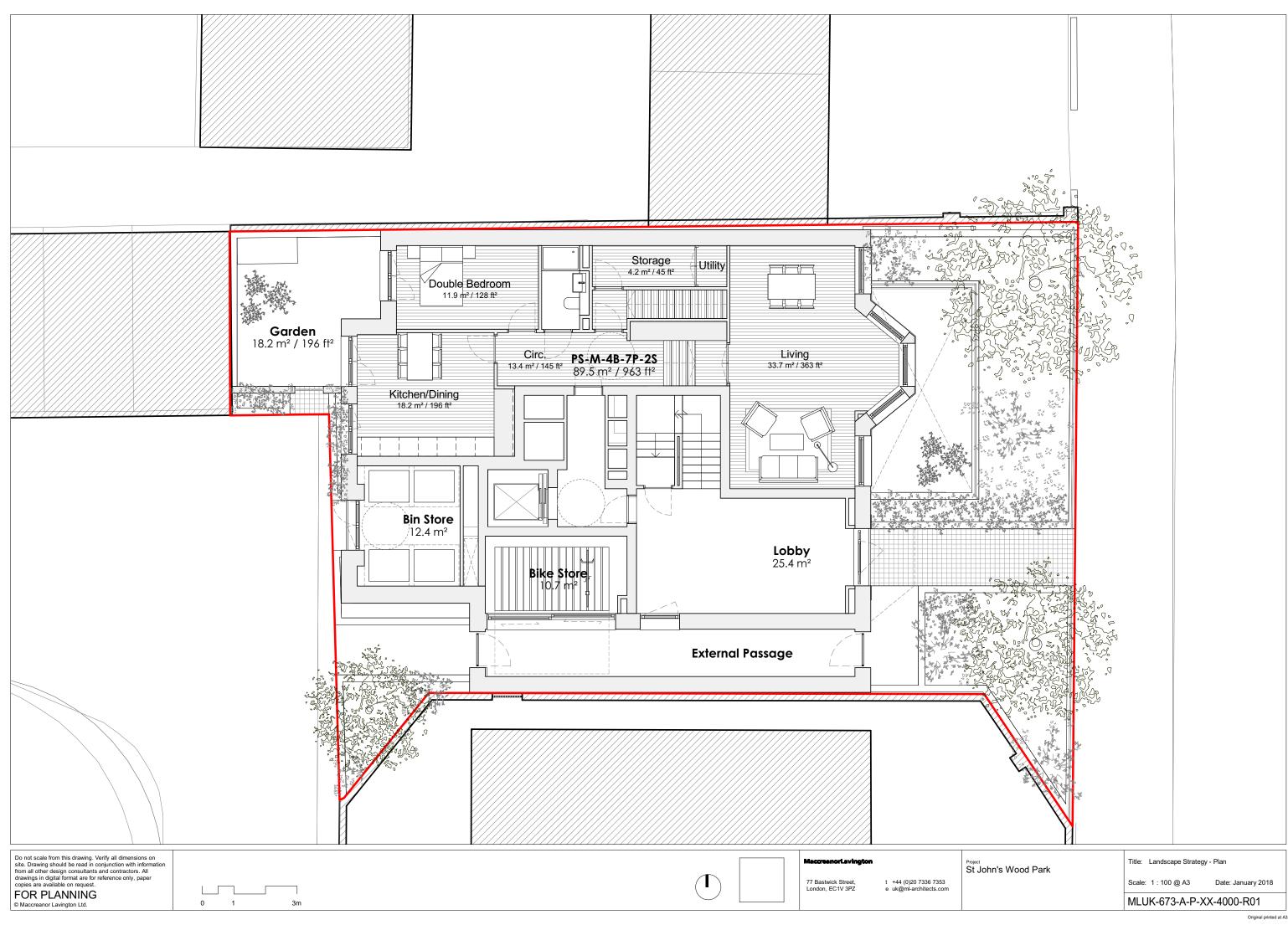
© Maccreanor Lavington Ltd.

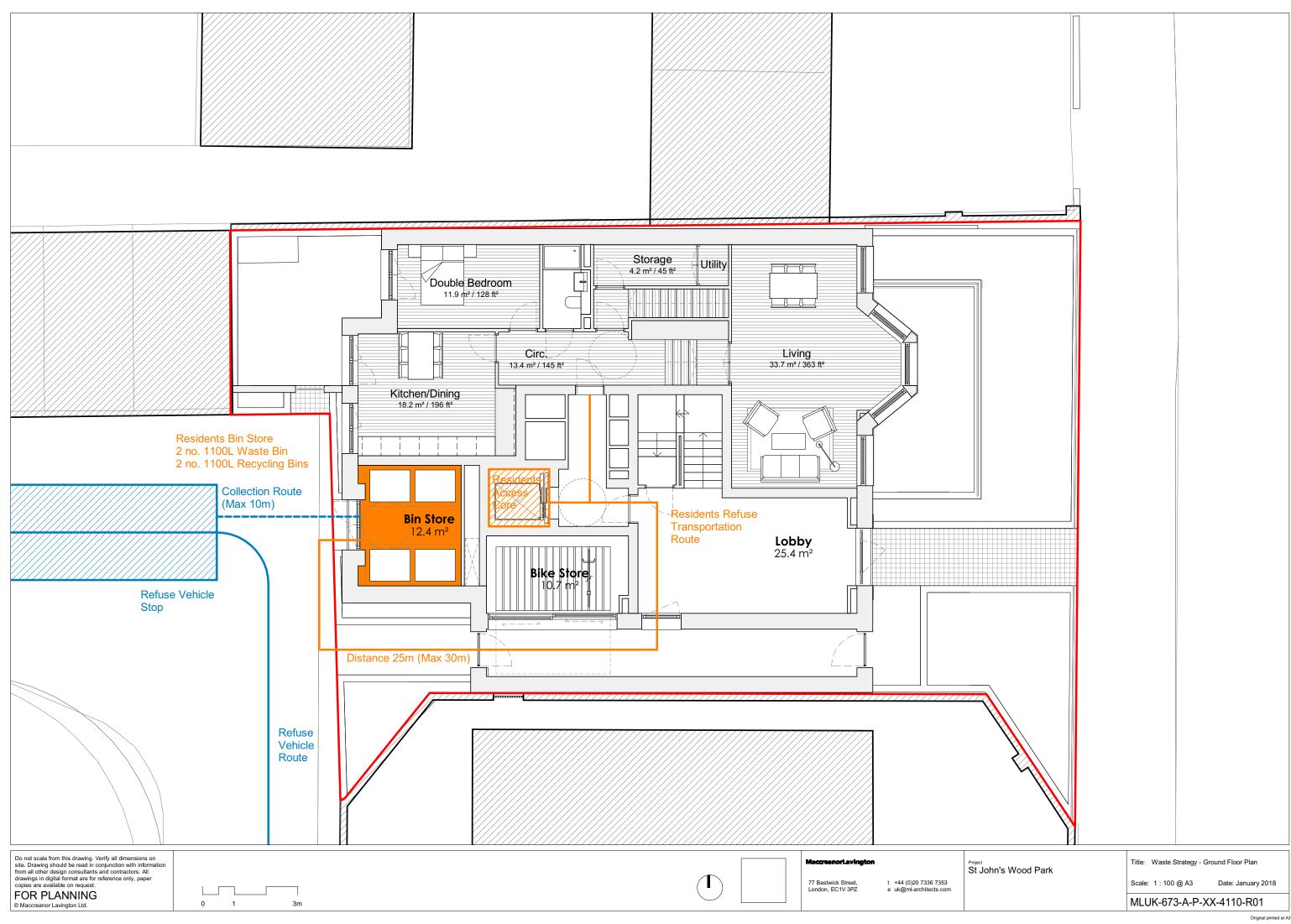
t +44 (0)20 7336 7353 e uk@ml-architects.com

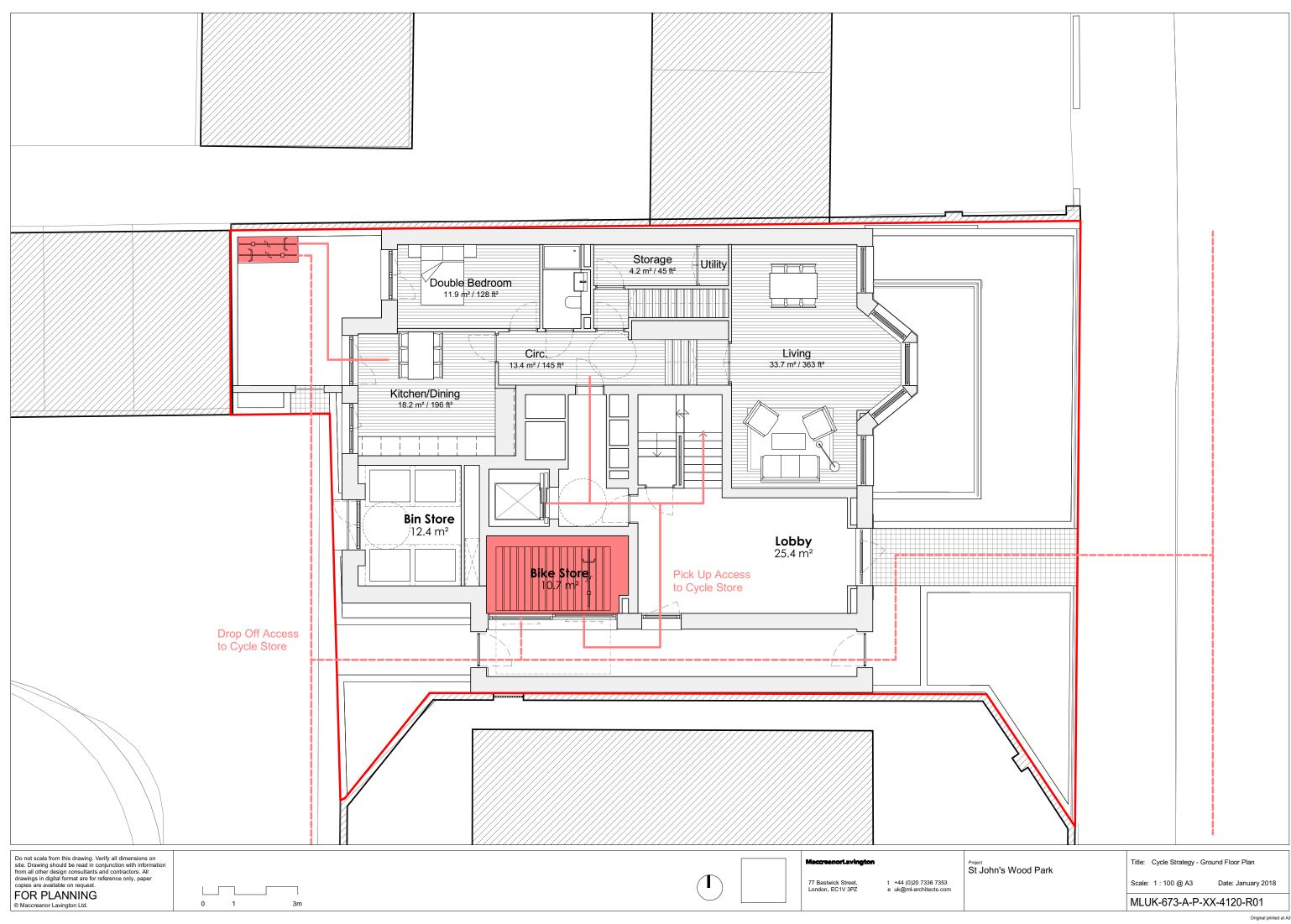
St John's Wood Park

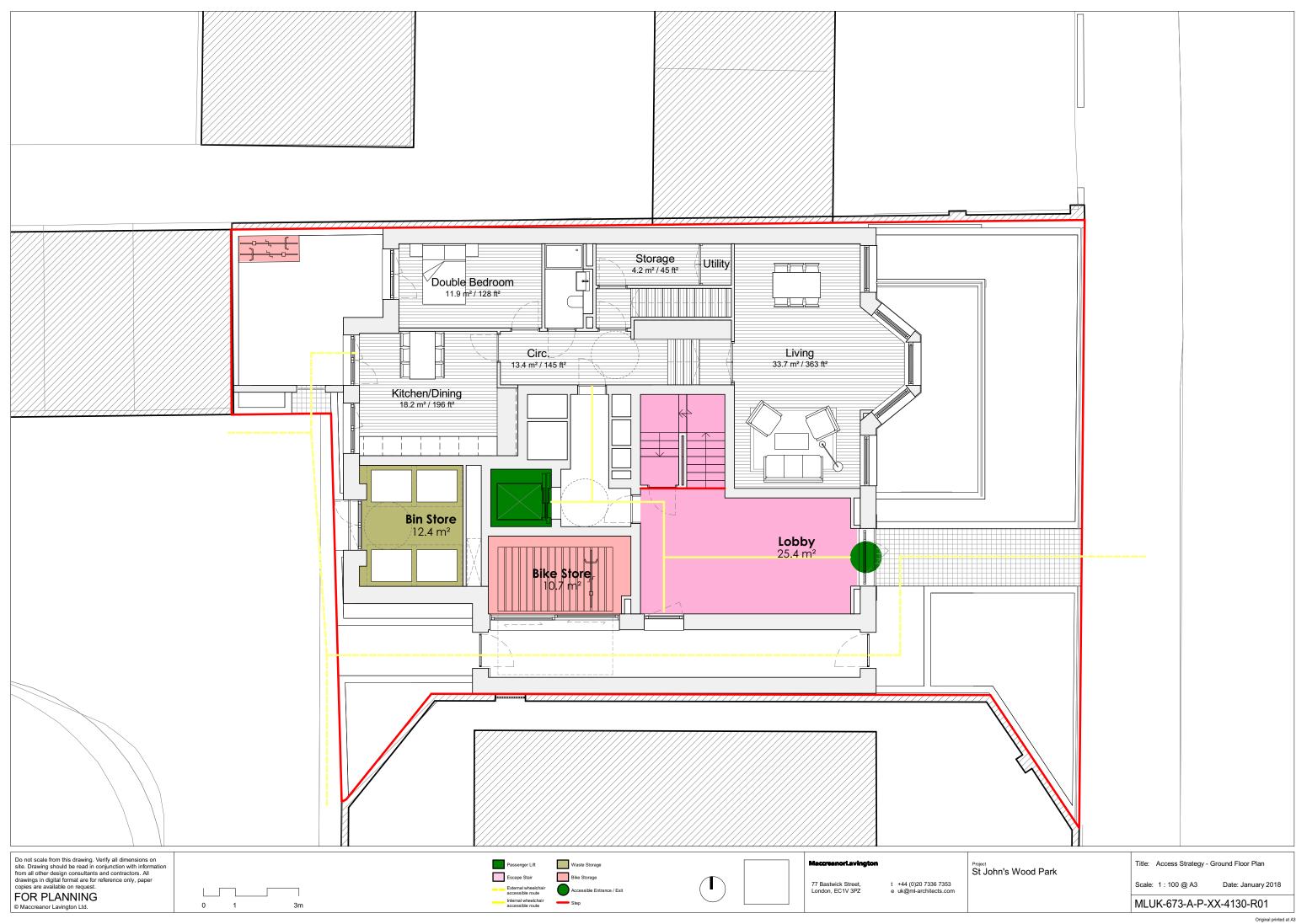
Title: Bay Study 04 - West Elevation Top Floor Maisonettes

MLUK-673-A-P-XX-3803-R02



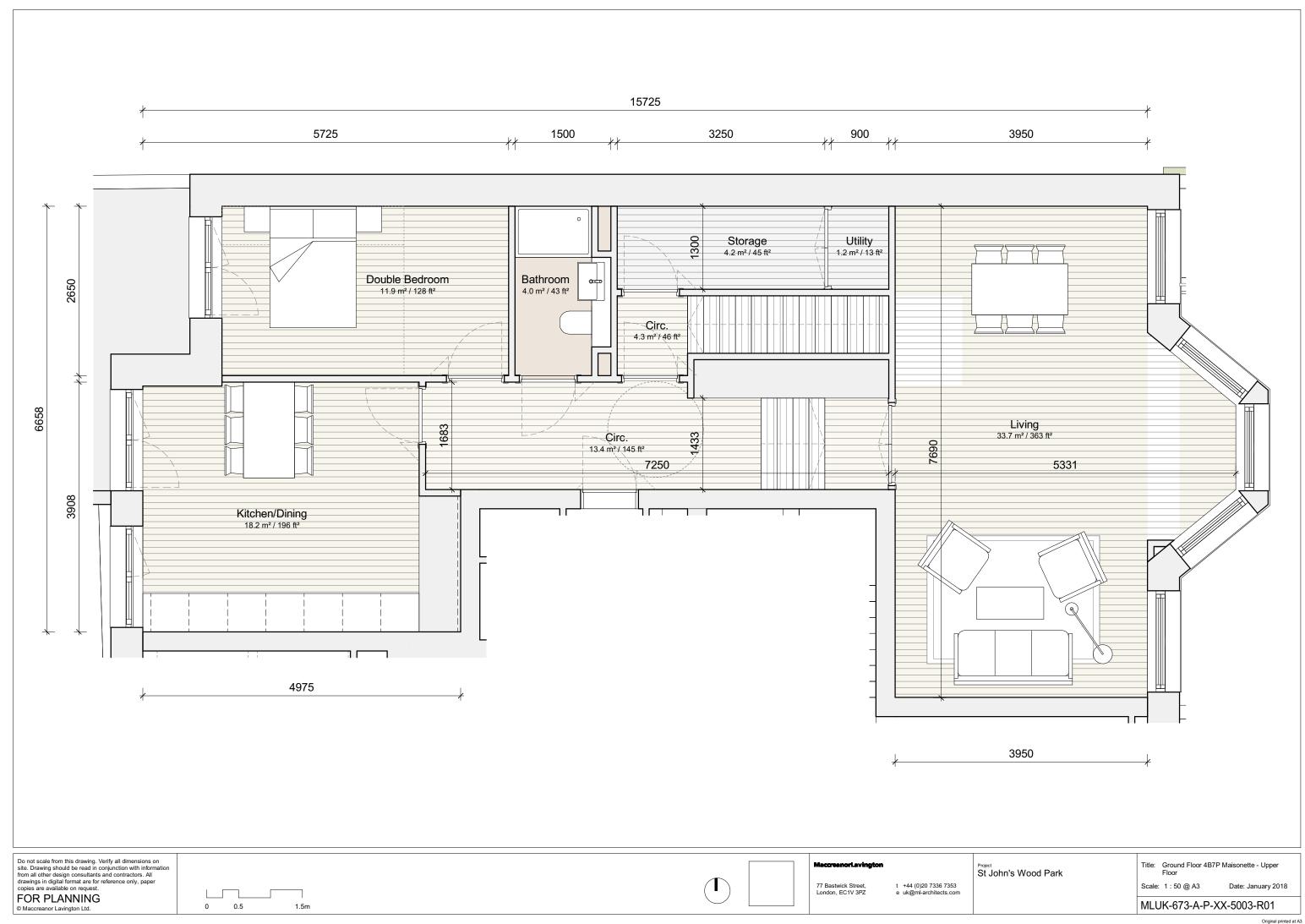


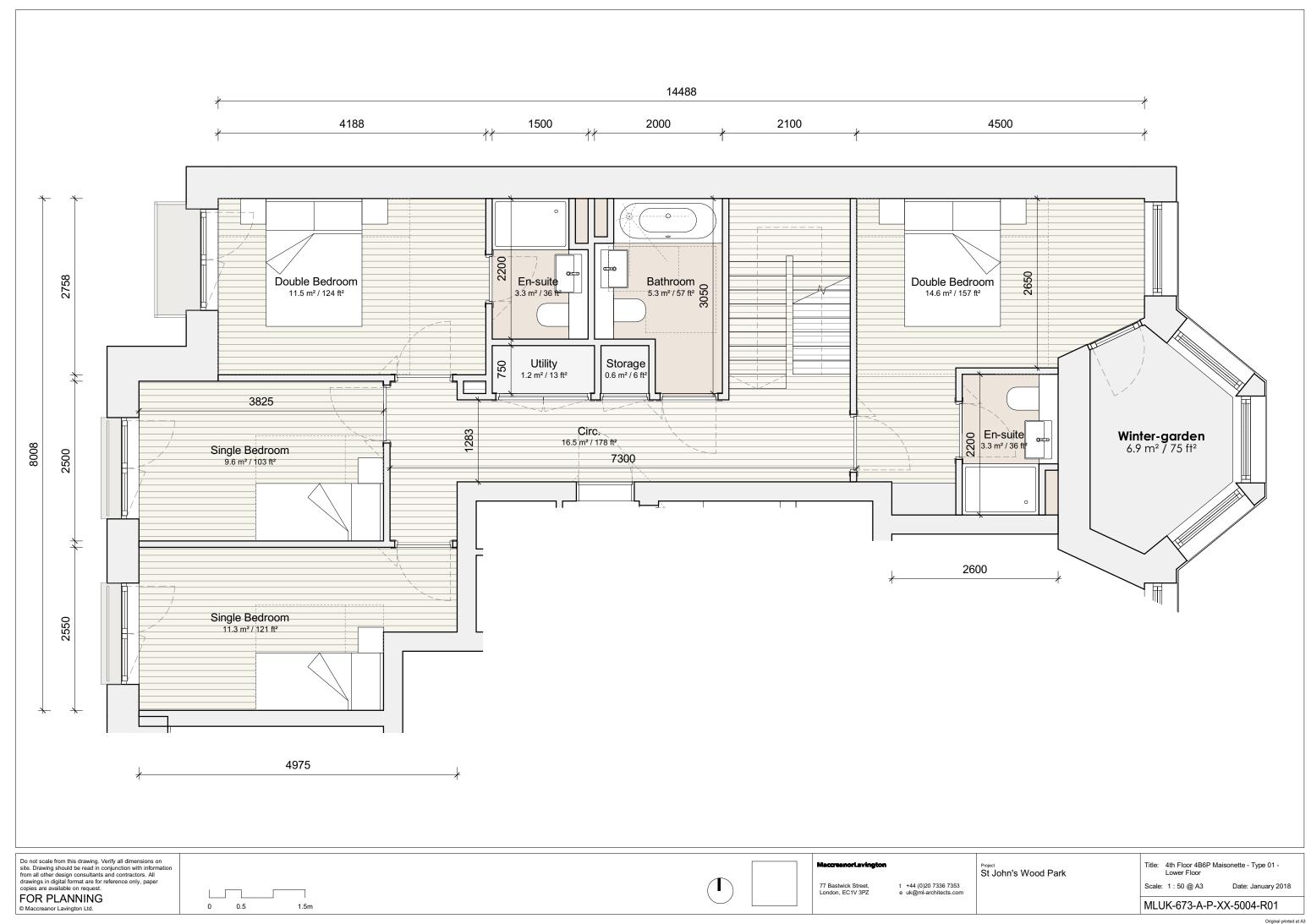


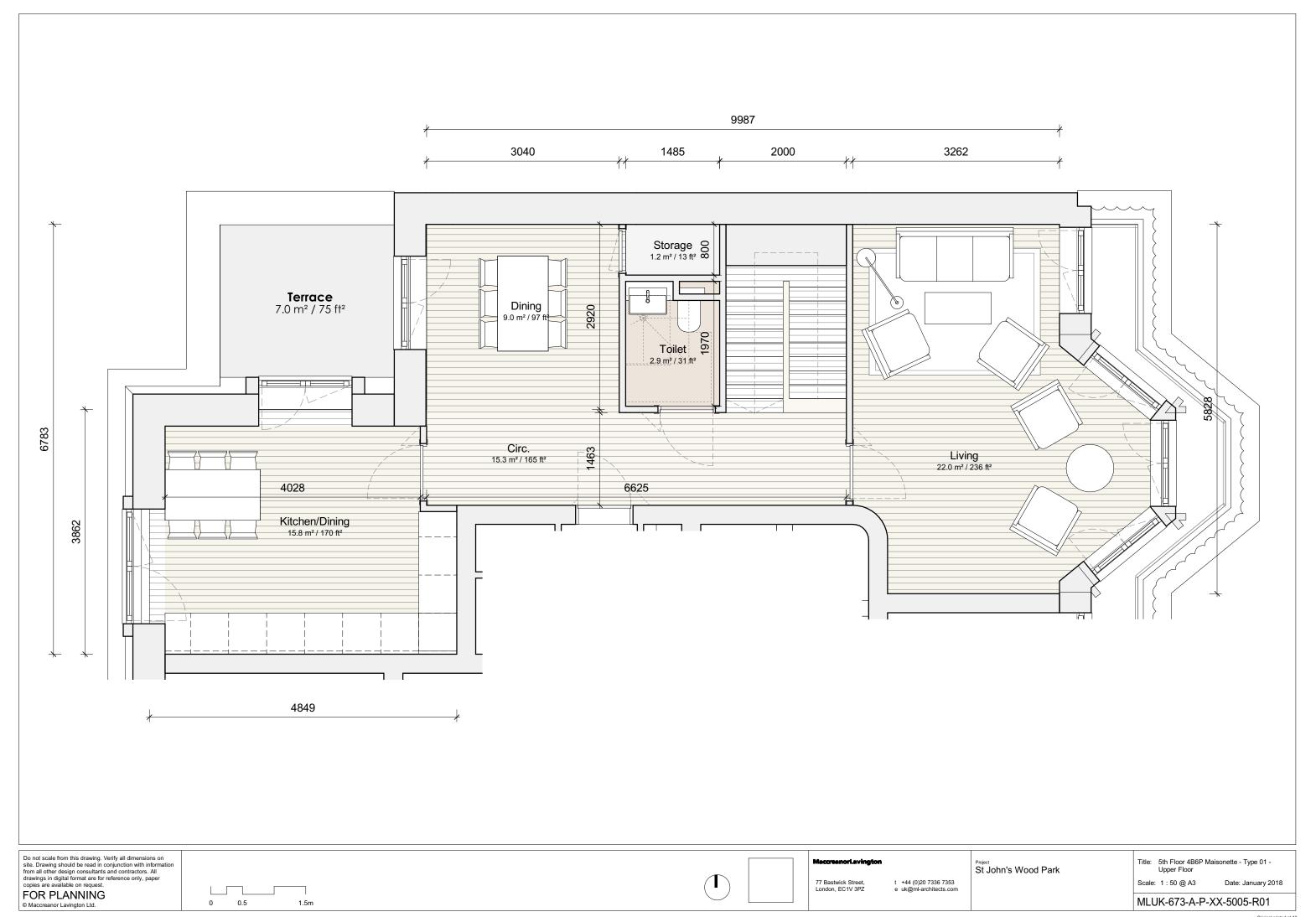


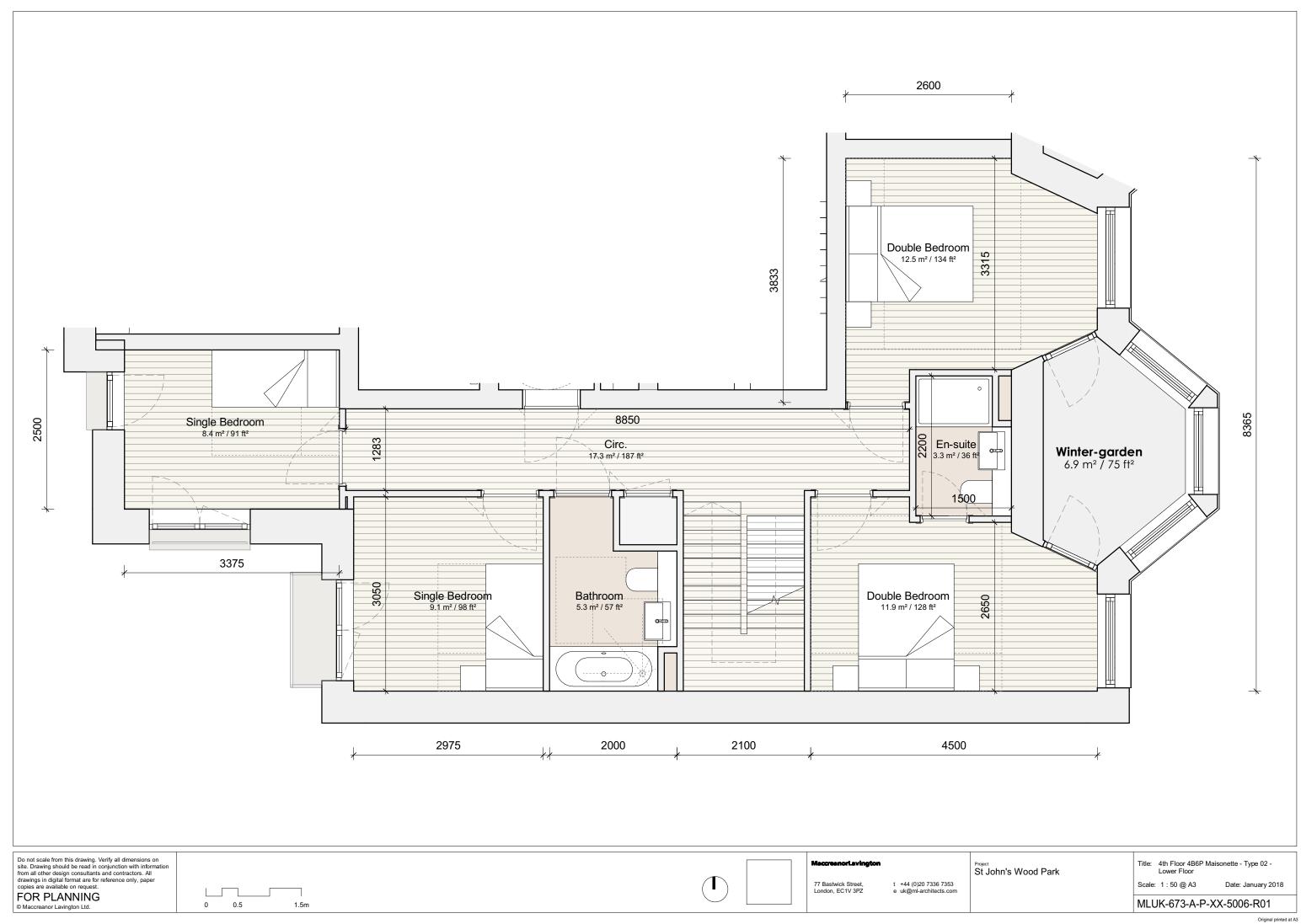
0 0.5

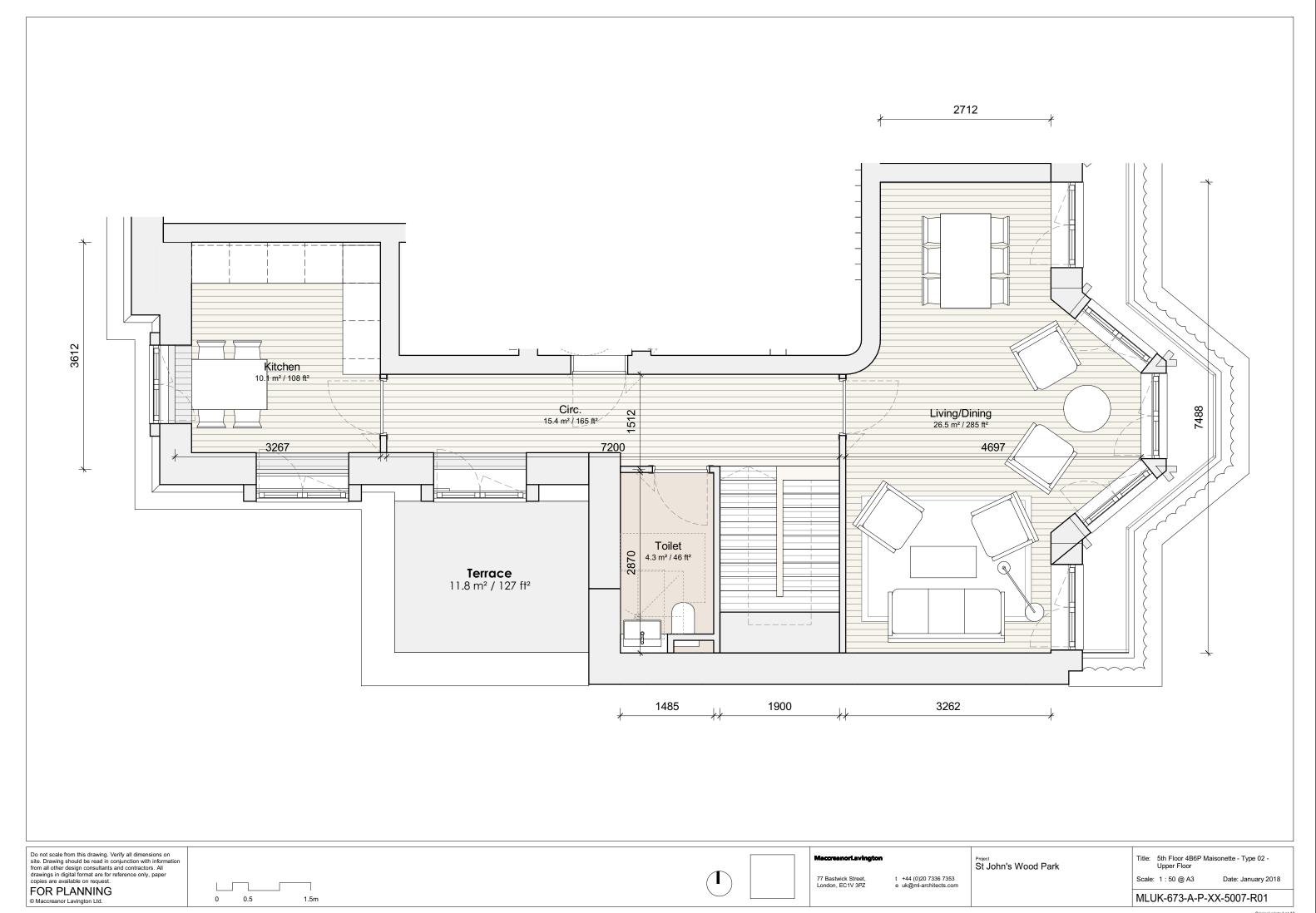
MLUK-673-A-P-XX-5000-R01











jinai printed at A3

