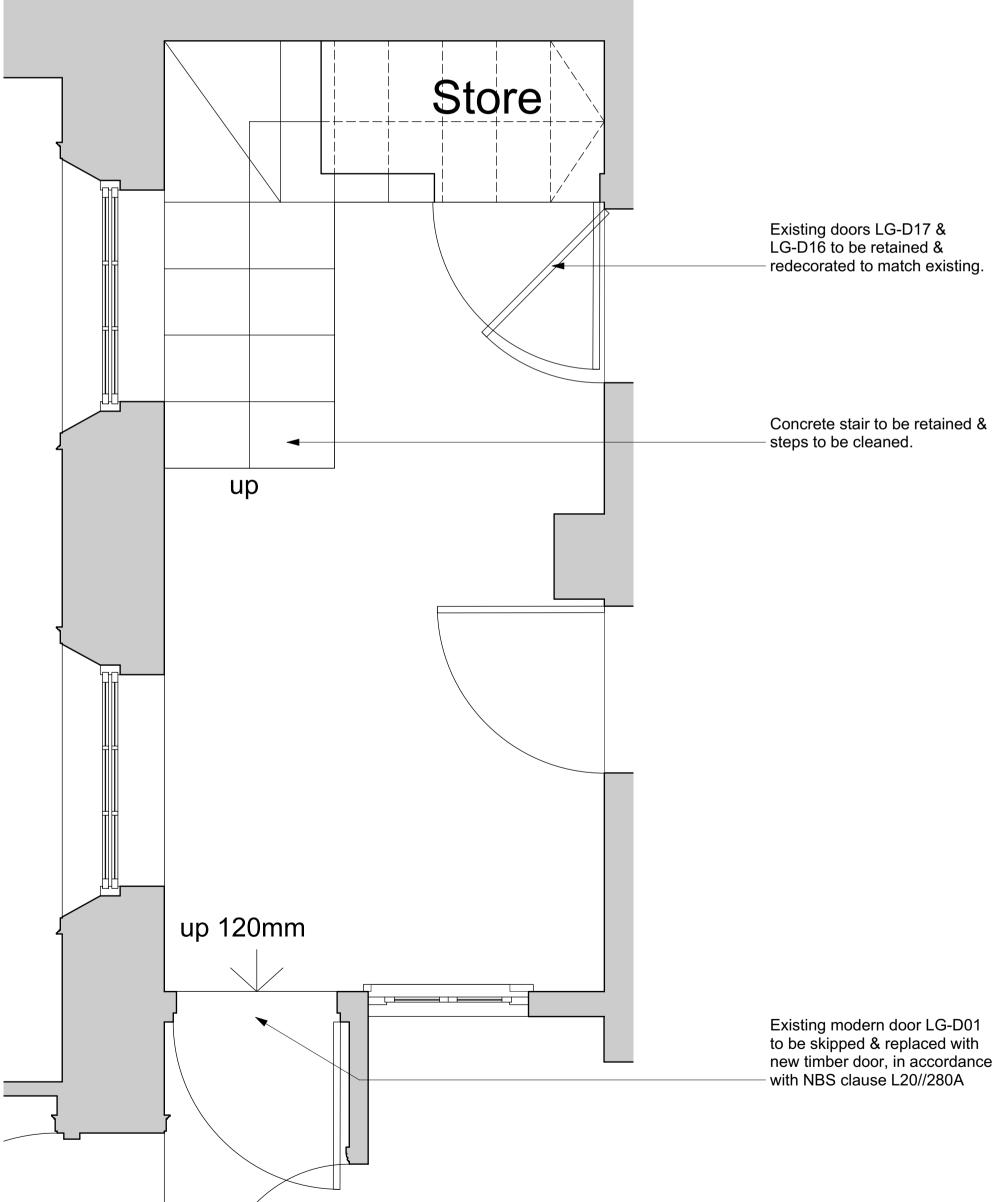
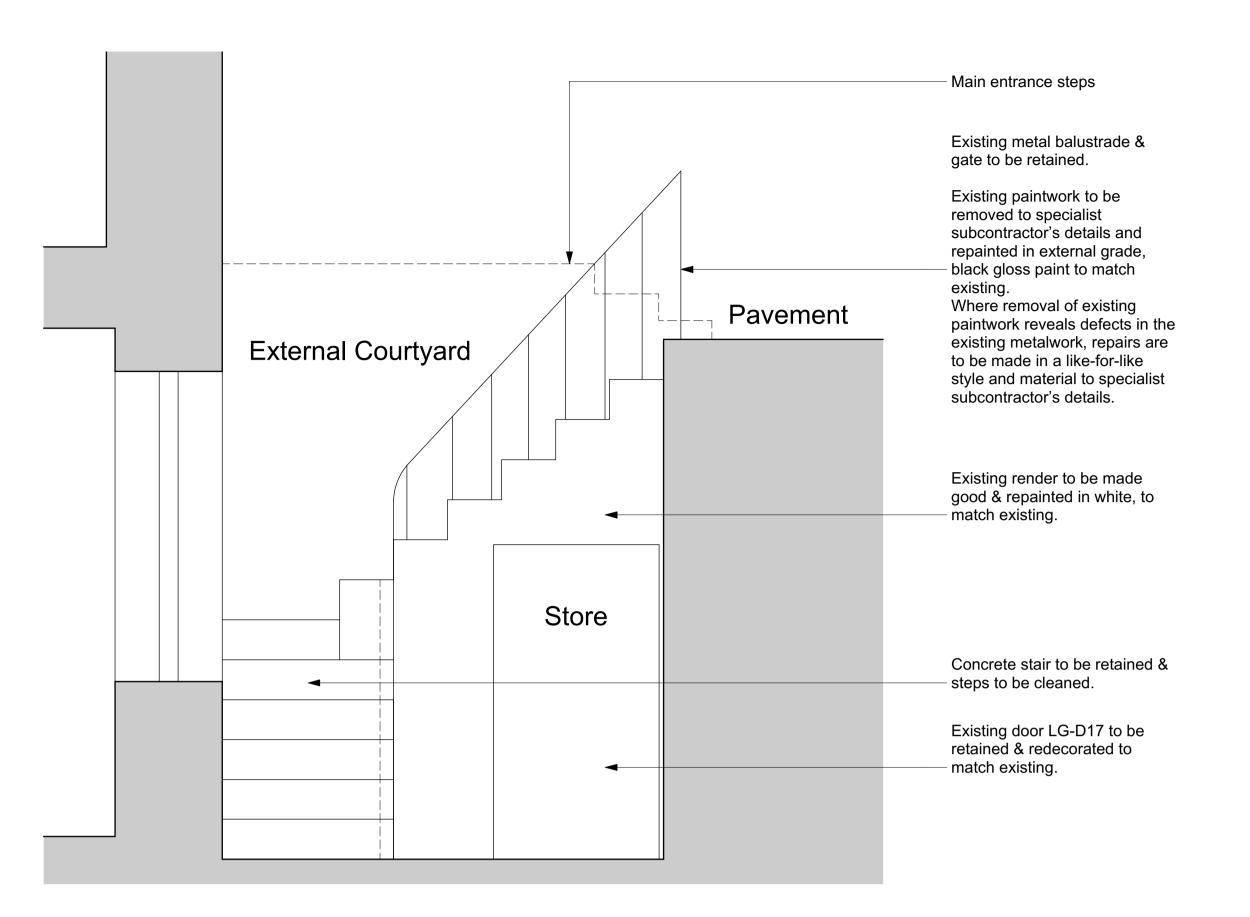



## Existing Lightwell Stair Plan - Ground Floor Scale: 1:20



Existing Lightwell Stair Plan - Lower Ground Floor Scale: 1:20

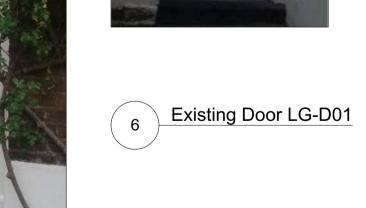


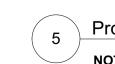
Existing Lightwell Stair Elevation Scale: 1:20



Existing Lightwell Stair







Proposed Door LG-D01

For door details refer to NBS clause L20/280A as noted in the title block.

DO NOT SCALE: Use figured dimensions only. All dimesnions are to be checked on site. Any queries or discrepancies must be reported immediately to the

This drawing is to be read in conjunction with drawings and specifications prepared by the architects and any other information prepared by others for the

All illustrated material is subject to copyright unless otherwise agreed in writing. This document must be read for the express purpose and project for which it has

been created and delivered and must be read with relevent specification clauses.

### NOTES:

- NBS CLAUSE L20/280A:
   Manufacturer: Hampton Windows. - Web: www.hamptonwindows.co.uk/.
- Email: sophie@hamptonwindows.co.uk.
   Product reference: Luxury Timber Entrance Door
   Frame depth: 105 mm.
- Projection sill: 50 mm.
- Door thickness: 57 mm.Material: Accoya.
- Colour/ Finish: Black.
- Glazing:Thickness: Not required. - Glazing bar: N/A.
- Threshold: Extruded aluminium.
- · Panel: Timber with steel reinforcement.

- Ironmongery:
  Hinge type: Butt hinge.
  Locking mechanism: Multipoint lock.
  Colour/ Finish: Polished brass

# FOR PLANNING

	-	•••	
Rev	Date	Drawn	Description
1	08.01.19	LM	Issued for Information
2	10.01.19	LM	Issued for Information
3	16.01.19	LM	Issued for Planning

ARCHITECTURE info@stanesbyarchitecture.co.uk www.Stanesbyarchitecture.co.uk

t: 0208 004 5910

1 Taviton Street

Front Lightwell

1:20 @ A1 1:40 @ A3

1803-C-2-710