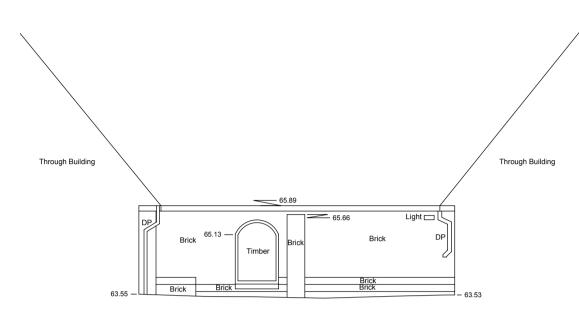
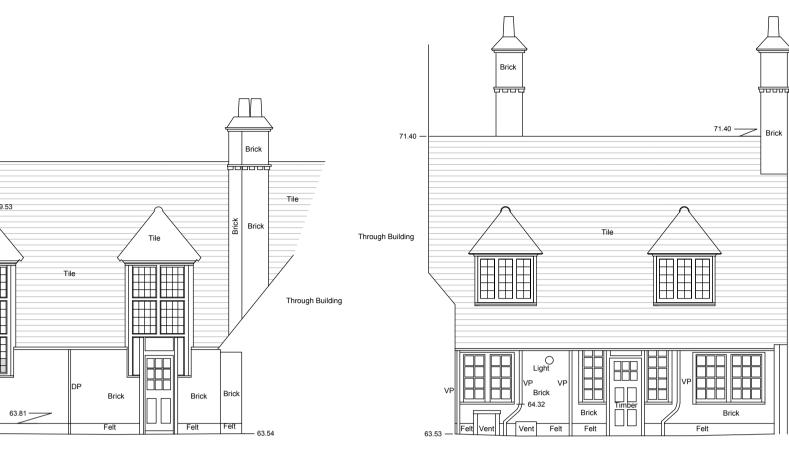
	70 72 —
	70.73
Through Building $ \begin{array}{c} \hline & & & \\ \hline \hline \hline & & & \\ \hline \hline \hline & & & \\ \hline \hline$	65.03 - Brick 63.8 Felt
ELEVATION COURTYARD ELEVATION 1	ELEVATION COURT
Paper size: Revision Revision Checked Approved Rev Dale By Description Checked Approved P1 08.01.17 ABF DRAFT Preliminary Issue LP RH I Image: Comparison of the compari	

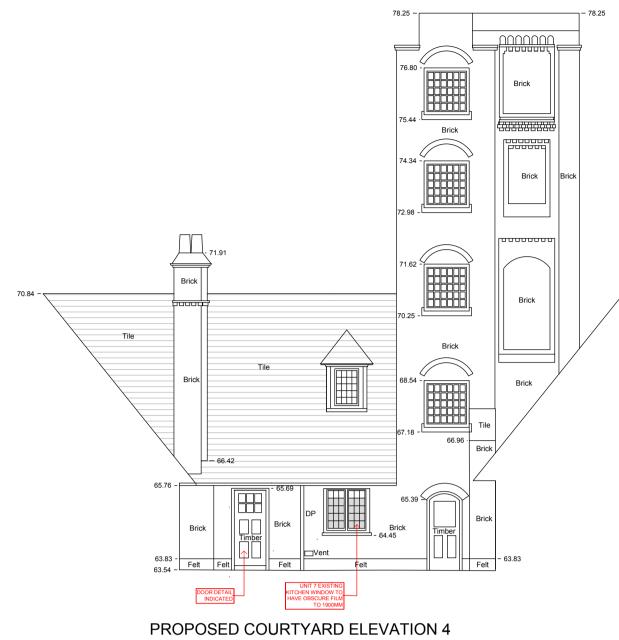




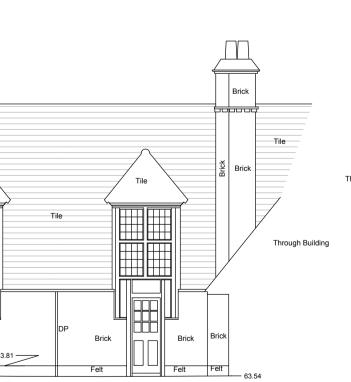


70.73

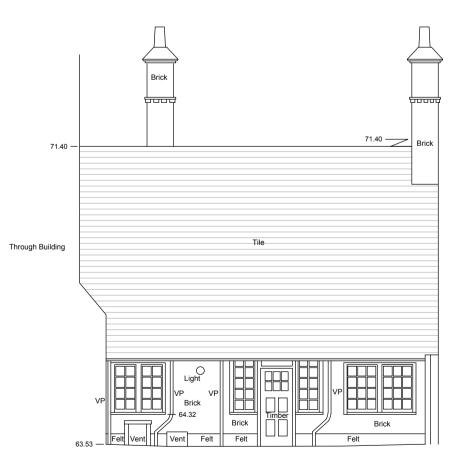




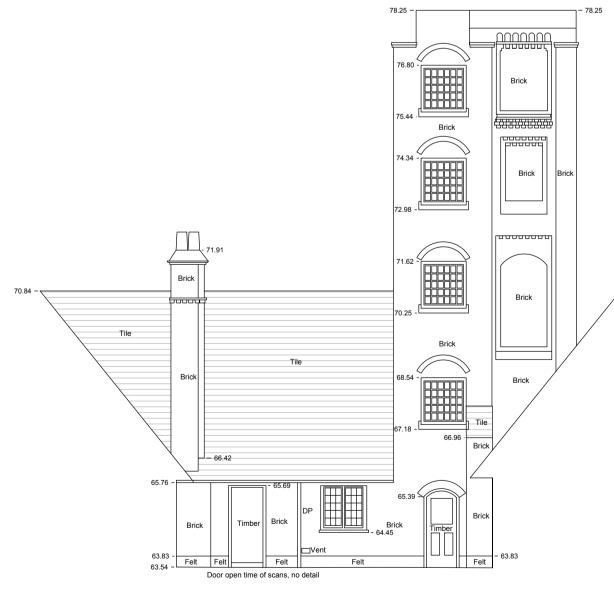
PROPOSED COURTYARD ELEVATION 3



RTYARD ELEVATION 2



ELEVATION COURTYARD ELEVATION 3



ELEVATION COURTYARD ELEVATION 4

North		Architect / Originator: Unit G1B2, Stamford Works, 3 Gillett Street, London N16 8JH Tate Harmer Tel: +44 (0)207 241 7481 Email: studio@tateharmer.com		Do not scale. All dimensions to be checked on site. This drawing is copyright.	
	(\mathbf{I})	^{Client:} Platinum Land	8 Queripel House, 1 Duke of York Sqaure, Kings Road, London, SW3 4LY		
		Project: Belsize Park Fires		Date of Origin: 28.11.17	Drawn By: ABF
		Drawing Title: Proposed and Ex	visting Courtyard Elevations	Scale/s: 1:100	•
Client Sign Off		Drawing Number:		Drawing Status: Planning	