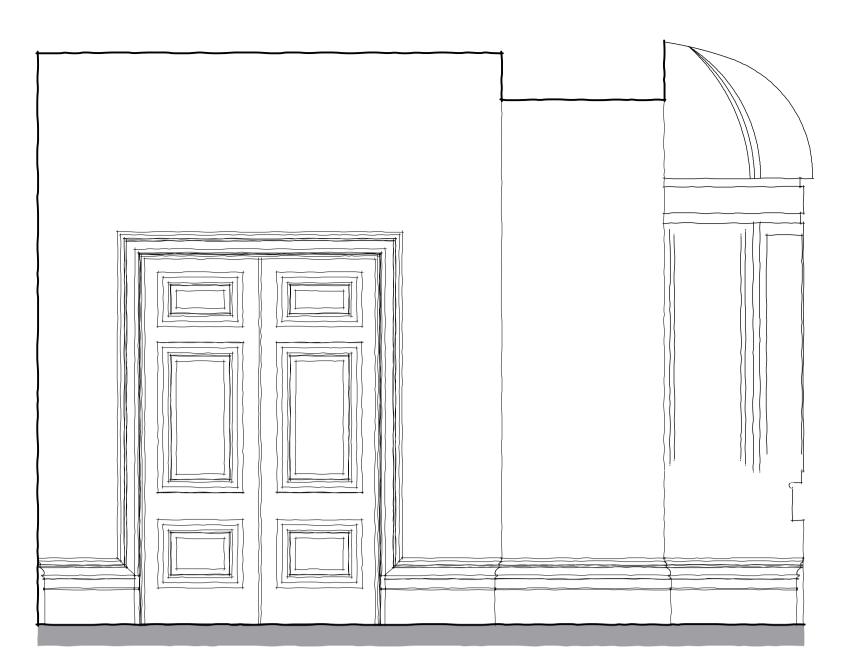
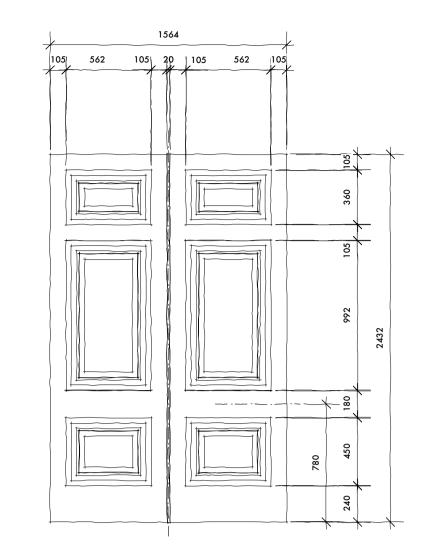


Entrance Hall Stair Elevation - Scale 1:25



Entrance Hall Reception Door (FD 02) Elevation - Scale 1:25



Entrance Hall / Reception Door (FD02) Elevation -Scale 1:25

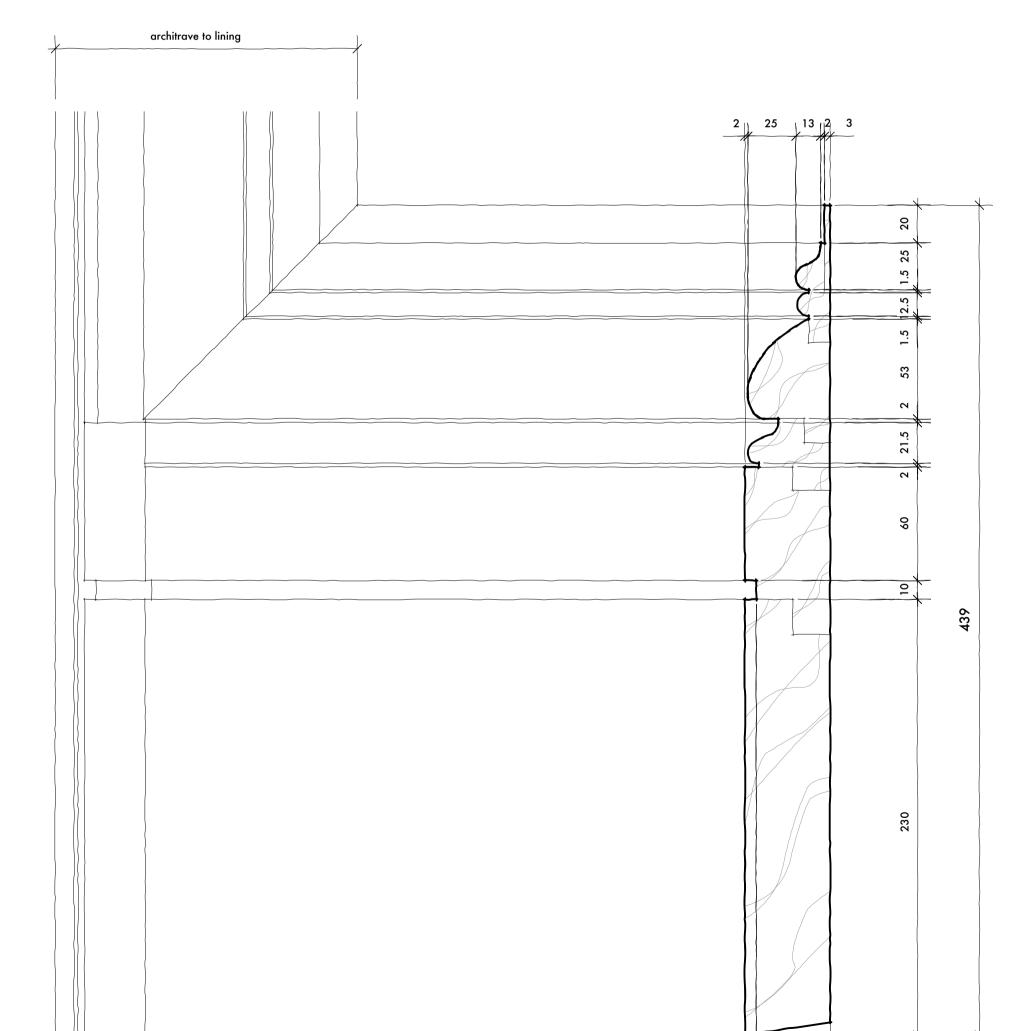
Good quality hardwood eg. Sapele with any alternatives being subject to designer approval before proceeding. All joinery shall be supplied to site as primed material with suitable primer to receive interior solvent based decoration system, as before. Colour shall be mixed by specialist supply company to match clients colour selection that shall be taken from the Paint and Paper Library or Farrow and Ball colour charts. Note a pre mixed 1 litre tin for sample board colour purposes shall be supplied and approved prior to ordering paint quantity to complete the decoration works.

Allow for proprietary intumescent fire and smoke seals by Sealmaster or similar appoved Any alternative arrangements shall be the subject of designer approval before proceeding.

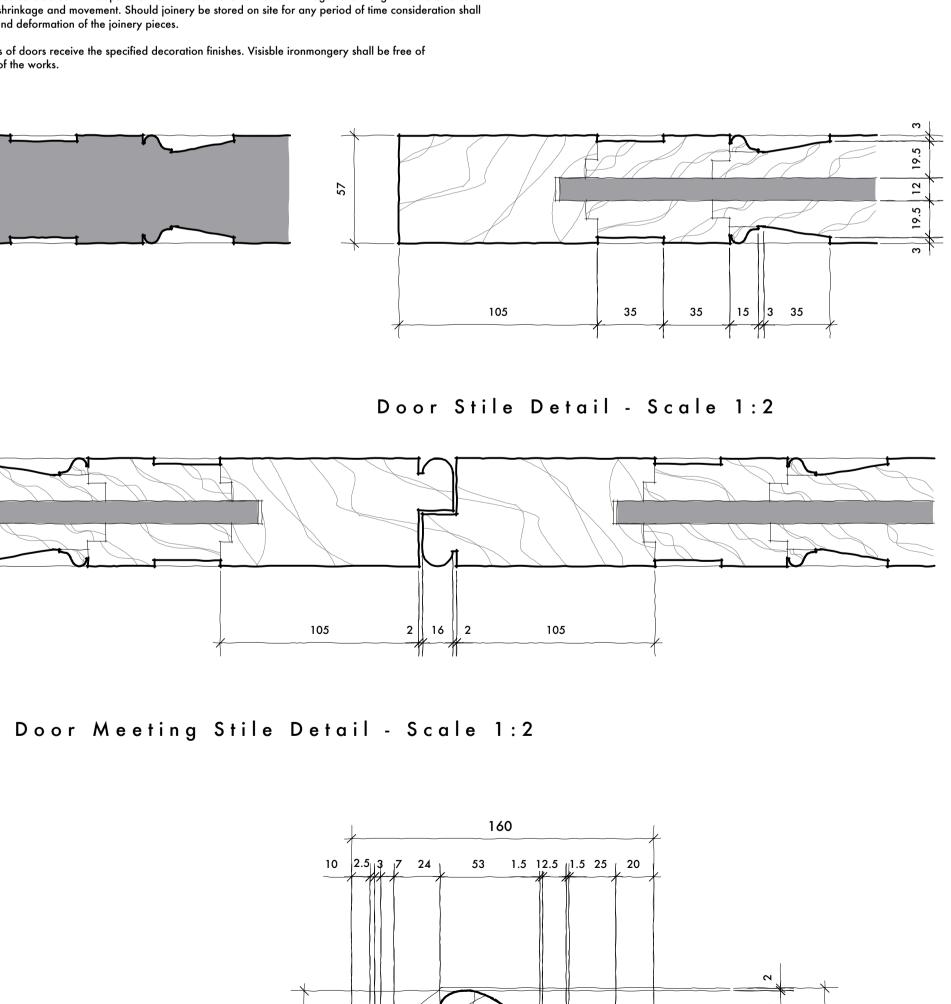
Refer to separate schedule in respect of ironmongery locking handles. It is recommended that door locking systems, as applicable be installed off site by the approved joinery company.

Specification and storage to be considered with steps taken to minimise movement and shrinkage. Grain alighnment shall also be considered in respect of shrinkage and movement. Should joinery be stored on site for any period of time consideration shall be given to avoid damage and deformation of the joinery pieces.

Ensure that tops and bottoms of doors receive the specified decoration finishes. Visisble ironmongery shall be free of paint finishes at completion of the works.



Door Jamb Detail Between Entrance Hall (FF1) and Drawing Room (FF2) - Scale 1:2



Opening and Door Architrave Detail - Scale 1:2

ALL DIMENSIONS AND LEVELS TO BE CHECKED ON SITE BY MAIN CONTRACTOR PRIOR TO COMMENCING EXCAVATION WORKS. ANY DISCREPENCY IS TO BE REPORTED BACK TO THE ARCHITECT FOR INSTRUCTION.

THIS DRAWING IS THE PROPERTY OF KERR PARKER ASSOCIATES LTD AND MAY NOT BE REPRODUCED OR DISCLOSED TO A THIRD PARTY IN ANY FORM WITHOUT WRITTEN PERMISSION.



Reference photograph from June 2018 - 9 Cambridge Gate - Common Areas reference skirting and architrave



Reference photograph from 1994 - 9 Cambridge Gate reference skirting, architrave and door panelling

PRELIMINARY ISSUE

KERR PARKER ASSOCIATES THE GRANARY, COPPID HALL, NORTH STIFFORD, ESSEX RM16 5UE TEL: 01375-377731 FLAT 2-3 - 10 CAMBRIDGE GATE, LONDON. NW1 4JX ENTRANCE HALL and DRAWING ROOM DOOR ARCHITRAVE and ROOM SKIRTING DETAILS 1:25 & 1:2 @ A1

Contractors must verify all dimensions and information on site prior to commencement of work. Do not scale from drawing. Copyright ©

K1712.16

Skirting Section and Elevation with Architrave Junction - Scale 1:2

45